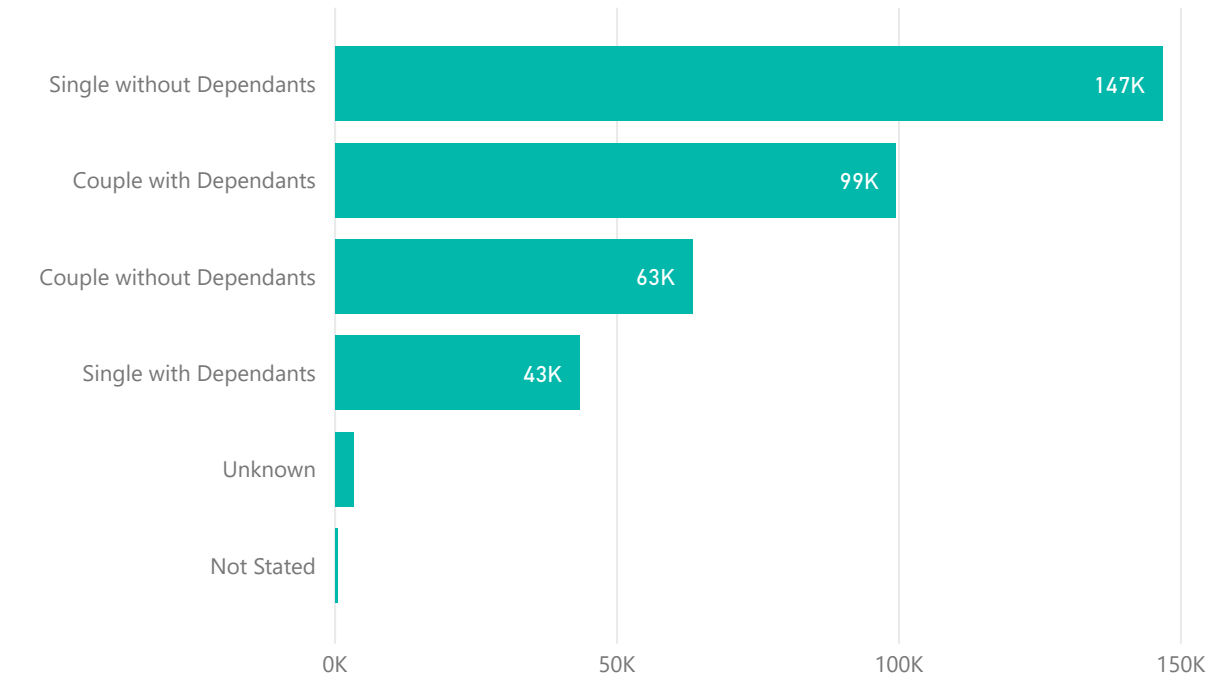
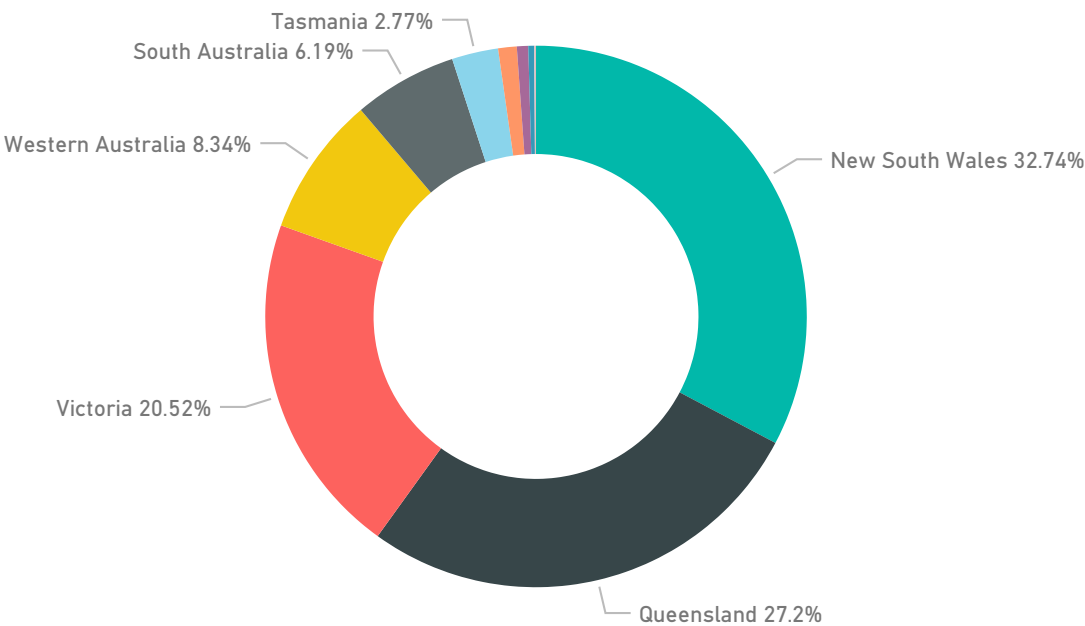


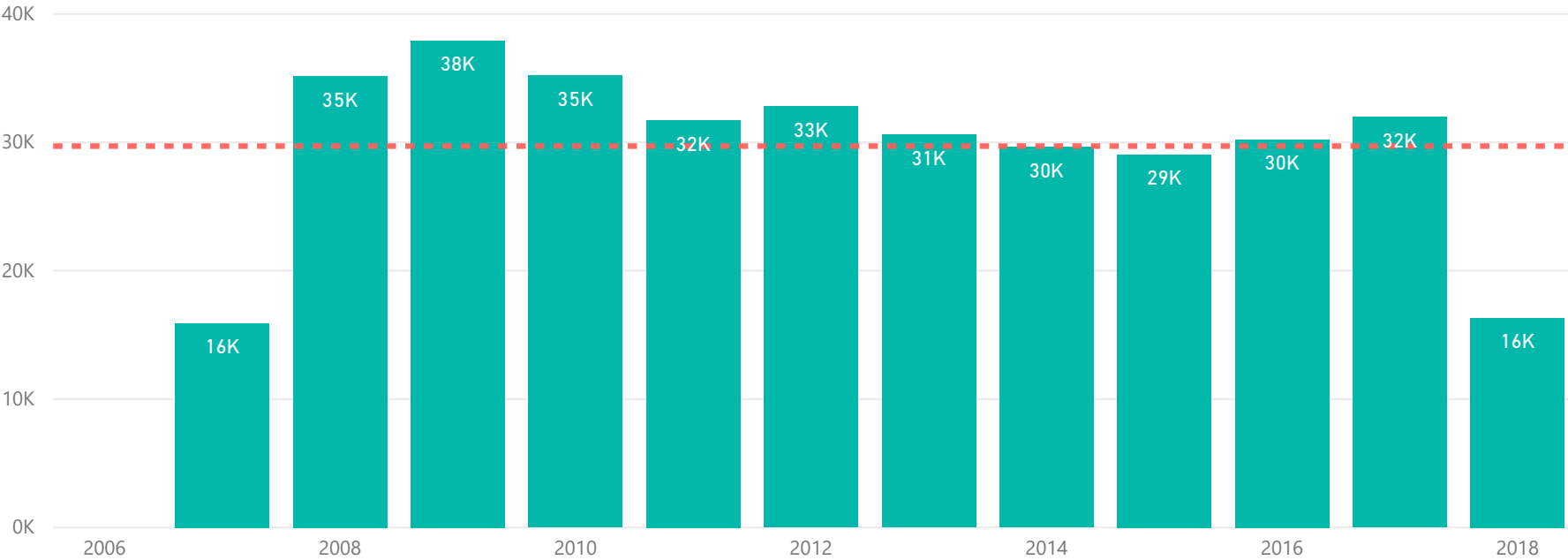
Count of Family Situation by Family Situation



Count of State of Debtor by State of Debtor



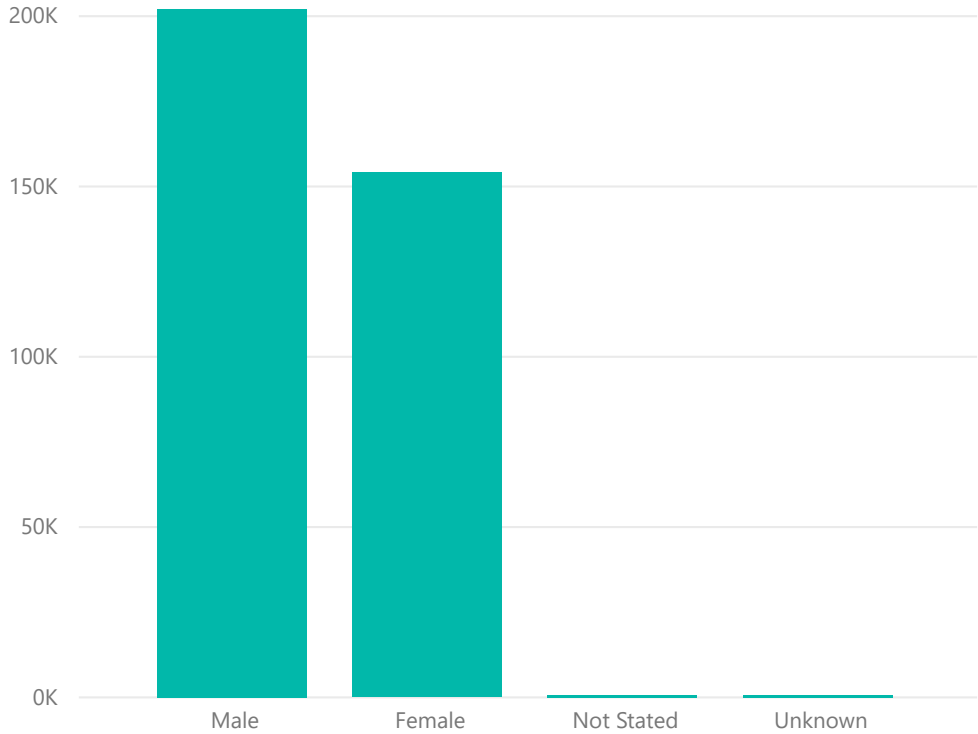
Count of Calendar Year of Insolvency by Calendar Year of Insolvency



Primary Income Source	Count of Primary Income Source
Unknown	191606
Gross Wages and Salary	81803
Government benefits/Pensions	63959
Self Employment	12119
Business earnings	2835
Other	2775
Superannuation	910
Income from Investments	304
Deceased Estate or Trusts	106
Lump Sum termination payments	62
Income from reverse mortgage	21
Total	356500

Main Cause of Insolvency	Count of Main Cause of Insolvency
Unemployment or loss of income	99140
Excessive use of credit facilities including losses on repossessions, high interest payments and pressure selling	89909
Ill health or absence of health insurance	25838
Economic conditions affecting industry, including competition, credit restrictions, fall in prices or increases in cost	23167
Domestic discord or relationship breakdowns	22496
Other causes or causes unknown	18048
Other business reason or reason unknown	17160
Domestic discord or relationship breakdown	13351
Adverse legal action	7885
Gambling, speculation & extravagance in living	7611
Liabilities due to guarantees	4684
Excessive drawings including failure to provide for taxation	4081
Lack of business ability including underquoting or failure to assess potential of business	3558
Unknown	3344
Personal reasons, including ill health of self or dependents, domestic discord & other personal reasons	3317
Lack of sufficient initial working capital	3099
Excessive interest payments on loan monies and capital losses on repayments	2865
Failure to keep proper books of account and costing records	1689
Inability to collect debts due to disputes, faulty work or bad debts	1495
Not Stated	1457
Seasonal conditions including floods and drought	1030
Other causes or unknown	698
Gambling or speculation	578
Total	356500

Count of Sex of Debtor by Sex of Debtor



Debtor Occupation Name (ANZSCO)	Count of Debtor Occupation Name (ANZSCO)
AFSA	38610
Sales Assistants and Salespersons	17801
Other Clerical and Administrative Workers	17545
Other Labourers	17412
Road and Rail Drivers	17251
	15886
Hospitality, Retail and Service Managers	13933
Carers and Aides	13337
Construction Trades Workers	12833
Specialist Managers	12402
Business, Human Resource and Marketing Professionals	10006
Cleaners and Laundry Workers	9822
Automotive and Engineering Trades Workers	8998
Other Technicians and Trades Workers	8781
Sales Representatives and Agents	8657
Food Trades Workers	8277
Factory Process Workers	8045
Hospitality Workers	7562
Machine and Stationary Plant Operators	7324
Health Professionals	7056
Construction and Mining Labourers	6352
Numerical Clerks	5978
Protective Service Workers	5695
Inquiry Clerks and Receptionists	5390
Health and Welfare Support Workers	5306
Chief Executives, General Managers and Legislators	4896
General Clerical Workers	4834
Storepersons	4796
Engineering, ICT and Science Technicians	4151
Mobile Plant Operators	4147
Education Professionals	4108
Sports and Personal Service Workers	4070
Design, Engineering, Science and Transport Professionals	3924
Sales Support Workers	3819
Office Managers and Program Administrators	3699
Total	356500

Unsecured Debts	Count of Unsecured Debts
\$0-\$49999	244724
\$50000-\$99999	48088
\$100000-\$149999	19878
\$150000-\$199999	10619
More Than \$1000000	7037
\$200000-\$249999	6295
\$250000-\$299999	4219
\$300000-\$349999	3127
\$350000-\$399999	2348
\$400000-\$449999	1853
\$450000-\$499999	1482
\$500000-\$549999	1289
\$550000-\$599999	1045
\$600000-\$649999	902
\$650000-\$699999	771
\$750000-\$799999	614
\$700000-\$749999	564
\$800000-\$849999	480
\$850000-\$899999	426
\$900000-\$949999	400
\$950000-\$999999	339
Total	356500

Value of Assets	Count of Value of Assets
\$0-\$49999	312948
\$100000-\$149999	4375
\$150000-\$199999	2766
\$200000-\$249999	2239
\$250000-\$299999	2657
\$300000-\$349999	2874
\$350000-\$399999	2611
\$400000-\$449999	2343
\$450000-\$499999	1883
\$50000-\$99999	10684
\$500000-\$549999	1524
\$550000-\$599999	1176
\$600000-\$649999	1015
\$650000-\$699999	865
\$700000-\$749999	658
\$750000-\$799999	615
\$800000-\$849999	483
\$850000-\$899999	422
\$900000-\$949999	410
\$950000-\$999999	314
More Than \$1000000	3638
Total	356500

Debtor Income	Count of Debtor Income
\$0-\$49999	269763
\$100000-\$149999	5254
\$-100000-\$-50001	1
\$150000-\$199999	985
\$-50000-\$-1	3
\$50000-\$99999	79882
More Than \$200000	612
Total	356500