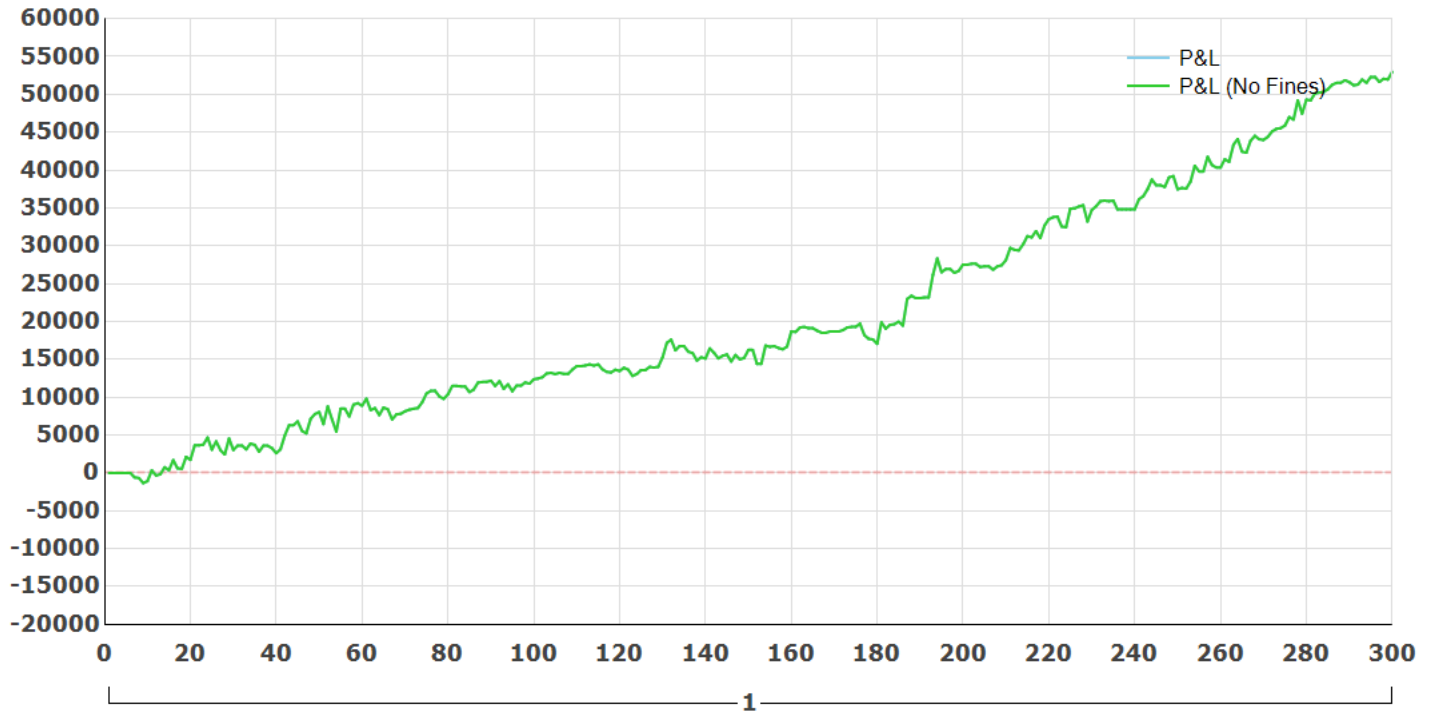


RIT Performance Report

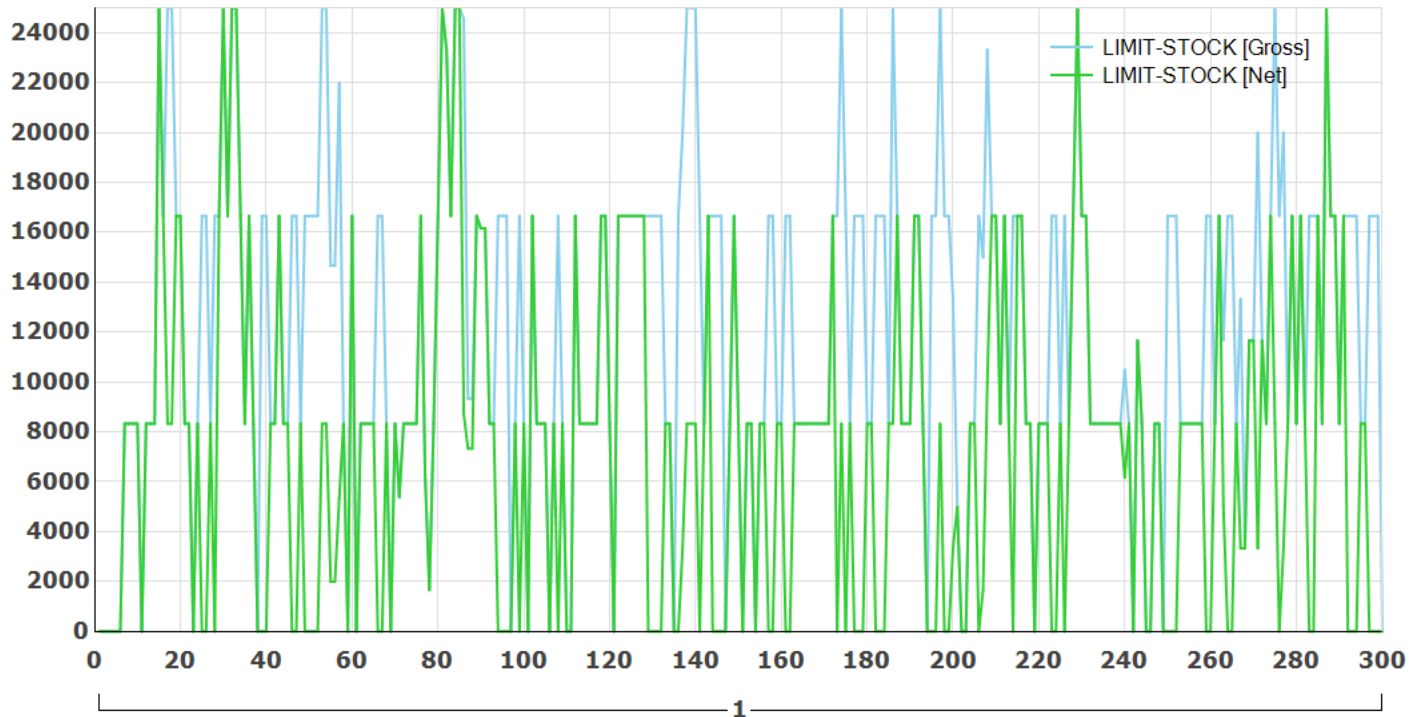
Trader: Algo Projects 101

Simulation: ALGO2e

Trader P&L Chart



Trading Limit Chart

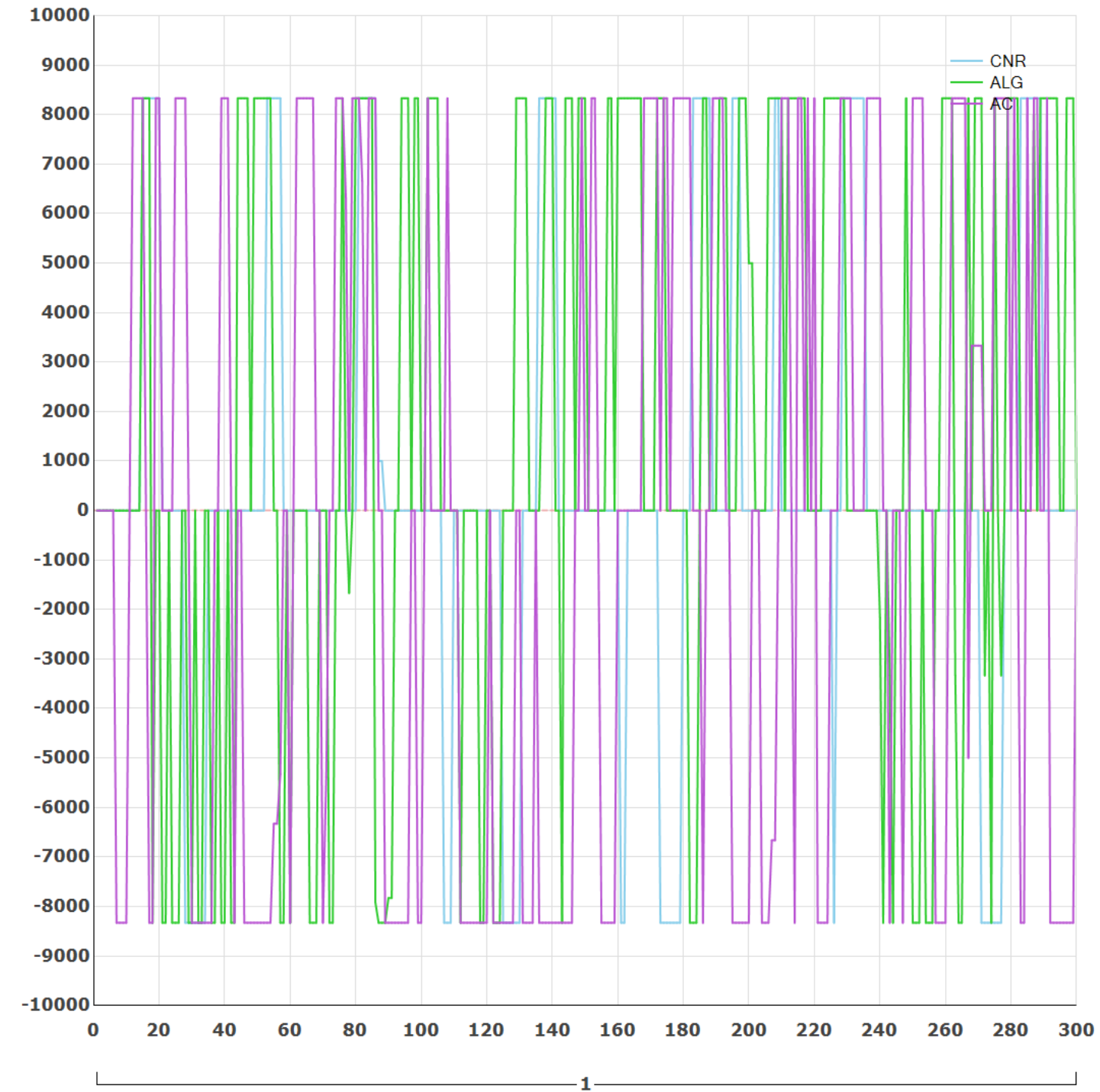


RIT Performance Report

Trader: Algo Projects 101
Simulation: ALGO2e



Position Chart

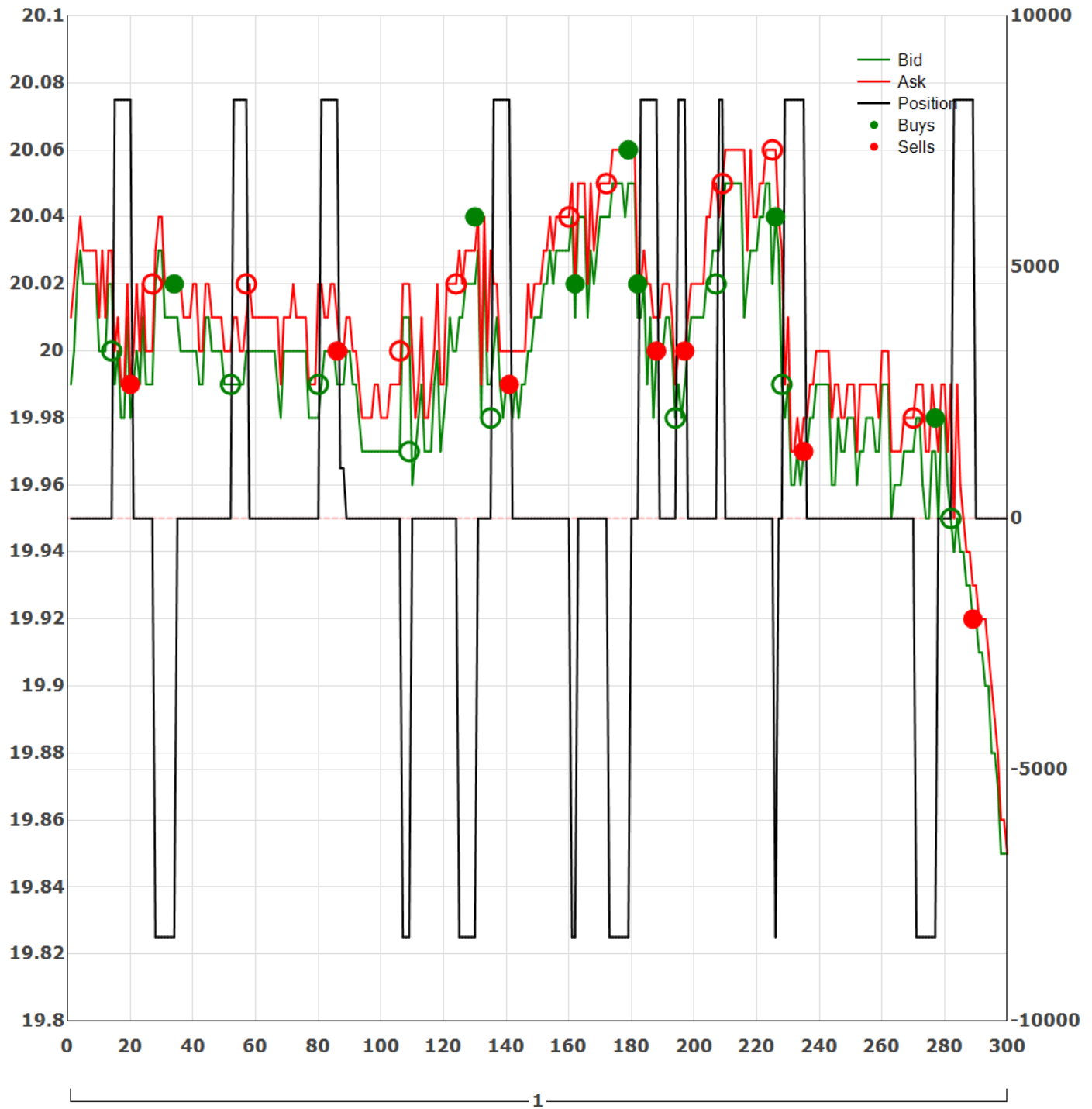


RIT Performance Report

Trader: Algo Projects 101

Simulation: ALGO2e

CNR Chart

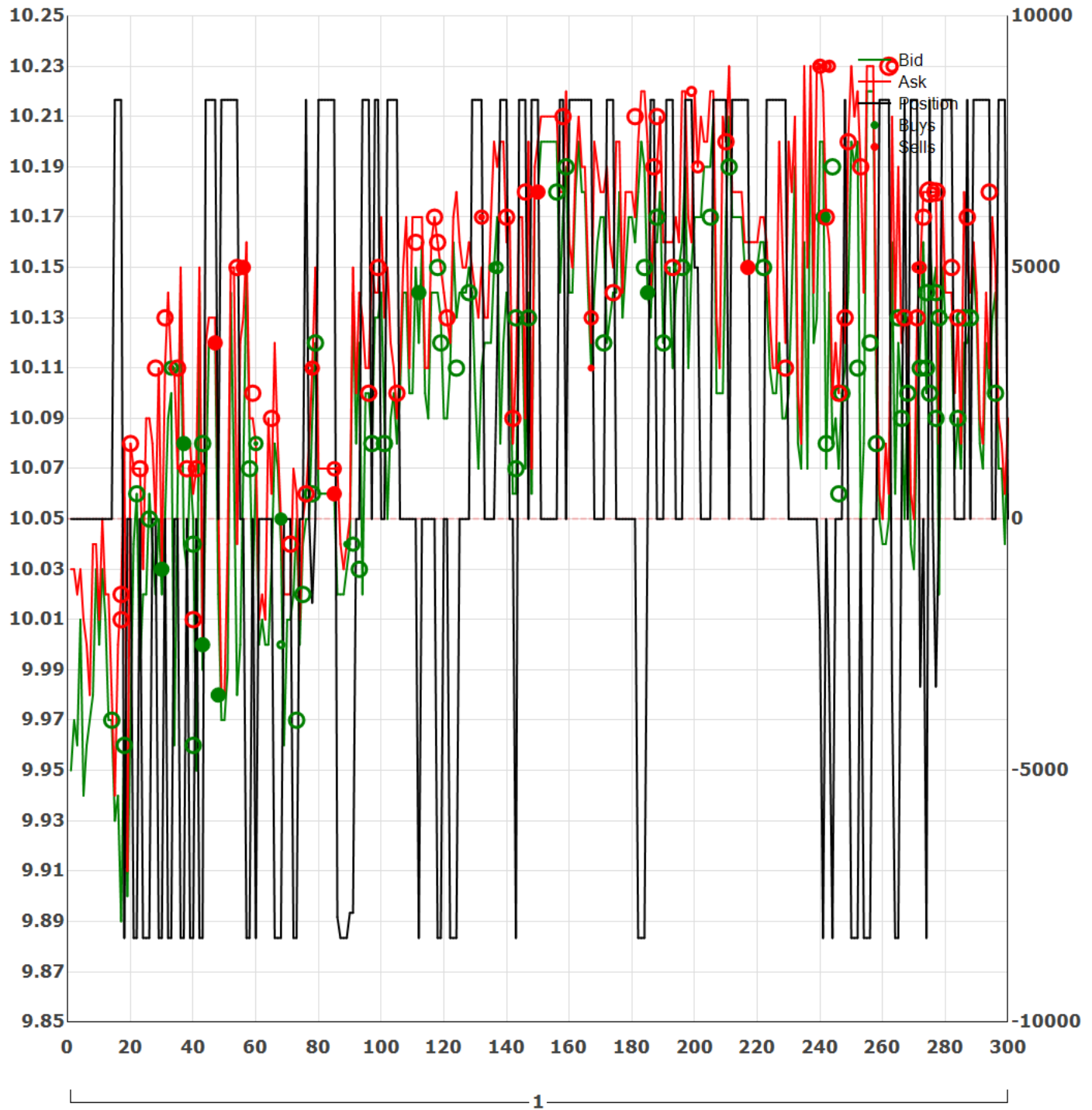


RIT Performance Report

Trader: Algo Projects 101

Simulation: ALGO2e

ALG Chart

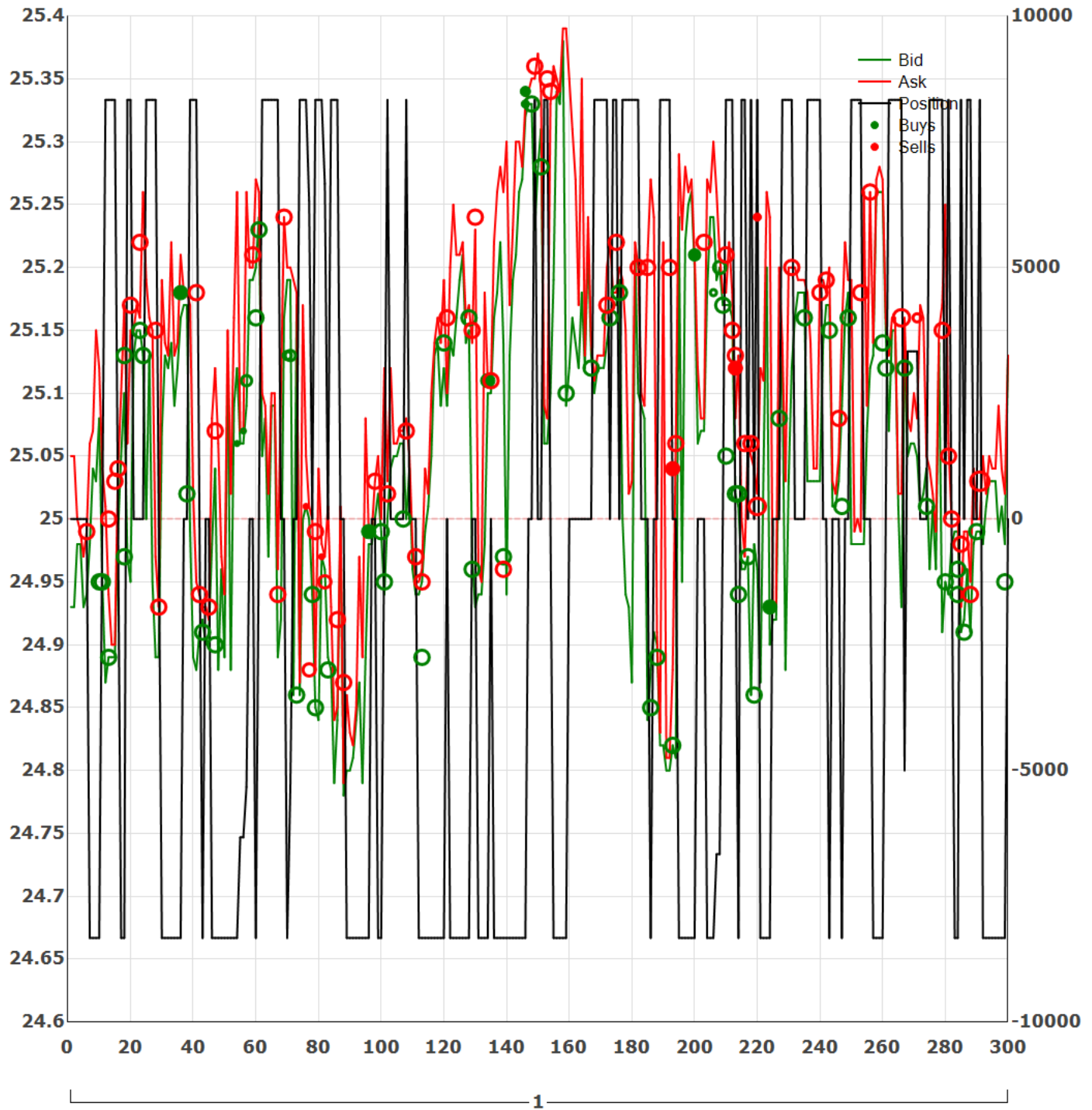


RIT Performance Report

Trader: Algo Projects 101

Simulation: ALGO2e

AC Chart



RIT Performance Report

Trader: Algo Projects 101

Simulation: ALGO2e



Security P&L Summary

Ticker	Realized P&L	Unrealized P&L	Commissions	Rebates	Total Volume	Buy Volume	Sell Volume	Buy VWAP	Sell VWAP
CNR	-354.52	0.00	2,665.60	1,811.28	266,560.00	133,280.00	133,280.00	20.0031	20.0069
ALG	23,696.74	0.00	1,611.86	2,501.06	1,082,900.00	541,450.00	541,450.00	10.0966	10.1387
AC	29,642.59	0.00	3,198.72	3,086.35	1,066,240.00	533,120.00	533,120.00	25.0401	25.0959
TOTAL	52,984.82	0.00	7,476.18	7,398.69					

Security Orders Summary

Ticker	Submitted Orders	Active Buy Volume	Active Buy VWAP	Active Sell Volume	Active Sell VWAP	Passive Buy Volume	Passive Buy VWAP	Passive Sell Volume	Passive Sell VWAP	Passive:Active Volume	Trades	Average Trade Value
CNR	225	58,310.00	20.0257	57,310.00	19.9811	74,970.00	19.9856	75,970.00	20.0263	1.31	182	29,299.63
ALG	858	67,642.00	10.0753	44,982.00	10.1326	473,808.00	10.0997	488,138.00	10.1401	8.54	695	15,643.72
AC	923	46,982.00	25.1143	23,660.00	25.0889	486,138.00	25.0329	509,460.00	25.0962	14.09	655	40,806.86
TOTAL	2006										1532	

Trading Limit Fines Summary

Name	Gross Limit	Net Limit	Gross Limit Fines	Net Limit Fines
LIMIT-STOCK	25,000.00	25,000.00	0.00	0.00
TOTAL			0.00	0.00

RIT Performance Report

Trader: Algo Projects 101

Simulation: ALGO2e



Case Info

Parameter	Value
Simulation Name	ALGO2e
Periods	1
Ticks/Period	300
Stop-Loss Limit	0
API Enabled	True
RTD Enabled	True
Trade At Settled Enabled	False

Security Info

Parameter	CNR	ALG	AC
Ticker	CNR	ALG	AC
Type	STOCK	STOCK	STOCK
Start Period	1	1	1
Stop Period	1	1	1
Unit Multiplier	1	1	1
Fee Type	PER_UNIT	PER_UNIT	PER_UNIT
Fee	0.01	0.0015	0.003
API Orders/Second	100	100	100
Maximum Price	30	20	40
Minimum Price	10	5	10
Max Trade Size	5000	5000	5000
Limits	LIMIT-STOCKx1	LIMIT-STOCKx1	LIMIT-STOCKx1
Display Units	share	share	share
Quoted Decimals	2	2	2
Short Allowed	True	True	True
Limit Order Rebate	0.012	0.0026	0.0031