

96K



Total Customers

160



Order per Customer

\$138



Revenue per Customer

4.15



Average review score

3K



Repeat Customers

2.98%



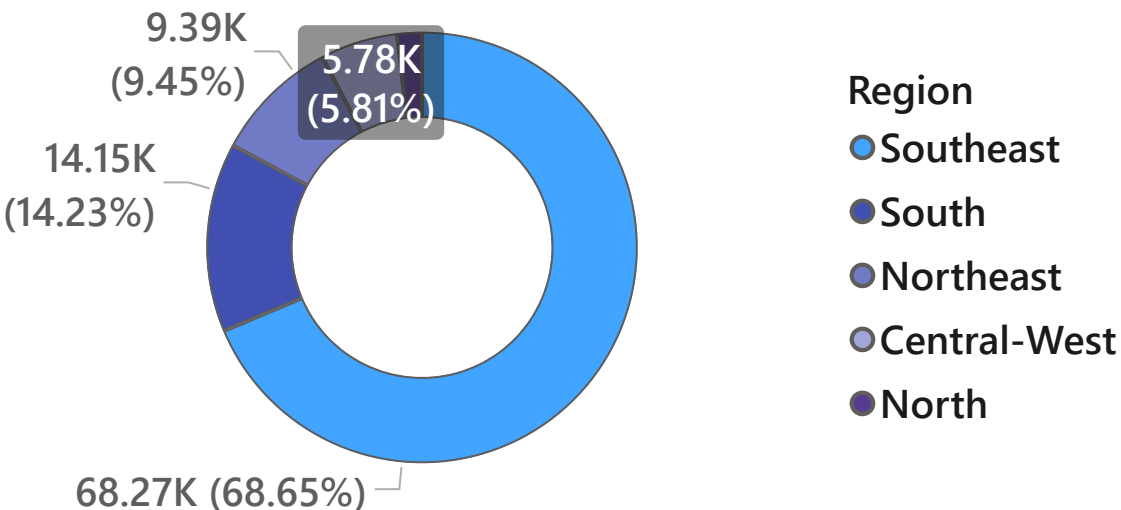
Repeat Rate

Customer Insights

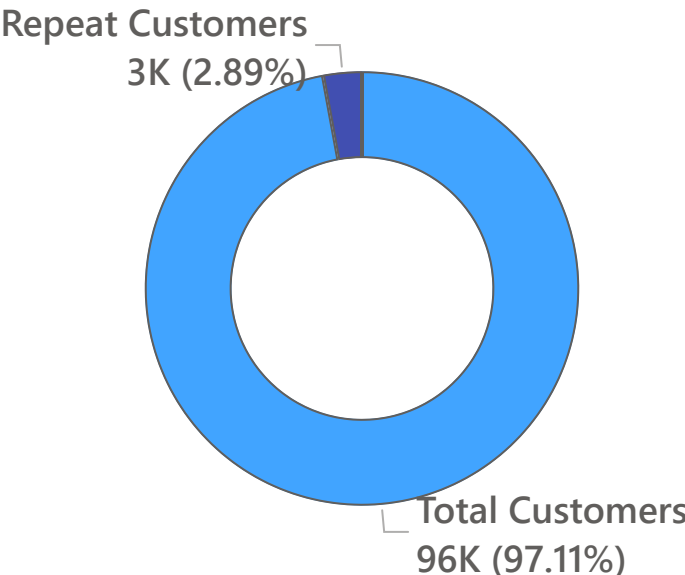
Sales Dashboard

Logistics & Delivery Insights

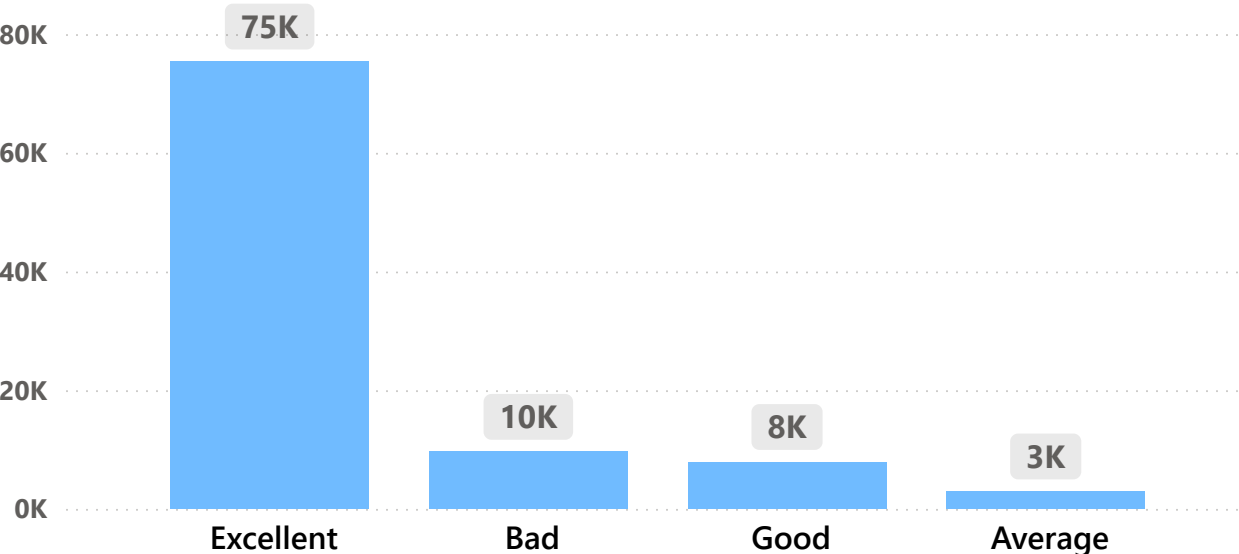
Percentage of Customers by Region



Type of Customers



Total reviews based on Review Category



Key Metrics by State

customer_state	Total Customers	Repeat Customers	Repeat Rate	Revenue per Customer	Average review score
SP	40302	1247	3.09%	\$126	4.23
RJ	12384	393	3.17%	\$141	3.96
MG	11259	323	2.87%	\$138	4.19
RS	5277	160	3.03%	\$139	4.18
PR	4882	139	2.85%	\$137	4.23
SC	3534	92	2.60%	\$143	4.12
BA	3277	90	2.75%	\$150	3.92
DF	2075	59	2.84%	\$143	4.13
ES	1964	56	2.85%	\$136	4.07
GO	1952	60	3.07%	\$147	4.09
PE	1609	32	1.99%	\$156	4.08
CE	1313	21	1.60%	\$166	3.94
PA	949	22	2.32%	\$182	3.92
MT	876	28	3.20%	\$173	4.15
Total	96096	2860	2.98%	\$138	4.15

Avg Review Score by Product Category

product_category	Average review score
Flowers	4.43
Furniture_Bedroom	4.39
Diapers_And_Hygiene	4.38
Agro_Industry_And_Commerce	4.34
Fashio_Female_Clothing	4.33
Construction_Tools_Safety	4.30
Furniture_Mattress_And_Upholstery	4.30
Fashion_Childrens_Clothes	4.29
Drinks	4.25
Kitchen_Dining_Laundry_Garden_Furniture	4.25
Dvds_Blu_Ray	4.23
Office_Furniture	4.22
Fashion_Shoes	4.21
Small_Appliances	4.21
Total	4.15

Year, Month

All

Product Category

All

Customer State

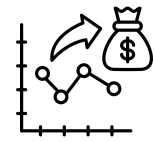
All

Customer City

All

\$140.12

Avg Order Value



\$15.81M

Total Order Value



97K

Total Products Sold



\$13.55M

Total Revenue

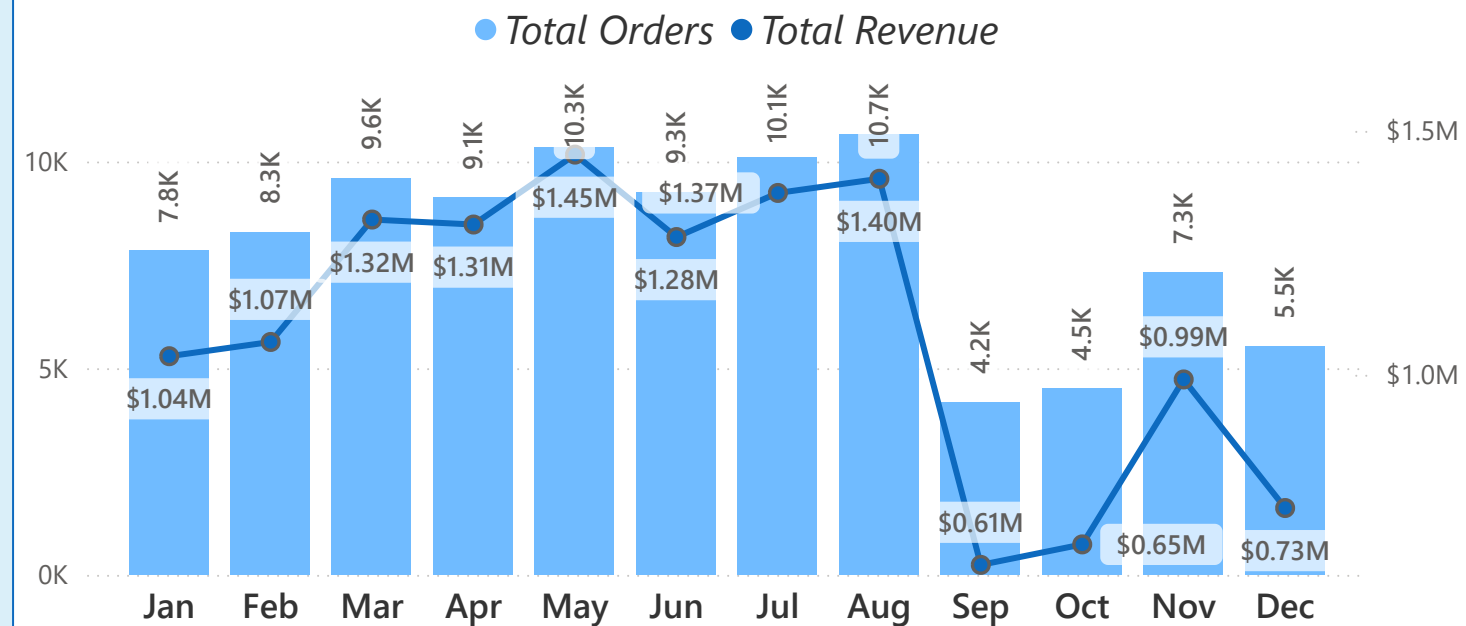


20%

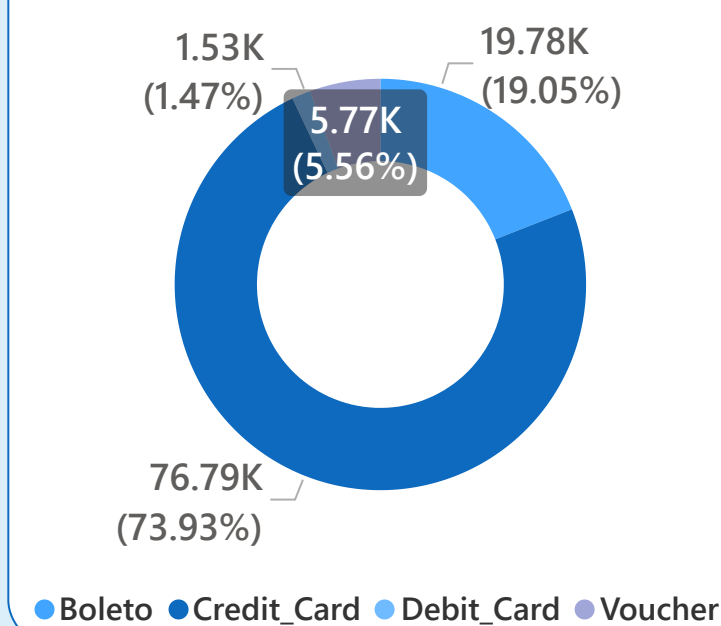
YTD Growth %



Total Orders and Total Revenue by Month



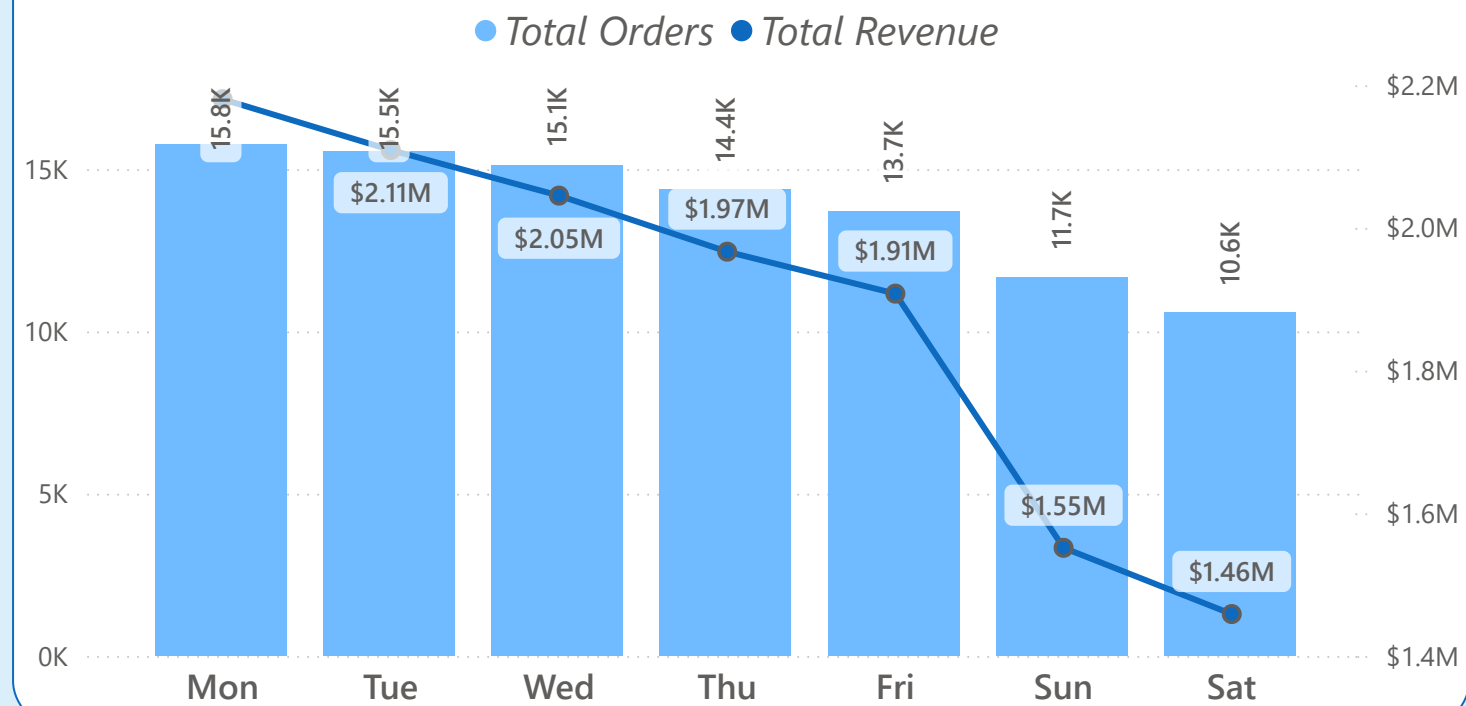
Payment Methods



Key Metrics by State

customer_state	Total Orders	Total Revenue	Avg Order Value
SP	40708	\$5,078,930.34	\$124.76
RJ	12370	\$1,750,149.52	\$141.48
MG	11379	\$1,553,602.73	\$136.53
RS	5348	\$731,204.64	\$136.72
PR	4924	\$668,207.61	\$135.70
SC	3553	\$504,877.33	\$142.10
BA	3259	\$493,006.83	\$151.28
DF	2081	\$296,712.63	\$142.58
ES	1996	\$267,039.34	\$133.79
GO	1050	\$286,810.80	\$116.41
Total	96733	\$13,219,631.40	\$136.66

Total Orders and Total Revenue by Dayname



Key Metrics by Category

product_category	Total Revenue	Avg Order Value	Total Orders
Fashion_Childrens_Clothes	\$492.17	\$70.31	7
Cds_Dvds_Musicals	\$919.47	\$83.59	11
La_Cuisine	\$1,147.26	\$95.61	12
Diapers_And_Hygiene	\$2,249.49	\$93.73	24
Fashion_Sport	\$2,551.35	\$106.31	24
Flowers	\$2,679.33	\$92.39	29
Party_Supplies	\$4,098.26	\$107.85	38
Furniture_Mattress_And_Upholstery	\$4,167.59	\$112.64	37
Books_Imported	\$7,284.02	\$148.65	49
Dvds_Blu_Ray	\$7,558.68	\$134.98	56
Total	\$12,848,207.16	\$136.60	94054

Customer Insights

Sales Dashboard

Logistics & Delivery Insights



Logistics & Delivery Insights

Year, Month



All



Product Category



All



Customer State



All



Customer City



All



97K

Total Orders



6K

No of delayed orders



12

Average Delivery Time



\$2.20M

Total Shipping Cost



6.67

% of delayed orders

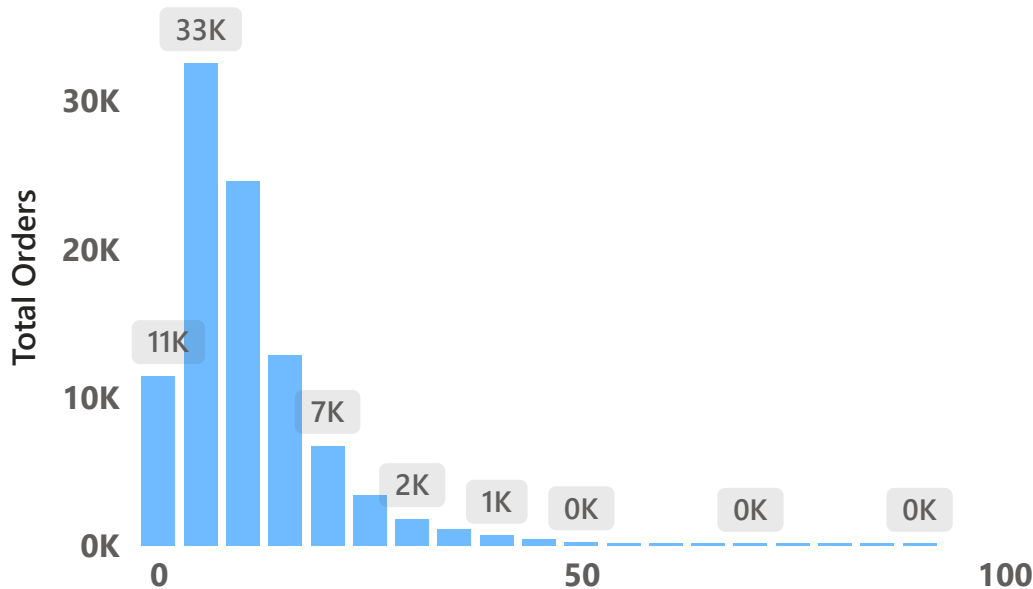


Customer Insights

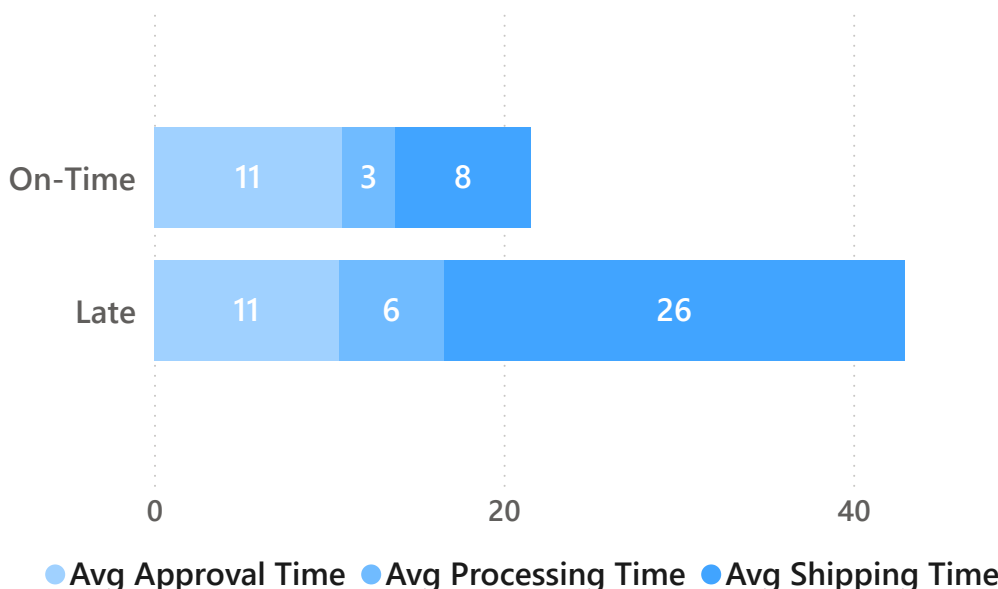
Sales Dashboard

Logistics & Delivery Insights

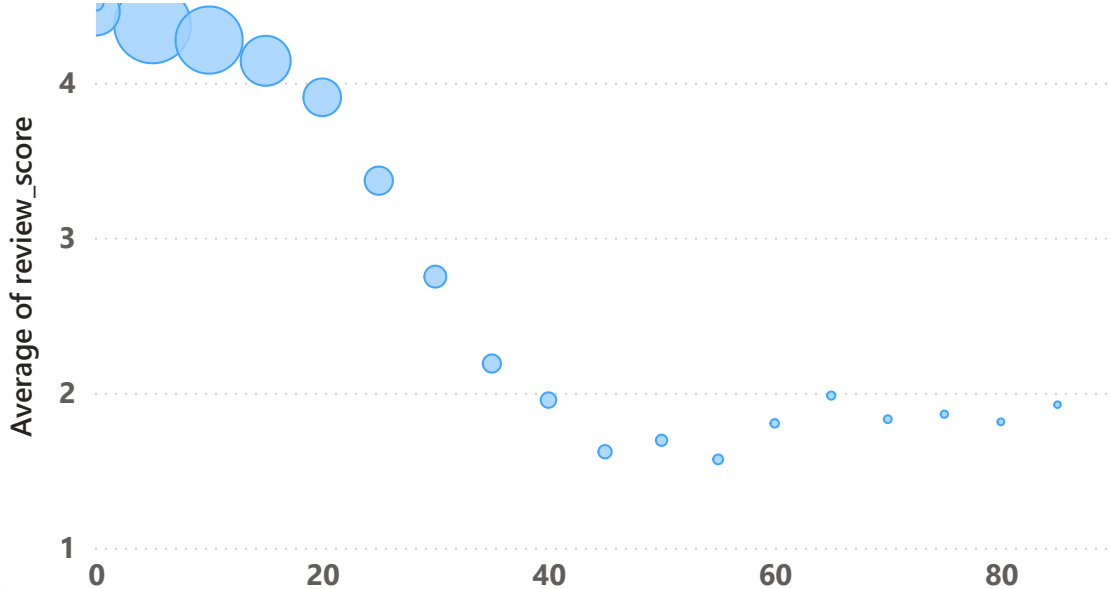
Delivery Time Distribution



On-Time vs Late Delivery by Stage



Avg Review Score & Total Orders based on delivery days



On-Time vs Late delivery Category Wise

product_category	Late Delivery Rate (%)	On-Time Delivery Rate (%)
Books_Imported	16.33	83.67
Fashion_Childrens_Clothes	14.29	85.71
Music	10.81	89.19
Costruction_Tools_Tools	10.31	89.69
Security_And_Services	10.22	89.78
Costruction_Tools_Garden	9.29	90.71
Books_Technical	9.09	90.91
Tablets_Printing_Image	9.09	90.91
Dvds_Blu_Ray	8.93	91.07
Books_General_Interest	8.74	91.26
Food_Drink	8.72	91.28
Agro_Industry_And_Commerce	8.57	91.43
Total	6.67	93.33

Key Metrics by State

customer_state	Total Orders	Average Delivery Time	On-Time Delivery Rate (%)	Late Delivery Rate (%)
AL	397	24	78.59	21.41
MA	716	21	82.68	17.32
SE	331	20	85.20	14.80
CE	1274	21	86.58	13.42
PI	477	19	86.58	13.42
RJ	12370	15	88.03	11.97
BA	3259	19	88.16	11.84
PA	944	23	88.98	11.02
ES	1996	15	89.53	10.47
PB	517	20	89.75	10.25
RR	40	26	90.00	10.00
TO	275	18	90.18	9.82
Total	96733	12	93.33	6.67