

credit card transaction report

revenue

55M

total interest

8M

amount

45M

count

656K

Card_Category	Sum of Revenue	Sum of Total_Trans_Amt	Sum of Interest_Earned
---------------	----------------	------------------------	------------------------

Blue	4,61,39,397.74	36957875	64,95,887.74
------	----------------	----------	--------------

Silver	55,86,332.28	4586746	8,12,081.28
--------	--------------	---------	-------------

Gold	24,54,072.16	2024078	3,73,784.16
------	--------------	---------	-------------

Platinum	11,35,608.05	953314	1,61,629.05
----------	--------------	--------	-------------

Total	5,53,15,410.23	44522013	78,43,382.23
-------	----------------	----------	--------------



Week_Start_Date

All

F

M

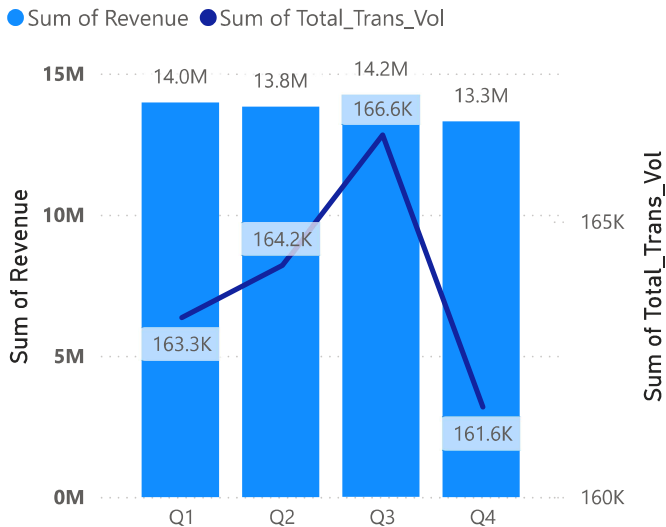
Silver

Blue

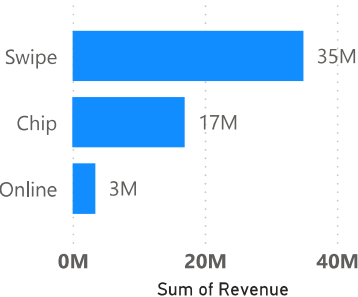
Gold

Platinum

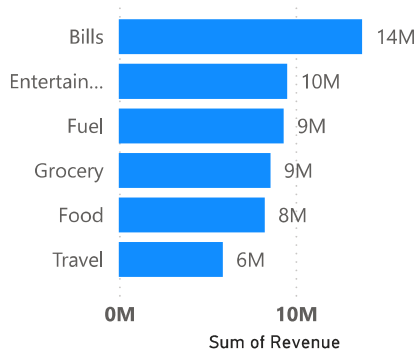
QTR revenue and total trans count



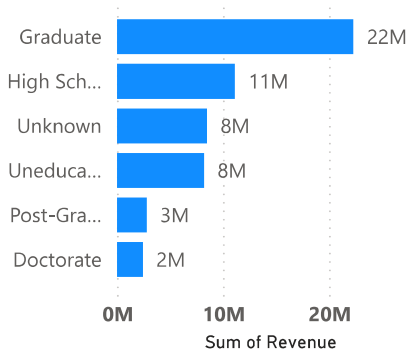
Sum of Revenue by Use Chip



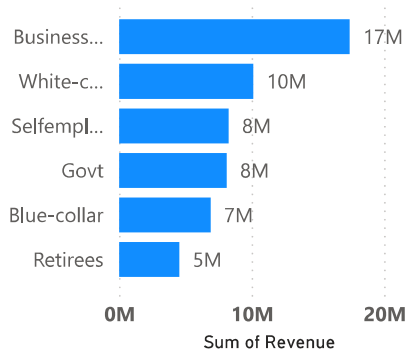
Sum of Revenue by Exp Type



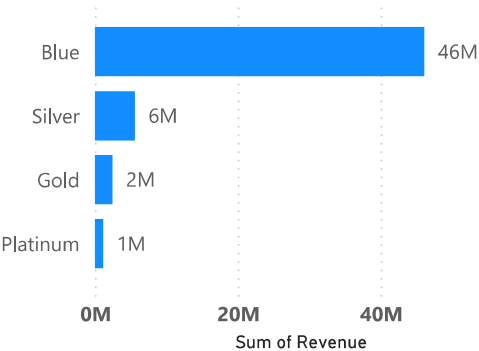
Sum of Revenue by Education_Level



Sum of Revenue by Customer_Job



Sum of Revenue by Card_Category



credit card customer report

revenue

55M

total interest

8M

Income

576M

cust_sat_sc

3.19

Q4

Q3

Q2

Q1

Week_Start_Date

All

F

M

Silver

Blue

Gold

Platinum

Silver

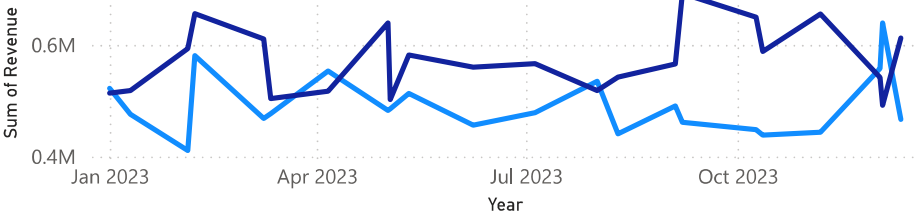
Blue

Gold

Platinum

Sum of Revenue by Year, Month, Day and Gender

Gender ● F ● M



Customer_Job	Sum of Revenue	Sum of Interest_Earned	Sum of Income
Blue-collar	69,04,278.57	9,52,800.57	72262158
Businessman	1,73,87,832.31	25,39,390.31	186959919
Govt	81,11,701.37	11,60,016.37	88773989
Retirees	45,35,184.24	6,30,359.24	48675030
Selfemployeed	82,61,757.81	11,19,741.81	75313288
White-collar	1,01,14,655.93	14,41,073.93	103930055
Total	5,53,15,410.23	78,43,382.23	575914439