

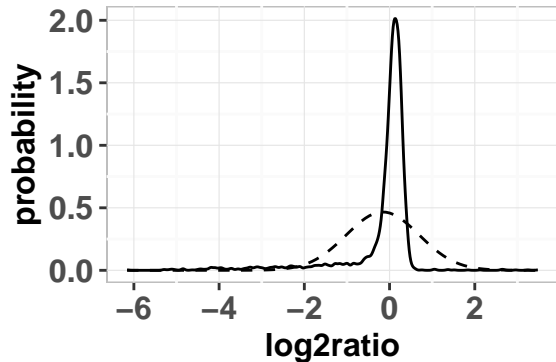


Distribution log2 fold change values

Type  empirical  normal approximation

t7 vs t0



t29 vs t7

