

E-commerce Sales Dashboard

Qtr 1

Qtr 2

Qtr 3

Qtr 4

Filter by State

All



438K

Sum of Amount

37K

Sum of Profit

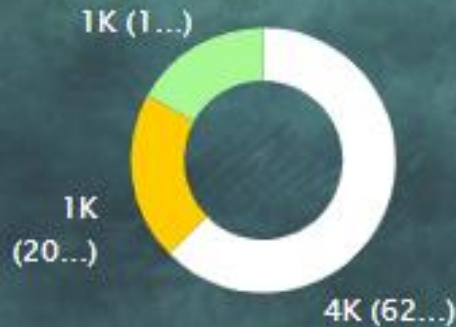
121K

Sum of AOV

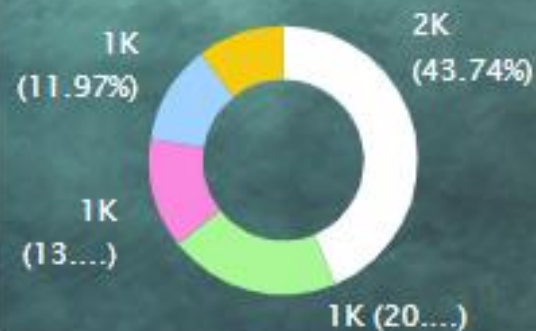
5615

Sum of Quantity

Sum of Quantity by Category



Sum of Quantity by PaymentMode



Sum of Profit by Month



Sum of Profit by Sub-Category



Sum of Amount by CustomerName



Sum of Amount by State



E-commerce Sales Dashboard

Qtr 1

Qtr 2

Qtr 3

Qtr 4

Filter by State

All

139K

Sum of Amount

18K

Sum of Profit

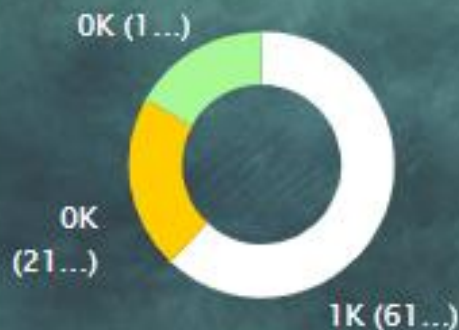
37K

Sum of AOV

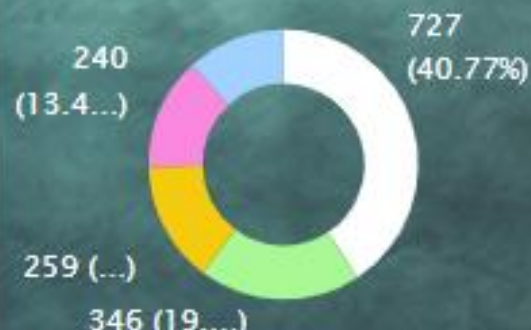
1783

Sum of Quantity

Sum of Quantity by Category



Sum of Quantity by PaymentMode



Sum of Profit by Month



Sum of Profit by Sub-Category



Sum of Amount by CustomerName



Sum of Amount by State



E-commerce Sales Dashboard

Qtr 1

Qtr 2

Qtr 3

Qtr 4

Filter by State

All

85K

Sum of Amount

2678

Sum of Profit

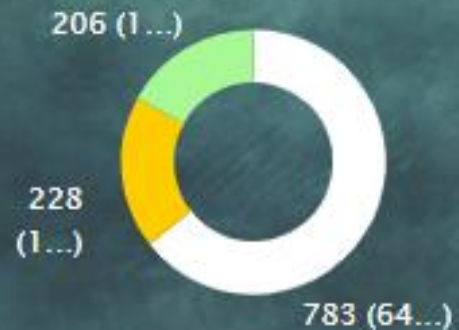
25K

Sum of AOV

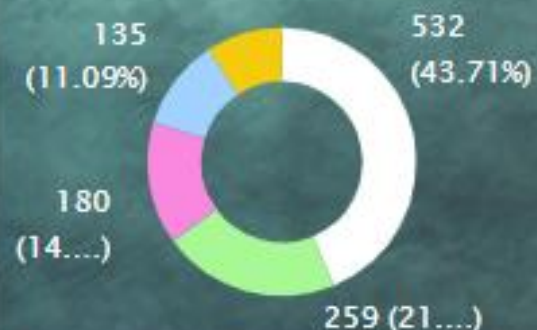
1217

Sum of Quantity

Sum of Quantity by Category



Sum of Quantity by PaymentMode



Sum of Profit by Month



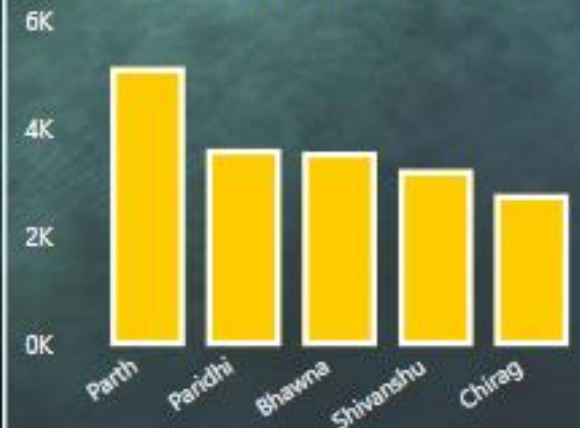
Sum of Amount by State



Sum of Profit by Sub-Category



Sum of Amount by CustomerName



E-commerce Sales Dashboard

Qtr 1

Qtr 2

Qtr 3

Qtr 4

Filter by State

All



100K

Sum of Amount

5482

Sum of Profit

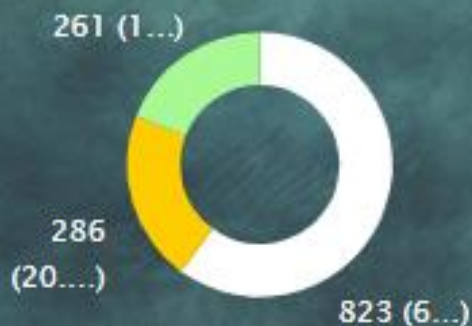
27K

Sum of AOV

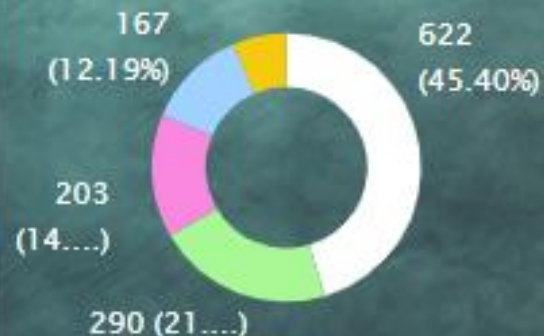
1370

Sum of Quantity

Sum of Quantity by Category



Sum of Quantity by PaymentMode



Sum of Profit by Month



Sum of Amount by State



Sum of Profit by Sub-Category



Sum of Amount by CustomerName



E-commerce Sales Dashboard

Qtr 1

Qtr 2

Qtr 3

Qtr 4

Filter by State

All

114K

Sum of Amount

11K

Sum of Profit

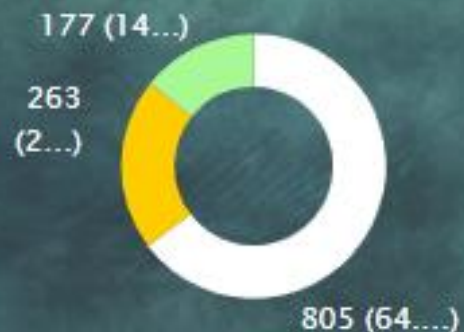
31K

Sum of AOV

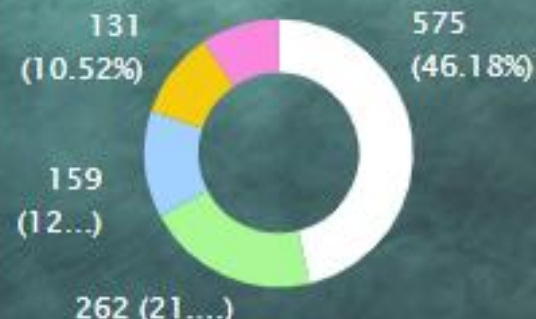
1245

Sum of Quantity

Sum of Quantity by Category



Sum of Quantity by PaymentMode



Sum of Profit by Month



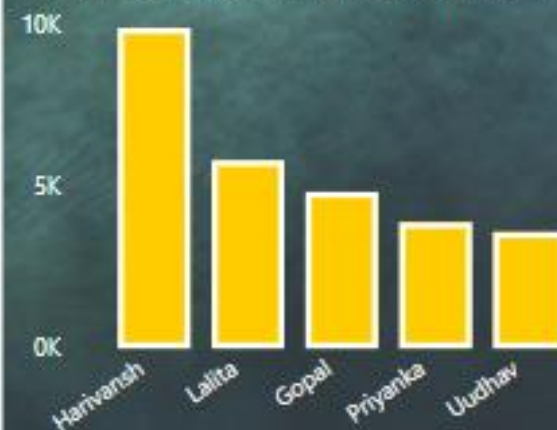
Sum of Amount by State



Sum of Profit by Sub-Category



Sum of Amount by CustomerName



E-commerce Sales Dashboard

Qtr 1

Qtr 2

Qtr 3

Qtr 4

Filter by State

All

☐ Andhr...

☐ Bihar

☐ Delhi

☐ Goa

☐ Gujarat

438K

Sum of Amount

37K

Sum of Profit

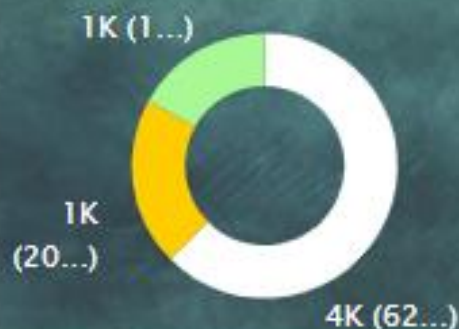
121K

Sum of AOV

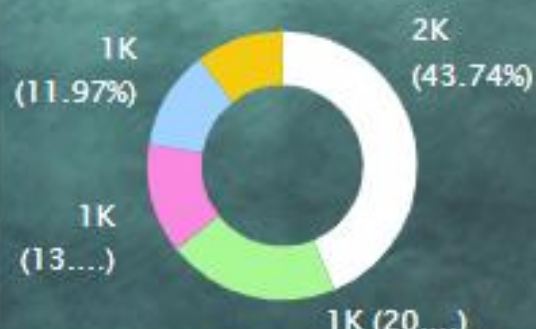
5615

Sum of Quantity

Sum of Quantity by Category



Sum of Quantity by PaymentMode



Sum of Profit by Month



Sum of Profit by Sub-Category



Sum of Amount by CustomerName



Sum of Amount by State

