










6/29/2022	TC Execution Start Date	6/29/2022	TEST CASE SUMMARY
6/29/2022	TC Execution End Date	6/29/2022	PASS
	Browser (tested)	Chrome	FAIL
	Performance (tested)	No	WARNING
			TOTAL
Step Description	Expected Result	Actual	Status
1.Login with valid data 2.See a search box in top 3.Click search icon button 4.Focus search box and press enter from keyboard	1.After clicking the search button and pressing enter from keyboard page will refresh	1.After clicking the search button and pressing enter from keyboard page will refresh	PASS
1.Focus a search box on top and type monitor or any test data 2.Click search icon button or press enter from keyboard	1.show the search result with given product name	1.show the search result with given product name ex: monitor	PASS
1.Focus a search box on top and type single character M or any test data 2.Click search icon button or press enter from keyboard	1.Show a list of product with the enter character	1.Show a list of product with the enter character	PASS
1.Focus a search box on top and type single character M or any test data 2.Click search icon button or press enter from keyboard	1.Search box show the suggestion list based on your enter character in search box	1.Search box show the suggestion list based on your enter character in search box	PASS
1.Focus a search box on top and type random character tertertetre or any test data 2.Click search icon button or press enter from keyboard	1.Search box and product page show the suggestion list based on your enter character in search box	1.Search box and product page show the suggestion list based on your enter character in search box	PASS
1.Focus a search box on top and type random character tertertetre or any test data 2.Click search icon button or press enter from keyboard	1.Search box page show the suggestion list based on your enter character in search box	1.Search box show the suggestion list based on your enter character in search box	PASS
1.Select department from search box left side 2.Enter department wise product name in search box ex:monitor 3.Or without product name 2.Click search icon button or press enter from keyboard	1.Display product based on your select department or department (product) wise list	1.Display product based on your select department or department (product) wise list	PASS
1.Focus a search box on top and type random number or any test data 2.Click search icon button or press enter from keyboard	1.Search result show number based product	1.Search result show number based product	PASS

[illegible]

[illegible]

RY
5
0
0
5
Comment








RY
5
0
0
5
Comment



RY
5
0
0
5
Comment