

# HR Dashboard

Full Insights

Total Employees


1,470



Male

882

60%



Female

588

40%

Home

Action

Due for promotion

72

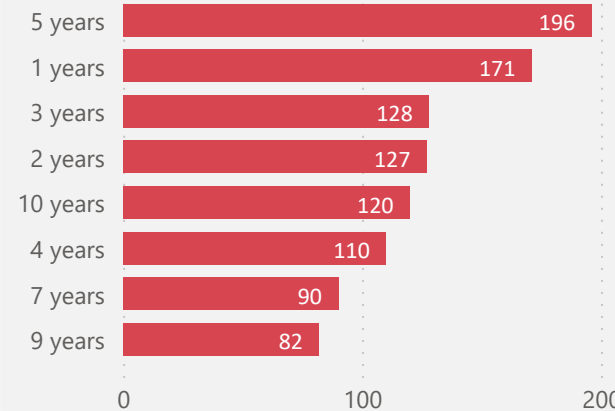
4.9%

Not due for promotion

1,398

95.1%

Service year



On services

1353

92.0%

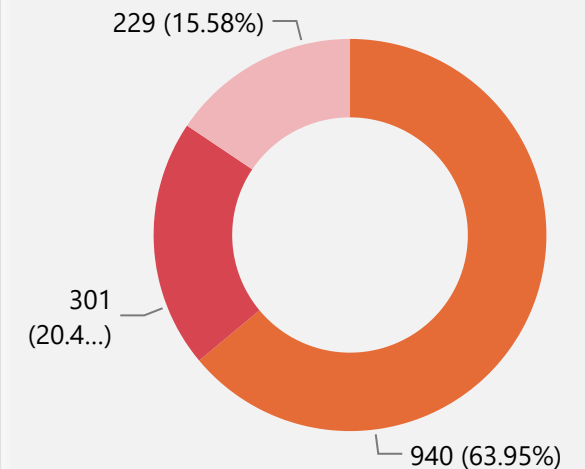
Retrench

117

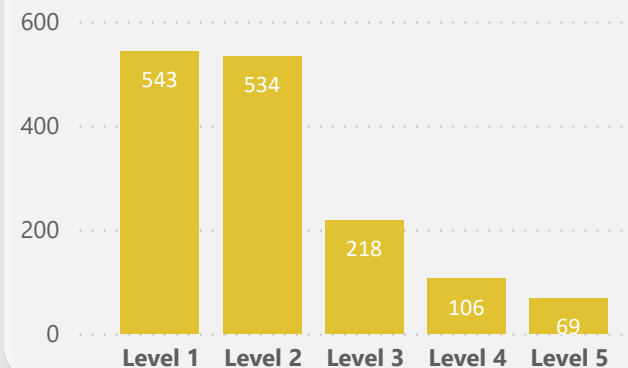
8.0%

Distance status

very close close very far



Job levels



# HR Dashboard

Full Insights

Total Employees


1,470



Male

882

60%

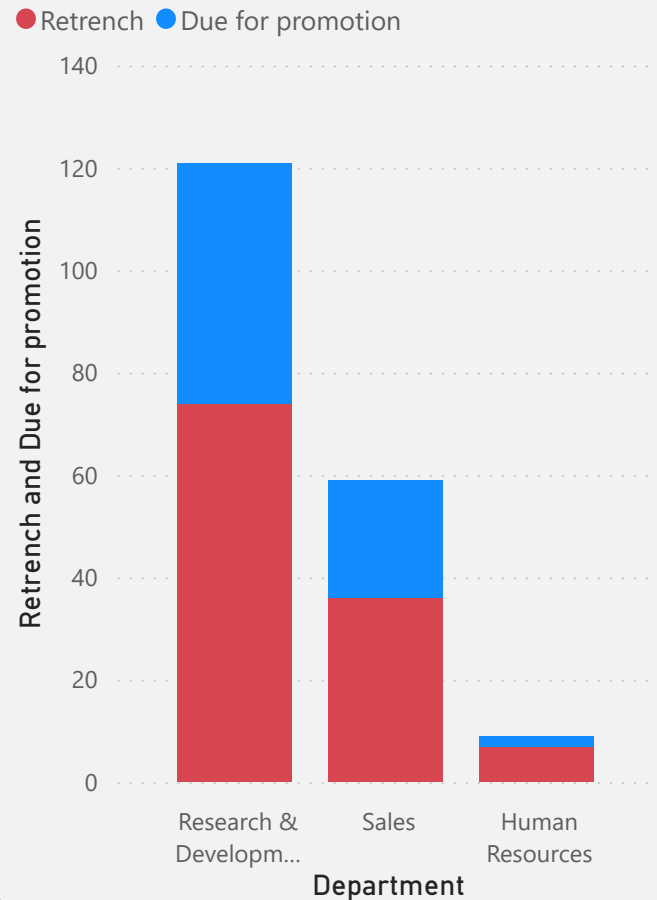


Female

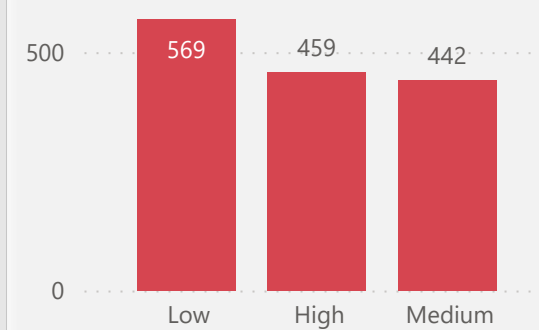
588

40%

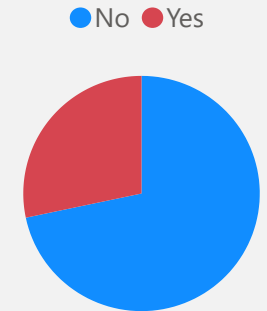
Retrench and Due for promotion by Department



Total Emp by Job satisfaction



Total Emp by OverTime



Home

Action

JobRole	Total Emp	Retrench	Due for promotion
Healthcare Representative	131	13	16
Human Resources	52	1	
Laboratory Technician	259	5	3
Manager	102	44	22
Manufacturing Director	145	9	4
Research Director	80	20	8
Research Scientist	292	5	3
Sales Executive	326	20	16
Total	1,470	117	72