

CopyNumber

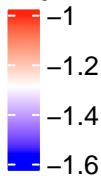
RNA-Seq Expression p-value: 0.563

CN difference p-value: 0.0103

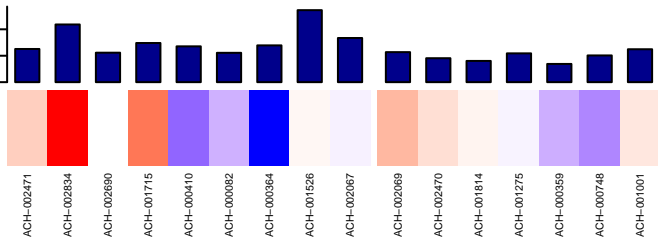
ALT

TA

Expression



KDR



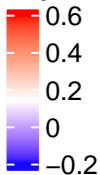
CopyNumber

RNA-Seq Expression p-value: 0.751
CN difference p-value: 0.526

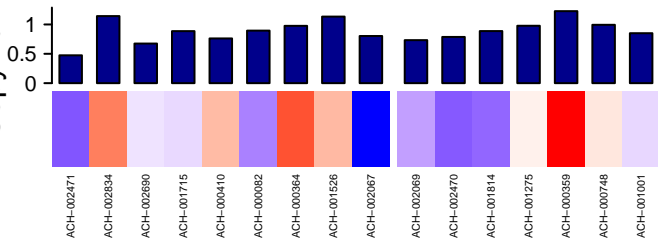
ALT

TA

Expression



KMT2B



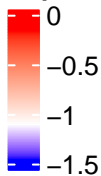
CopyNumber

RNA-Seq Expression p-value: 0.676
CN difference p-value: 0.381

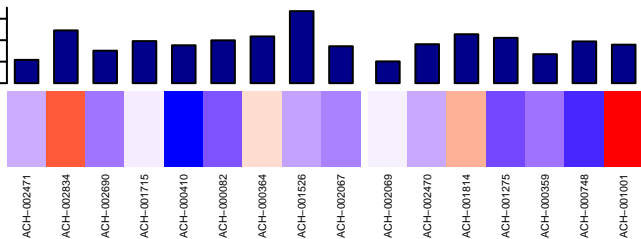
ALT

TA

Expression



WT1



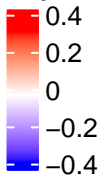
CopyNumber

RNA-Seq Expression p-value: 0.48
CN difference p-value: 0.475

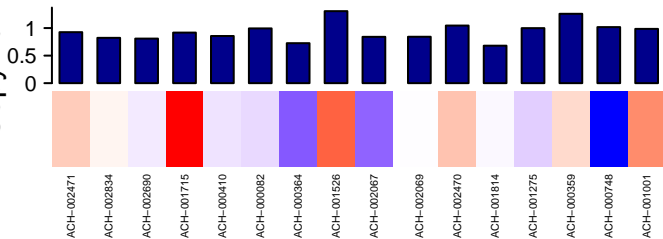
ALT

TA

Expression



PALB2



CopyNumber

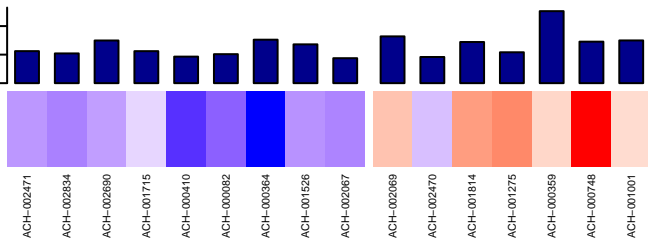
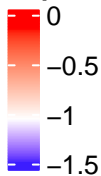
RNA-Seq Expression p-value: 0.0108
CN difference p-value: 0.141

ALT

TA

TERT

Expression



CopyNumber

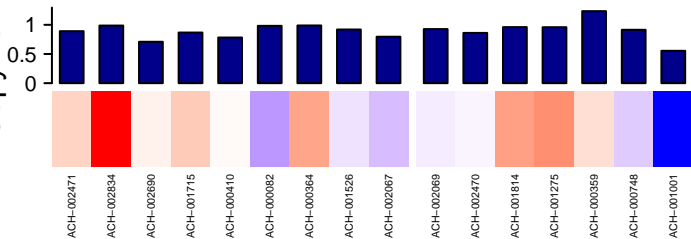
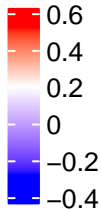
RNA-Seq Expression p-value: 0.497
CN difference p-value: 0.678

ALT

TA

Expression

NF1



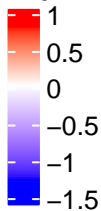
CopyNumber

RNA-Seq Expression p-value: 0.399
CN difference p-value: 0.899

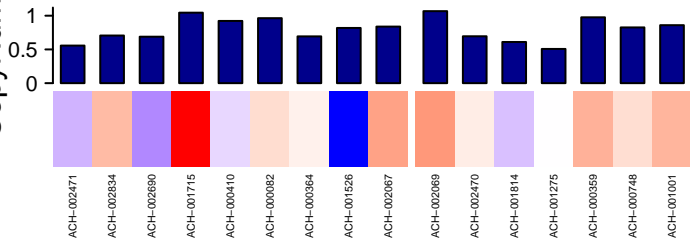
ALT

TA

Expression



RB1



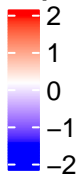
CopyNumber

RNA-Seq Expression p-value: 0.614
CN difference p-value: 0.56

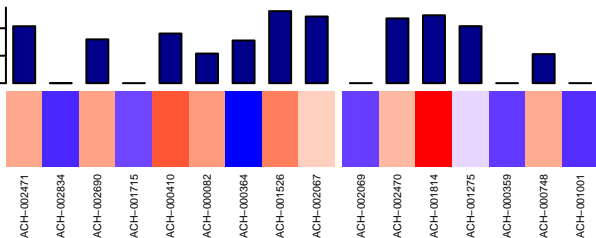
ALT

TA

Expression



CDKN2A



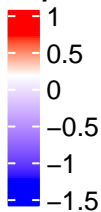
CopyNumber

RNA-Seq Expression p-value: 0.888
CN difference p-value: 0.903

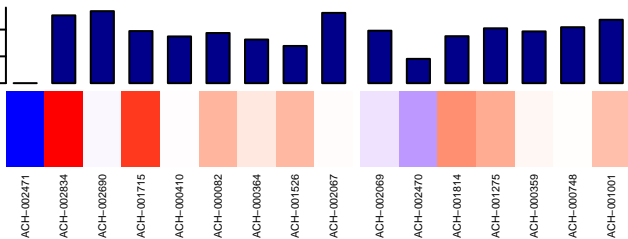
ALT

TA

Expression



PTEN



CopyNumber

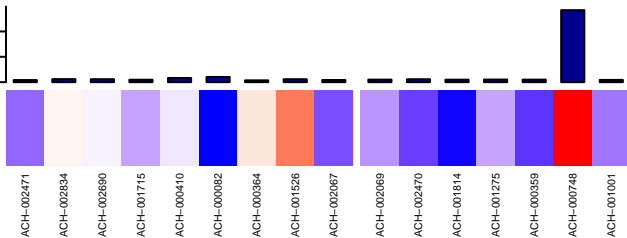
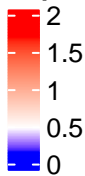
RNA-Seq Expression p-value: 0.997
CN difference p-value: 0.376

ALT

TA

MDM2

Expression



CopyNumber

RNA-Seq Expression p-value: 0.448

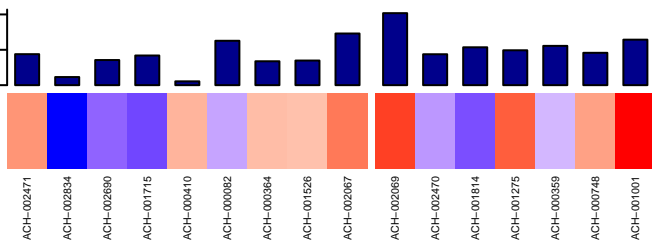
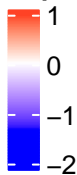
CN difference p-value: 0.0633

ALT

TA

TP53

Expression



CopyNumber

RNA-Seq Expression p-value: 0.56

CN difference p-value: 0.774

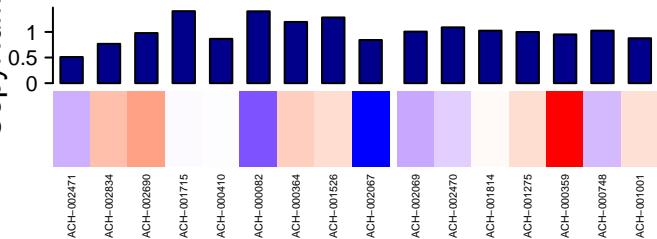
ALT

TA

Expression



EWSR1

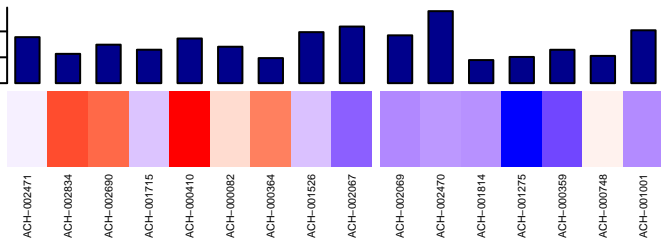


CopyNumber

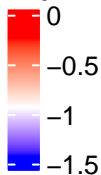
RNA-Seq Expression p-value: 0.022
CN difference p-value: 0.973

ALT

TA



Expression



FLG

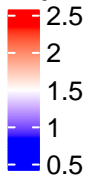
CopyNumber

RNA-Seq Expression p-value: 0.635
CN difference p-value: 0.663

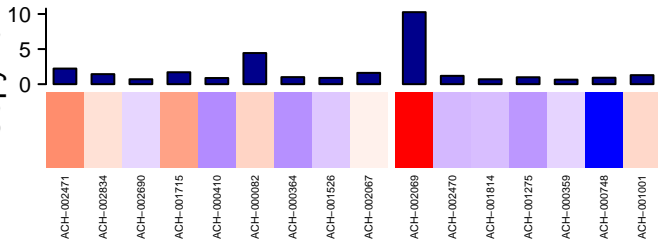
ALT

TA

Expression



COPS3



CopyNumber

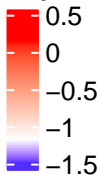
RNA-Seq Expression p-value: 0.438

CN difference p-value: 0.433

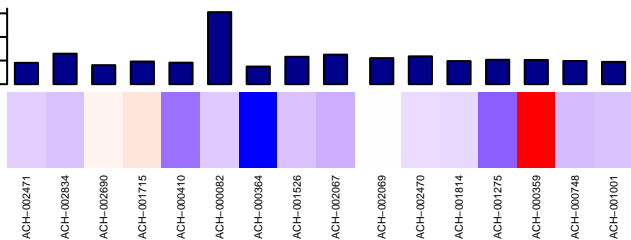
ALT

TA

Expression



PTPRQ



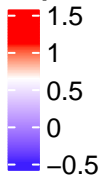
CopyNumber

RNA-Seq Expression p-value: 0.195
CN difference p-value: 0.618

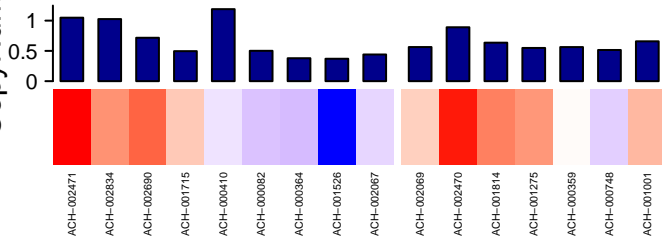
ALT

TA

Expression



STAG2



CopyNumber

RNA-Seq Expression p-value: 0.019

CN difference p-value: 0.494

ALT

TA

Expression

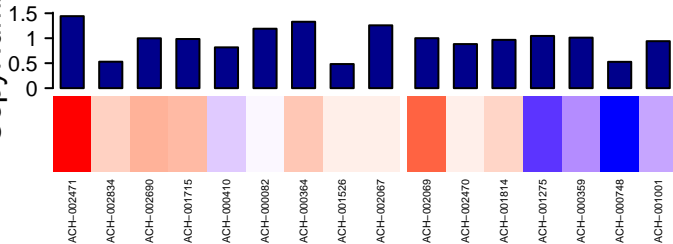
-0.8

-1

-1.2

-1.4

DLG2

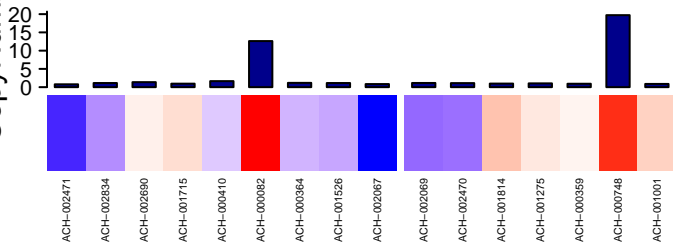
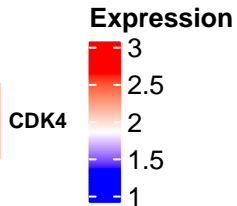


CopyNumber

RNA-Seq Expression p-value: 0.609
CN difference p-value: 0.677

ALT

TA



CopyNumber

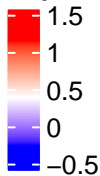
RNA-Seq Expression p-value: 0.786

CN difference p-value: 0.992

ALT

TA

Expression



ATRX



ACH-002471
ACH-002834
ACH-002690
ACH-001715
ACH-000410
ACH-000082
ACH-000364
ACH-001526
ACH-002067
ACH-002069
ACH-002470
ACH-001814
ACH-001275
ACH-000359
ACH-000748
ACH-001001

1.5
1
0.5
0

CopyNumber

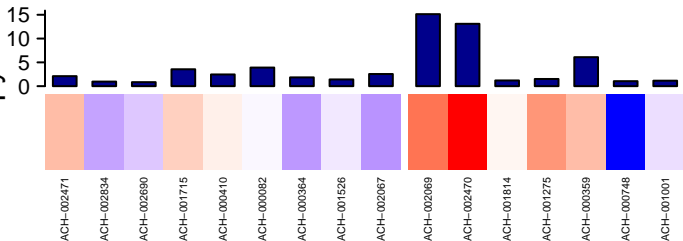
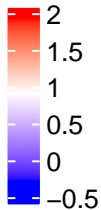
RNA-Seq Expression p-value: 0.323
CN difference p-value: 0.191

ALT

TA

Expression

MYC



CopyNumber

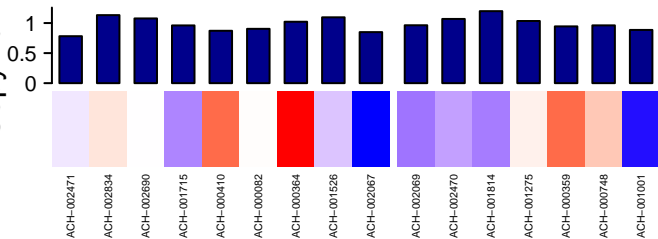
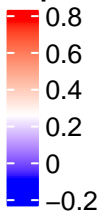
RNA-Seq Expression p-value: 0.573
CN difference p-value: 0.469

ALT

TA

KMT2D

Expression



CopyNumber

RNA-Seq Expression p-value: 0.0349

CN difference p-value: 0.0684

ALT

TA

Expression

1.5

1

0.5

0

-0.5

-1

IGF1R

ACH-002471

ACH-002834

ACH-002690

ACH-001715

ACH-000410

ACH-000082

ACH-000364

ACH-001526

ACH-002067

ACH-002069

ACH-002470

ACH-001814

ACH-001275

ACH-000359

ACH-000748

ACH-001001

CopyNumber

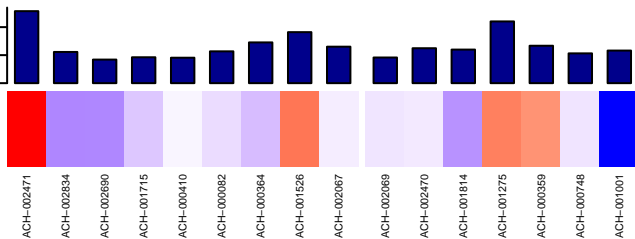
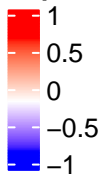
RNA-Seq Expression p-value: 0.711
CN difference p-value: 0.88

ALT

TA

ZFHX4

Expression

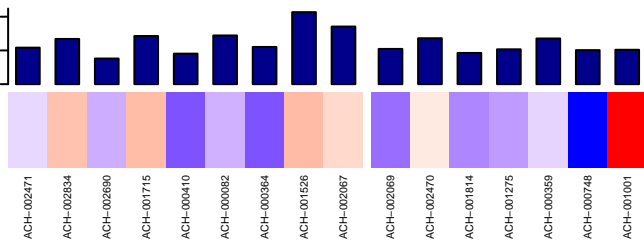


CopyNumber

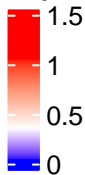
RNA-Seq Expression p-value: 0.688
CN difference p-value: 0.192

ALT

TA



Expression



KRAS

CopyNumber

RNA-Seq Expression p-value: 0.428

CN difference p-value: 0.184

ALT

TA


Expression

-0.5

-1

-1.5

ALK



ACH-002471

ACH-002834

ACH-002690

ACH-001715

ACH-000410

ACH-000082

ACH-000364

ACH-001526

ACH-002067

ACH-002069

ACH-002470

ACH-001814

ACH-001275

ACH-000359

ACH-000748

ACH-001001

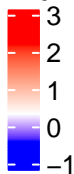
CopyNumber

RNA-Seq Expression p-value: 0.217
CN difference p-value: 0.382

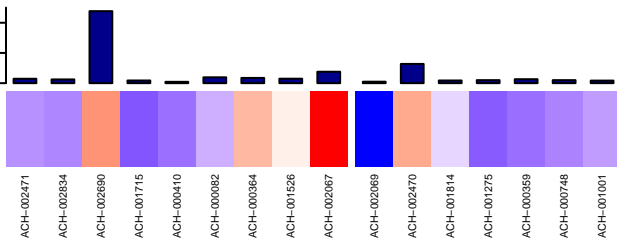
ALT

TA

Expression



CCNE1

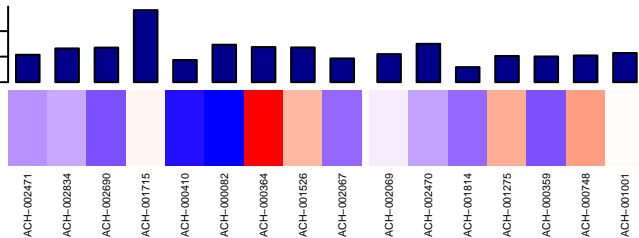


CopyNumber

RNA-Seq Expression p-value: 0.842
CN difference p-value: 0.145

ALT

TA



MYCN

Expression

