

MODELING GIANT EXTRASOLAR RING SYSTEMS IN ECLIPSE AND THE CASE OF J1407B: SCULPTING BY EXOMOONS?

M.A. KENWORTHY

Leiden Observatory, Leiden University, P.O. Box 9513, 2300 RA Leiden

AND

E.E. MAMAJEK

Department of Physics and Astronomy, University of Rochester, Rochester, NY 14627-0171, USA

ApJ accepted 2014 Dec 28

ABSTRACT

The light curve of 1SWASP J140747.93-394542.6, a ~ 16 Myr old star in the Sco-Cen OB association, underwent a complex series of deep eclipses that lasted 56 days, centered on April 2007 (Mamajek et al. 2012). This light curve is interpreted as the transit of a giant ring system that is filling up a fraction of the Hill sphere of an unseen secondary companion, J1407b (Mamajek et al. 2012; van Werkhoven et al. 2014; Kenworthy et al. 2015). We fit the light curve with a model of an azimuthally symmetric ring system, including spatial scales down to the temporal limit set by the star’s diameter and relative velocity. The best ring model has 37 rings and extends out to a radius of 0.6 AU (90 million km), and the rings have an estimated total mass on the order of $100M_{Moon}$. The ring system has one clearly defined gap at 0.4 AU (61 million km), which we hypothesize is being cleared out by a $< 0.8M_{\oplus}$ exosatellite orbiting around J1407b. This eclipse and model implies that we are seeing a circumplanetary disk undergoing a dynamic transition to an exosatellite-sculpted ring structure and is one of the first seen outside our Solar system.

Subject headings: planets and satellites: rings — techniques: high angular resolution — stars: individual (1SWASP J140747.93-394542.6) — protoplanetary disks — eclipses

1. INTRODUCTION

Circumstellar disks of gas and dust are a ubiquitous feature of star formation. Circumstellar gas-rich disks disperse on timescales of < 10 Myr, effectively limiting the runaway growth phase for gas giant planets (Williams & Cieza 2011). The architecture of the resultant planetary systems is dictated by the structure and composition of the disk, its interaction with the young star, and the competing formation mechanisms that transfer circumstellar material onto accreting protoplanets (e.g. see reviews by Armitage 2011; Kley & Nelson 2012). Extended month- to year-long eclipses indicate the presence of long lived dark disks around secondary companions, including ϵ Aurigae (Guinan & Dewarf 2002; Kloppenborg et al. 2010), EE Cep (Mikolajewski & Graczyk 1999; Graczyk et al. 2003; Mikolajewski et al. 2005), a precessing circumbinary disk around KH 15D (Hamilton et al. 2005; Winn et al. 2006) and three systems recently discovered in the OGLE database – OGLE-LMC-ECL-17782 (Graczyk et al. 2011), OGLE-LMC-ECL-11893 (Dong et al. 2014) and OGLE-BLG182.1.162852 (Rattenbury et al. 2014).

Gas planets are thought to form through accretion from circumstellar disks composed of gas and dust. Angular momentum of the circumstellar disk material is redistributed through the formation of a circumplanetary disk. After the gas is cleared out of the planetary system, dust in the circumplanetary disk then accretes into moons or remains as a ring system within the Roche limit of the planet (Canup & Ward 2002; Magni & Coradini 2004; Ward & Canup 2010). The transits of giant planets with ring systems produces a distinct and detectable light curve (Barnes & Fortney 2004; Tusnski &

Valio 2011), and searches for the transit timing variations caused by attendant exomoons are ongoing (Kipping et al. 2012, 2013). 1SWASP J140747.93-394542.6 (hereafter J1407) is a pre-main sequence ~ 16 Myr old star, $0.9M_{\odot}$, $V = 12.3$ mag K5 star at 133 pc associated with the Sco-Cen OB Association (Mamajek et al. 2012; van Werkhoven et al. 2014; Kenworthy et al. 2015)¹. The Super Wide Angle Search for Planets (SuperWASP) database (Butters et al. 2010) showed that the star underwent a complex series of eclipses lasting ~ 56 days around May 2007 and including a dimming of $> 95\%$. Mamajek et al. (2012) and van Werkhoven et al. (2014) propose that these eclipses are caused by a large ring system orbiting an unseen substellar companion, dubbed J1407b. In the first attempt to model the system using nightly averaged photometry, Mamajek et al. (2012) posited at least four large rings girding J1407b. A more detailed analysis of the SuperWASP raw data by van Werkhoven et al. (2014) and removal of a 0.1 mag amplitude, 3.2 day periodic variability due to rotational modulation by star spots shows temporal structure down to a limit of 10 minutes (van Werkhoven et al. 2014). Only the 2007 eclipse event is seen in the time series photometry, and Kenworthy et al. (2015) place constraints on the possible mass and orbital period for this companion. They conclude that J1407b is almost certainly substellar (at $> 3\sigma$ significance), and possibly an exoplanet.

The analysis of eclipse light curves to determine the structure of otherwise unresolved astrophysical objects is possible for specific cases. Since the first proposal in MacMahon (1908), high speed photometry of lunar oc-

¹ http://exoplanet.eu/catalog/1swasp_j1407_b/

cultations has been used (White 1987) to determine the multiplicity of stars close to the Ecliptic, structure of evolved stars and studies of the Galactic centre. The sharp inner ring edge of Saturn’s Encke gap has been used to deduce the wavelength-dependent radius of Mira using high speed photometry from *Cassini* (Stewart et al. 2013). The inverse problem of determining the extended structure of a foreground object assuming a point-like background source has been used to discern fine structures in the rings of the gas giant planets, measure the scale heights of the atmospheres in planetary bodies such as Titan and Pluto (e.g. McCarthy et al. 2008), and to determine the shape and orbital properties of Solar system asteroids (e.g. Dunham et al. 1990; Shevchenko & Tedesco 2006). Most recently, two rings were discovered around an asteroid in the Solar system (Braga-Ribas et al. 2014), where the structure in the rings themselves are unresolved. In this paper, we use knowledge of an extended background source and multiple ring structure around a foreground object to derive the geometric properties of the J1407b ring system, a candidate circumplanetary disk.

In Section 2 we present our exoring model and then discuss several features to be expected in a ring system transit where the ring system is significantly larger than the parent star. In Section 3 we present our best fits to the J1407b transit data, and in Section 4 we discuss the structure in the most plausible ring models and we posit that they are indirect evidence for exomoons or exosatellites coplanar with the rings. The large size of the ring system presents a challenge to what type of orbit it must have around the primary star, which we address in Section 5. Our conclusions are presented in Section 6.

2. RING MODEL

Our ring model is composed of two parts, which we solve sequentially for an observed transiting ring system. We assume that the primary star and ring system are at a similar distance from the Earth, and that the ring system is at least several times larger than the angular size of the primary star. We first solve for the orientation of the plane of the ring system relative to our line of sight, and we then solve for the transmission of the rings as a function of radius from the secondary companion, given the geometry of the ring system derived in the previous step.

2.1. Input parameters

The primary is a star at a distance of d parsecs, with radius R_\star . We approximate the orbit of the secondary for the duration of the eclipse as being a straight line, with constant relative velocity of v . Surrounding the secondary companion is a ring system in a plane that contains both the rings and the equatorial plane of the secondary companion, which we refer to as the ring plane. The rings are composed of individual particles that orbit the secondary companion in Keplerian orbits, assumed circular. These particles scatter light out of any incident beam and in aggregate are approximated by a smooth screen with an optical transmission of $\tau(r)$ that varies as a function of radial distance r from the centre of the secondary companion. The rings are assumed to be azimuthally symmetric and the inclination of the ring plane as seen from the Earth is i_{disk} (with 0° being face-on) and

the projected angle between the normal of the secondary companion’s orbit and the normal of the ring plane is ϕ_{disk} . The obliquity ε of the ring plane is related to these two angles by:

$$\cos \varepsilon = \sin i_{\text{disk}} \cos \phi_{\text{disk}}$$

The rings are assumed to be considerably thinner than their diameter i.e. a “thin ring” approximation. In Saturn’s ring system, thicknesses from tens of metres down to an instrument resolved limit of tens of centimetres (Tiscareno 2013) have been observed. Pole on, the rings form a concentric set of circles centered on the secondary companion. The light curve of a *point source* passing behind the ring structure along an arbitrary chord is therefore symmetric in time about the point of closest approach of the projected star position to the companion. What may not be so obvious is that a thin ring system tilted at an arbitrary inclination will *also* produce a symmetric light curve, regardless of the chord chosen. This can be seen when one considers that a set of concentric ellipses can be transformed into a set of concentric circles by a single shear transformation whose shear axis is parallel to the chord.

The light curve $I(t)$ of a source with finite angular size (i.e. the stellar disk of the primary) behind a tilted ring system, however, is *not* time symmetric (see Figure 1). For each ring boundary, the gradient of the light curve $g(t)$ is dependent on both the size of the star, and angle between the local tangent of the ring edge and the direction of motion. Ring structures smaller than that of the stellar diameter are smeared out by the resultant convolution with the stellar disk, resulting in a characteristic timescale defined by the time taken for the stellar disk to cross its own diameter $t_\star = 2R_\star/v$.

The track of the star on the projected ring plane has its closest approach at time t_b with an impact parameter of b , along with the ring orientation defined by i_{disk} and ϕ_{disk} . i_{disk} is the inclination of the plane of the rings to the plane of the sky. ϕ_{disk} is the rotation of the ring system in the plane of the sky in an anticlockwise direction. These four parameters uniquely define the relationship between epoch of observation t and ring radius r . We model an azimuthally symmetric ring of radius r seen in projection by an ellipse with the secondary companion at the origin with a semi-major axis r and semi-minor axis $r \cos i$. The semi-major axis of the ellipse is rotated anticlockwise from the x-axis by an angle ϕ . The parametric equation for a projected ring is then:

$$x(p) = r(\cos p \cos \phi_{\text{disk}} - \sin p \cos i_{\text{disk}} \sin \phi_{\text{disk}})$$

$$y(p) = r(\cos p \sin \phi_{\text{disk}} + \sin p \cos i_{\text{disk}} \cos \phi_{\text{disk}})$$

where x and y are coordinates on the ring at radius r at a given value of the parametric variable p that has a value from 0 to 2π radians.

The star moves along a line parallel to the x-axis:

$$\begin{aligned} x_\star &= v(t - t_b) \\ y_\star &= b \end{aligned}$$

In addition to the time of closest projected approach of the star to the secondary companion, there are two other significant epochs - the epoch when the stellar motion is

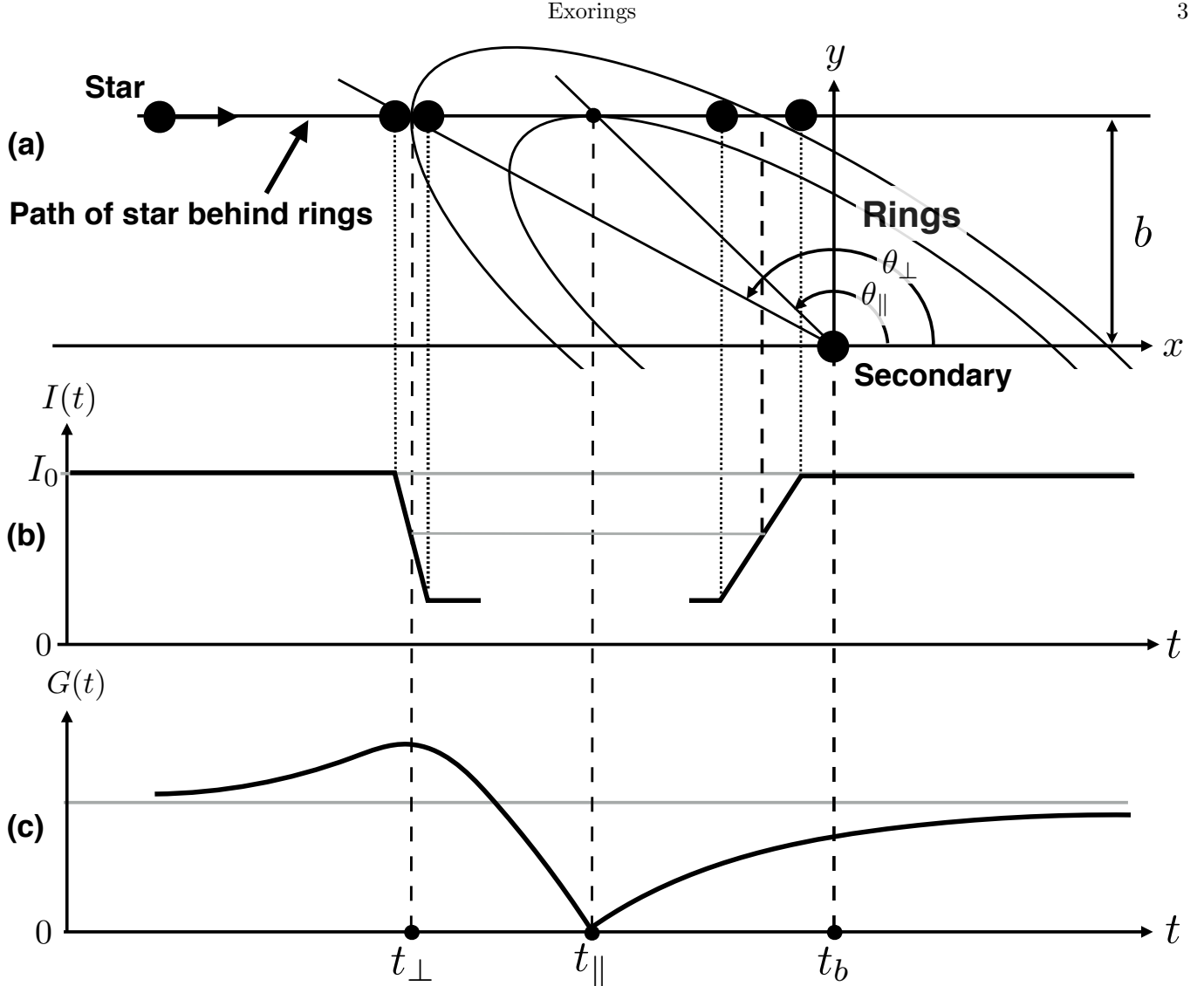


FIG. 1.— The geometry of the ring model. Panel (a) shows a ring system inclined at an angle of i_{disk} and rotated from the line of relative velocity by ϕ_{disk} . The star passes behind the ring system with impact parameter b at time t_b . Panel (b) shows the resultant light curve $I(t)$ of the star as a function of time, demonstrating how the local ring tangent convolved with the finite sized disk of the star produces light curves with different local slopes. Panel (c) highlights the three significant epochs in the rate of change of ring radius r ; t_b at closest projected separation of the star and the secondary, t_{\perp} where the ring tangent is perpendicular to the direction of stellar motion, and t_{\parallel} where stellar motion is tangent to the ring. t_{\parallel} also marks where the stellar path touches the smallest ring radius.

perpendicular to the ring-projected ellipse t_{\perp} , and the epoch t_{\parallel} when the stellar motion is tangential to the ring-projected ellipse.

To find where the tangent of the ring is perpendicular to the y-axis, we see where $dx/dp = 0$. The result is then:

$$\tan p_{\perp} = -\cos i_{disk} \tan \phi_{disk}$$

Since nested rings only differ in a single scale factor centered on the origin, the loci of all perpendicular tangents lie on a straight line passing through the origin, i.e. the geometric centre of the rings. The angle θ_{\perp} can be calculated by substitution:

$$\tan \theta_{\perp} = \frac{y(p_{\perp})}{x(p_{\perp})}$$

A similar derivation gives the angle for the line passing through the loci of all parallel tangents, θ_{\parallel} :

$$\tan p_{\parallel} = (\cos i_{disk} \tan \phi_{disk})^{-1}$$

and

$$\tan \theta_{\parallel} = \frac{y(p_{\parallel})}{x(p_{\parallel})}$$

Finally, for distances where the star/secondary companion distance is much larger than the impact parameter (i.e where x tends to very large values with $y = 0$) the gradient dy/dx tends towards an asymptote defined by:

$$\tan \theta_{y=0} = \left. \frac{dy}{dx} \right|_{y=0} = \frac{2(1 + \cot^2 \phi_{disk} \cos^2 i_{disk})}{\sin 2\phi_{disk}}$$

These three regimes are shown in the lower panel of Figure 1 as the time of largest gradient, the gradient

touching at zero, and the asymptotic gradient at large positive and negative values along the x-axis.

A simple ring model is uniquely defined with four numbers - the orientation of the ring system (the inclination and obliquity), the impact parameter b and the epoch of closest projected approach to the secondary companion t_b . The transmitted intensity of light through a ring at radius r with $\tau(r)$ is:

$$I(r) = I_0 e^{-\tau(r)}$$

Since we do not know if the rings are a single thin screen of particles or are optically thick, we do not correct τ for the inclination of the ring system.

The greatest uncertainty in the model fitting is the diameter of the star. We therefore express the size of the rings in units of time, converting back to linear sizes at the end of the modeling. With an assumed stellar size and relative velocity, the system can be converted back into units of length by multiplying by v . A light curve model for a given star is produced with the diameter of the star, its relative velocity with respect to the secondary companion, the limb darkening parameter, the orientation and the radial transmission of the ring system.

3. THE LIGHT CURVE OF J1407

The complex light curve of J1407 was first discussed in Mamajek et al. (2012), where intensity fluctuations of up to 95% were seen over a 56 day period in April and May 2007 towards this young (~ 16 Myr) K5 pre-main sequence star in photometry taken as part of the SuperWASP Survey (Pollacco et al. 2006; Butters et al. 2010). After ruling out other simpler astrophysical explanations, Mamajek et al. (2012) concluded that the light curve was due to the transit of a giant ring system orbiting an unseen secondary companion, and that this ring system was considerably larger than the diameter of the central star. The star was simultaneously observed by three of the eight cameras in the SuperWASP South array, and due to its location in the corner of the field of view of these three cameras, there is a clear systematic offset of 0.3 magnitudes seen between the cameras in the standard data reduction photometry. A dedicated reprocessing of all the raw photometric data successfully removes both the systematic offsets seen in the light curves and also the much smaller amplitude stellar variability (van Werkhoven et al. 2014). We use the cleaned photometric data (van Werkhoven et al. 2014) as the input for our ring fitting model. The observations over the 54 day period are not continuous but are interrupted by the diurnal cycle and cloud cover at the observing site, resulting in a completeness of 11.3%.

Fitting is performed in a two step process - we first constrain the orientation of the ring system using the gradients measured from the light curve (Section 3.1), and then use these parameters to generate a model of the ring transmission as a function of radius from the secondary companion (Section 3.2).

The angular diameter of the star is $65.2 \pm 9.3 \mu\text{arcsec}$, based on a distance $d = 133 \pm 12$ pc and radius of $0.99 \pm 0.11 R_\odot$ (van Werkhoven et al. 2014; Kenworthy et al. 2015). Treating a transiting ring as a semi-infinite knife edge, and assuming a point source behind the rings, the angular separation between the geometric edge of the ring shadow and the first diffraction maximum is

$1.22\sqrt{\lambda}/2d$, giving an angular fringe separation at 62 ± 4 nanoarcsec, about 1000 times smaller than the angular diameter of the star. Using geometric shadows is therefore a valid approximation for the model.

3.1. Fitting the ring orientation using light curve gradients

For a given set of ring orientation parameters $i_{\text{disk}}, \phi_{\text{disk}}, b, t_b$, we can determine the radial distances of the rings from the secondary companion (i.e. the ring radius) at any epoch, $r(t) = f(i_{\text{disk}}, \phi_{\text{disk}}, b, t_b, t)$, and also determine $dr(t)/dt$. The transmission of the disk as a function of r is given by $\tau(r)$. Together with a model of the stellar disk that includes limb darkening (see van Werkhoven et al. 2014) and the functional form of $\tau(r)$, we can calculate the light curve of a ring system model for any epoch. In practice, we calculate a grid of values of r for the track of the star behind the ring system, with a spatial resolution set by the diameter of the star. The transmission $I(r)$ is calculated for all points in the grid along the track. This grid of flux values is then convolved with a model of the stellar disk, and the line of pixels along the impact parameter b then represents the measured flux $I(t)$. We use 25 pixels across the diameter of the star to sample the limb darkening and stellar disk.

The measured flux $I(t)$ of J1407 can be closely approximated as a sequence of straight lines of different gradients (see van Werkhoven et al. 2014, for details). We interpret these straight line light curves as a ring edge (between two rings with different values of transmission) passing across the disk of the star. When the slope of the light curve changes, this represents a ring edge either starting or finishing its transit of the stellar disk. The measured gradients of straight line fits to the J1407 light curve are shown as the black circles in Figure 3. We assume that all the rings have well defined edges and have a constant transmission across the width of the ring (with some assumed constant τ) - see Figure 2.

To understand our ring orientation algorithm, consider a ring system made up of alternately transparent and opaque rings whose radial width would allow complete obscuration or transmission of the stellar disk. The transmitted intensity goes from $I = I_0$ to $I = 0$ and vice versa at a rate determined by the ring velocity v and the local tangent of the ring to the line of stellar motion, defined as parallel to the x-axis in our model. If the gradient of the light curve is measured close to the midpoint of the transit of a ring edge, and this quantity is plotted as a function of time, the result is the black curve in Figure 3.

Defining the angle between the tangent of the ring at point (x_*, y_*) to the x-axis as θ (see Figure 2):

$$\tan \theta = dy/dx$$

The area swept out by a straight edge in time dt across a stellar disk with no limb darkening is equal to $2R_*s$ where $s = vdt \sin \theta$. Defining the transmission $T_n = I_n/I_0 = \exp(-\tau_n)$, the change in intensity dI is simply the change in transmission from T_1 to T_2 over the area $2R_*v \sin \theta dt$, so the rate of change of intensity is:

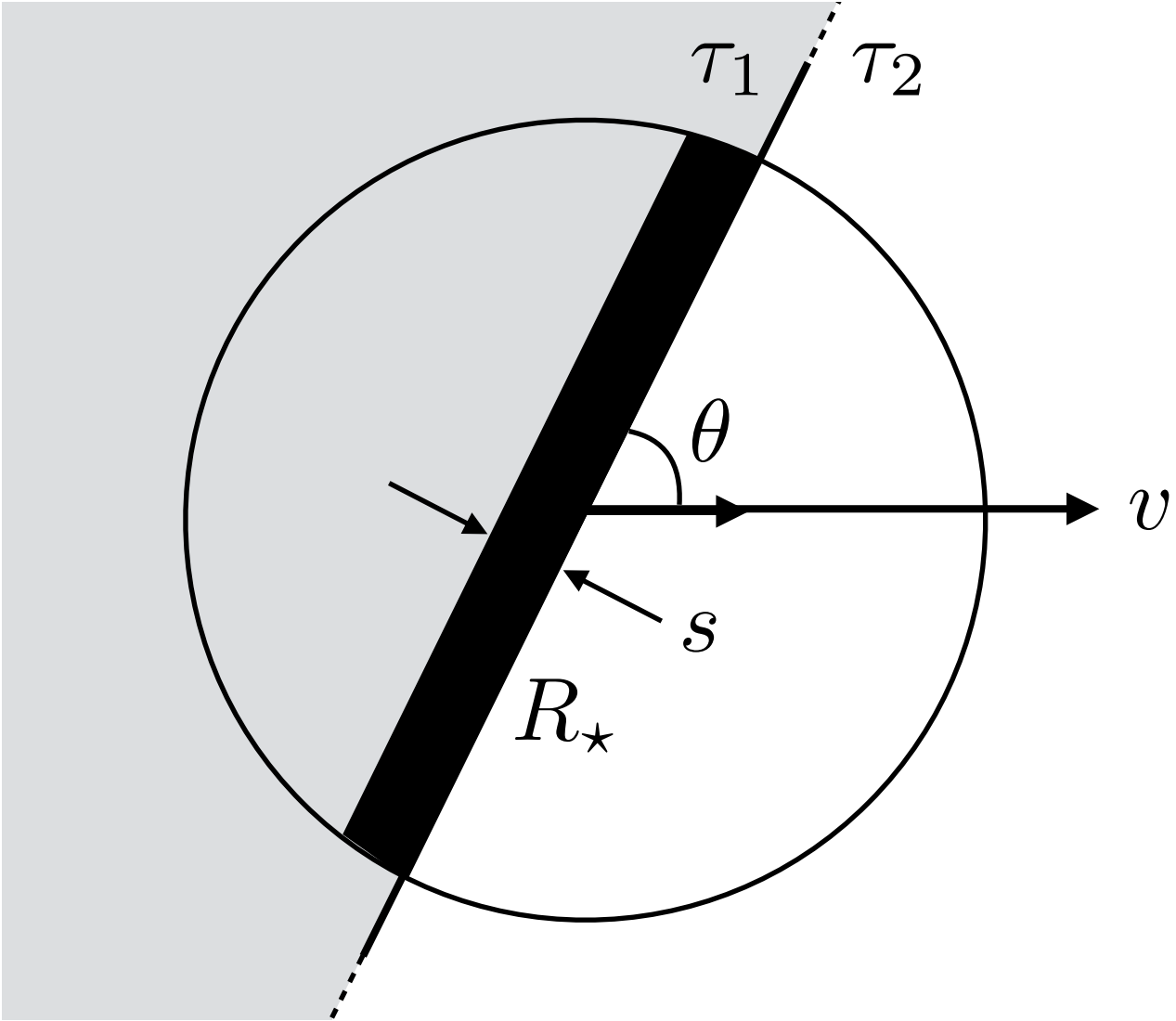


FIG. 2.— Geometry of a ring edge crossing a stellar disk of uniform intensity. The stellar disk is of uniform illumination with radius R_* and we do not show limb darkening in this example. The ring edge moves at a velocity v across the disk. The ring edge is at an angle θ to the direction of motion v . The black strip has a width of s . The two rings have absorption coefficients of τ_1 and τ_2 .

model point. If we define $\delta_t = G(t) - g(t)$, then our cost function Δ is:

$$g(t) = \frac{dI(t)}{dt} = (T_1 - T_2)G(t) = (T_1 - T_2) \frac{2v \sin \theta}{\pi R_*} \left(\frac{12 - 12u + 3\pi u}{12 - 4u} \right) \quad (1)$$

The limb darkening of the star is parameterised by $u = 0.8(5)$ for J1407 (Claret & Bloemen 2011).

The function $G(t)$ represents the maximum flux change possible between a fully transparent and fully opaque ring. For rings that have intermediate values of transmission, the resultant light gradients will lie underneath this black curve, and so the curve represents an upper bound on the light gradient for a given ring orientation. Since we do not know $\tau(r)$, we can use $G(t)$ as an upper limit and we search for ring orientations that have all measured gradients lie underneath this curve.

We have n measurements of the light curve gradient $g(t)$ at time t . The model gradient $G(t)$ is calculated from Equation 1, where θ is a function of i_{disk} , ϕ_{disk} , b , t_b , t . We calculate a cost function that minimises the difference between the model and measured gradients, and penalizes heavily if the measured point goes above the

$$\Delta = \sum_{t=1}^n \begin{cases} \delta_t & \text{if } \delta_t > 0 \\ -50 * \delta_t & \text{otherwise} \end{cases}$$

The factor of 50 used in the above equation reflects the error of 2% on the measured light curve gradients, and prevents fitting algorithms from oscillating near local minima. We use an Amoeba simplex algorithm (Press et al. 1992) to solve for the four free parameters. The resulting behaviour of the cost function is to bring down the model curve $G(t)$ so that at least two measured gradient points from $g(t)$ lie on $G(t)$, which may not be necessarily correct if the data is sparse and the measured slopes do not sample the largest gradient of $G(t)$ at t_{\perp} . In the case of J1407, the largest observed gradient is during MJD 54220, and the complete set of parameters for the disk geometry is listed in Table 1. It is highly probable that this is the largest gradient in the ring system since the secondary companion velocity derived from this

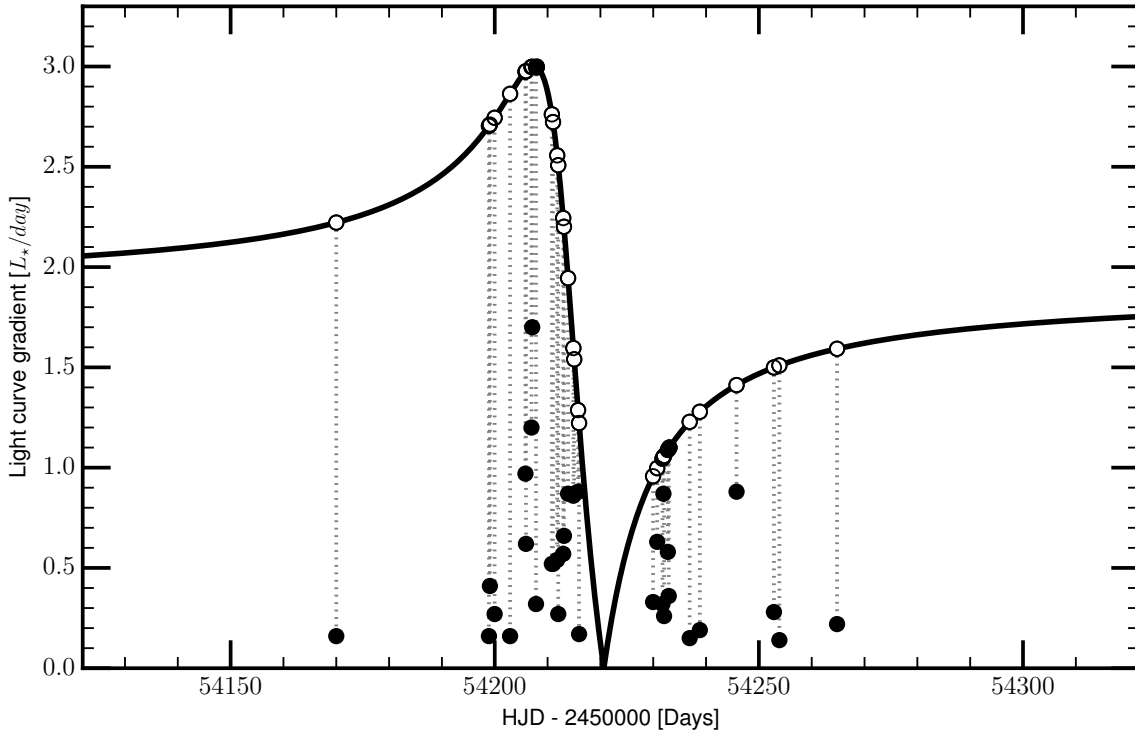


FIG. 3.— The measured gradients in the light curve of J1407 plotted as a function of MJD of observation. The line shows the maximum allowed gradient of the light curve $G(t)$ for a given set of disk parameters t_{\parallel} , t_{\perp} , i_{disk} and ϕ_{disk} . Dotted lines connect the black circle measured values to the maximum allowed open circle theoretical maximum values on the black line.

TABLE 1
DISK MODEL PARAMETERS

| Model | b (d) | t_b (d) | i_{disk} (deg) | ϕ_{disk} (deg) | t_{\parallel} (d) | v km.s ⁻¹ |
|-------|------------|--------------|---------------------|------------------------|------------------------|---------------------------|
| 1 | 3.92 | 54225.46 | 70.0 | 166.1 | 54220.65 | 33.0 |

gradient presents a challenge to the orbital dynamics for rings (see [van Werkhoven et al. 2014](#); [Kenworthy et al. 2015](#), for a detained discussion). We therefore introduce an additional cost function that fixes the midpoint of the eclipse light curve t_{\perp} to a user defined value, so that we can explore different ring geometries that still produce reasonable cost functions.

The minimum velocity required to cross a limb-darkened star is derived in [van Werkhoven et al. \(2014\)](#), and for the case of J1407, Equation 12 gives a relative velocity of 33km.s^{-1} for $R_{\star} = 0.99R_{\odot}$ and $\dot{L}_{max} = 3.1L_{\star}/\text{day}$. We adopt these values for our model.

3.2. Fitting the ring structure

The ring radius $r(t)$ can be calculated with values for i_{disk} , ϕ_{disk} , b , t_b estimated from the disk fitting procedure of the previous section. We now look for the ring transmission as a function of radius by using our model of $r(t)$, the stellar radius and limb darkening profile of J1407, and an estimate of the transverse velocity v . We adopt the limb darkening profile and parameters of [van Werkhoven et al. \(2014\)](#) and a stellar radius of $0.99R_{\odot}$ ([Kenworthy et al. 2015](#)). The number of ring edges in the light curve

are estimated by counting the number of slope changes identified in the light curve and indirectly implied by the change of the light curve during daylight hours. At least 24 ring edges are required for the number of gradient changes detected in the J1407 data ([van Werkhoven et al. 2014](#)), but given the sparseness of the photometric coverage this number is almost certainly higher.

Using the derived ring geometry parameters, the absolute value of the time since the closest approach of the secondary companion, $\text{abs}(t - t_{\parallel})$, is used as the origin for a graph that displays the observed light curve, the model light curve, and the difference of these two curves. Displaying the data and model in this way allows a direct visual comparison between the ingress and the egress of the star about the time of closest approach of the secondary companion t_{\parallel} . In the limiting case of a point-like background source, the ingress light curve and egress light curve are identical for azimuthally symmetric ring systems. The finite diameter of the star breaks this degeneracy and so the ingress and egress light curve for a given ring edge radius are not identical. We generate an initial estimate of $\tau(r)$ using a GUI written in the Python programming language. This is defined as:

$$\tau(r) = \tau_n \text{ for } r_{n-1} < r < r_n \text{ with } r_0 = 0 \text{ and } n = 1 \text{ to } N_{rings} \quad (2)$$

Ring edges and transmission values are interactively added, moved and deleted as appropriate and the ring model $I(t)$ is generated after each successive operation. A visual inspection of the model light curve and its com-

TABLE 2
TABLE OF RING PARAMETERS

| Ring Outer Edge Radius (10^6 km) | Tau |
|--|------|
| 30.8 | 4.65 |
| 31.3 | 0.93 |
| 32.5 | 2.18 |
| 33.0 | 0.52 |
| 34.0 | 1.47 |
| 35.4 | 3.61 |
| 36.2 | 1.01 |
| 37.4 | 0.24 |
| 38.0 | 1.07 |
| 39.1 | 0.21 |
| 40.6 | 0.69 |
| 42.3 | 0.40 |
| 42.6 | 1.01 |
| 43.5 | 0.37 |
| 46.6 | 0.72 |
| 48.0 | 1.53 |
| 49.5 | 0.38 |
| 50.4 | 2.66 |
| 51.2 | 0.03 |
| 51.7 | 1.54 |
| 52.9 | 0.80 |
| 53.5 | 0.00 |
| 53.9 | 2.94 |
| 55.3 | 0.70 |
| 57.2 | 0.30 |
| 59.2 | 0.59 |
| 61.2 | 0.00 |
| 63.0 | 0.50 |
| 65.5 | 0.21 |
| 66.7 | 0.11 |
| 68.9 | 0.12 |
| 75.4 | 0.08 |
| 78.5 | 0.25 |
| 83.0 | 0.06 |
| 90.2 | 0.52 |

parison to the data is carried out, and when the minimum number of rings are added to the model, the ring transmission values are optimized using a minimum least squares fit to the data and Amoeba simplex algorithm.

There are 16489 photometric data points covering the 2007 observing season of J1407 (MJD 54131.96 to 54306.72). The data of J1407 does not show significant changes in flux photometry over the timescale of 30 minutes, and so to speed up the interactive fitting, the photometric data is re-binned in 0.02 day (32 minute) intervals with error estimates calculated from the r.m.s. of the photometric data points within each bin. Bins containing less than three photometric points are discarded, resulting in a data series of 985 points. The photometric data is sparse (the binned data covers 11.3% of the total 2007 season), and so no unique solutions for the disk geometry and $\tau(r)$ are found.²

In Figures 4 and 5 we present one possible ring solution (listed as Model 1 in Table 1) to the J1407 photometric data, where the central eclipse is set at $t_b = 54220.65$ MJD.

4. INTERPRETING THE J1407B MODEL

By visual examination there is a clear decrease and subsequent increase in the transmission of J1407 flux

² When the light curve is folded at time of closest approach, the coverage approximately doubles to 20%. This implies that there are at least $24/0.2 \approx 120$ ring edges in the J1407b system.

with a minimum around MJD 54220. Using photometry averaged in 24 hour bins, a ring model with four broad rings is consistent with data on these timescales (Majek et al. 2012). On hourly timescales, the large flux variations are consistent with sharp edged rings crossing over the unresolved stellar disk. We do not find an azimuthally symmetric ring model fit that is consistent with all the photometric data at these timescales. Due to the incomplete photometric coverage, there are several models that fit with similar χ^2 values to the data. In all of these cases, we see the presence of rapid fluctuations in the ring transmission both as a function of time and as a function of radial separation from the secondary companion.

There are clear gaps in all the ring model solutions explored. Gaps in the rings of Solar system giant planets are either caused directly by the gravitational clearing of a satellite or indirectly by a Lindblad resonance due to a satellite on a larger orbit. The J1407 ring system is larger than its Roche limit for the secondary companion. A search for the secondary companion is detailed in Kenworthy et al. (2015), and the constraints from null detections in a variety of methods result in a most probable mass and orbital period for the secondary companion. These orbital parameters are summarised in Table 3. We take the most probable mass and period for the moderate range of eccentricities with mass $23.8M_{Jup}$ and orbital period 13.3 yr, although we note that the period could be as short as 10 years and the mass can be greater than $80 M_{Jup}$, but mass this is considered highly unlikely with a probability of less than 1.2%. Gaps in the ring system are either seen directly as the photometric flux from J1407 returning to full transmission during the eclipse, or indirectly as a fit of the model to intermediate transmission photometric gradients. One ring gap with photometry is at HJD 54210, seen during the ingress of J1407 behind the ring system. The corresponding radius for this gap in the disk is seen from 59 million km to 63 million km (indicated in Figure 6), corresponding to an orbital period P_{sat} of:

$$P_{sat} = 1.7 \text{ yr} \left(\frac{M_{J1407b}}{23.8M_{Jup}} \right)^{-1/2}$$

If we assume that the gap is equal to the diameter of the Hill sphere of a satellite orbiting around the secondary companion and clearing out the ring, then an upper mass for a satellite can be calculated from:

$$m_{sat} \approx 3M_b \left(\frac{d_{hill}}{2a} \right)^3 = 0.8M_{\oplus} \left(\frac{M_{J1407b}}{23.8M_{Jup}} \right)$$

For the case of $23.8M_{Jup}$ this corresponds to a satellite mass of $0.8M_{\oplus}$ and an orbital period of 1.7 yr.

The ring transmission at smaller radii shows structures that are analogous to the Kirkwood gaps in the Solar System, where the smooth radial distribution of asteroids is interrupted by perturbations due to period resonances with Jupiter. In the case of the largest ring the Solar system around Saturn, the Phoebe ring is not coplanar with the other rings (Verbiscer et al. 2009) but lies in the plane of Saturn's orbit. This is due to the dominance of solar perturbations over the gravitational perturbation

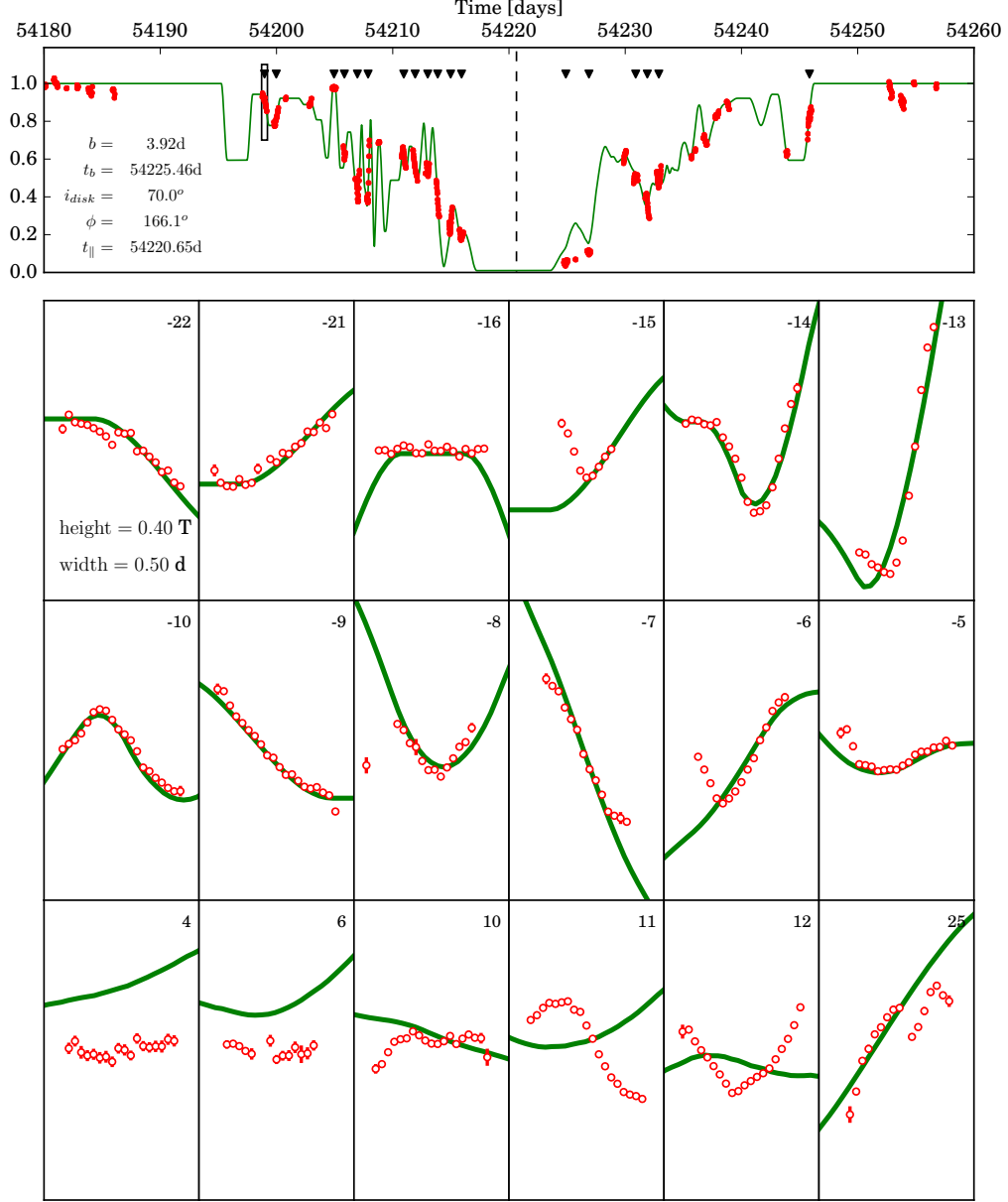


FIG. 4.— Photometry of J1407. The upper panel shows the light curve of J1407 as the red points with associate error bars. The green curve is the model fit for Model 1, with $t_{\parallel} = 54220.65$ d (indicated with the vertical dashed line) and $v = 33 \text{ km.s}^{-1}$. For the nights indicated with the inverted triangles, the photometry and model fit is enlarged into the panels below. Each panel has a width of 0.5 days and a height of 0.4 in transmission. The number in the top right hand corner represents the number of days from t_{\parallel} .

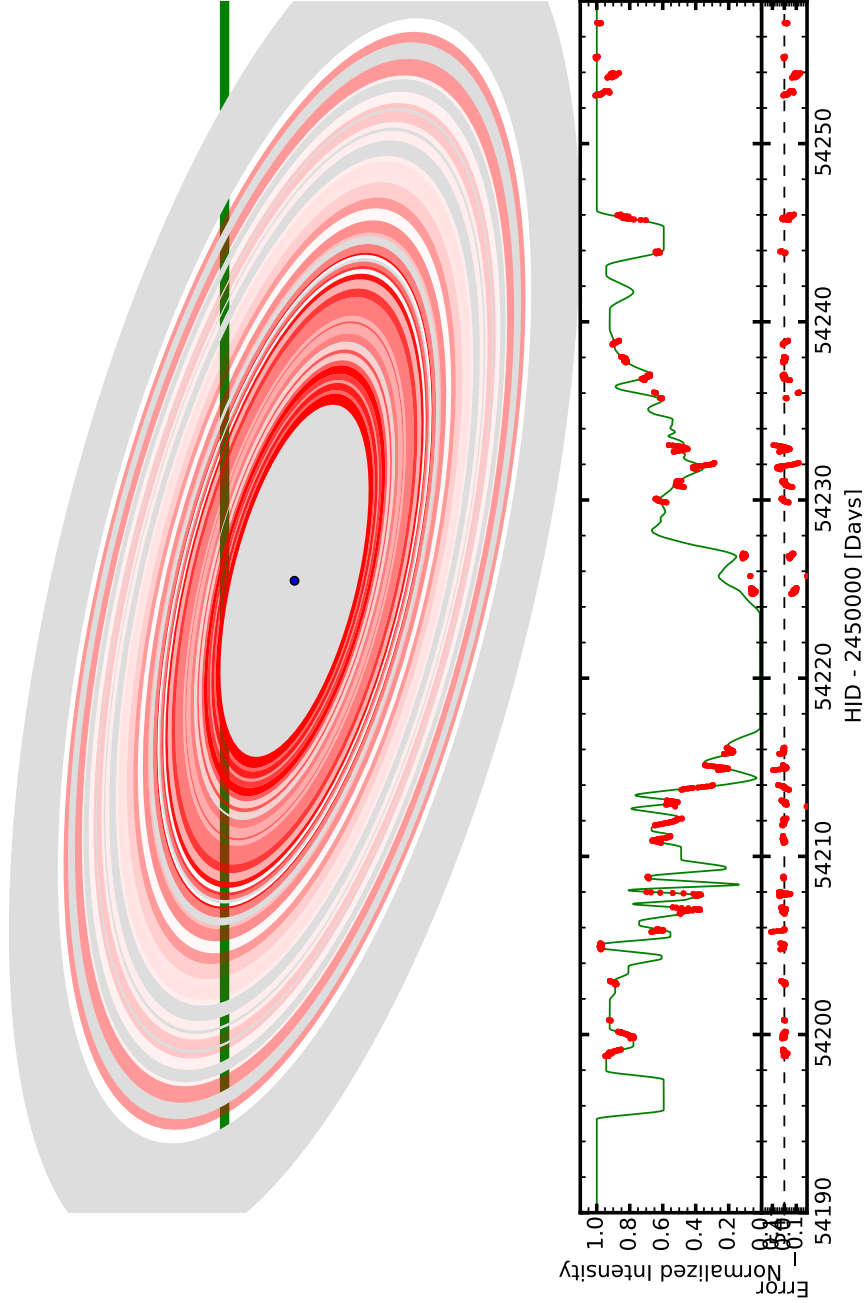


FIG. 5.— Model ring fit to J1407 data. The image of the ring system around J1407b is shown as a series of nested red rings. The intensity of the colour corresponds to the transmission of the ring. The green line shows the path and diameter of the star J1407 behind the ring system. The grey rings denote where no photometric data constrain the model fit. The lower graph shows the model transmitted intensity $I(t)$ as a function of HJD. The red points are the binned measured flux from J1407 normalised to unity outside the eclipse. Error bars in the photometry are shown as vertical red bars.

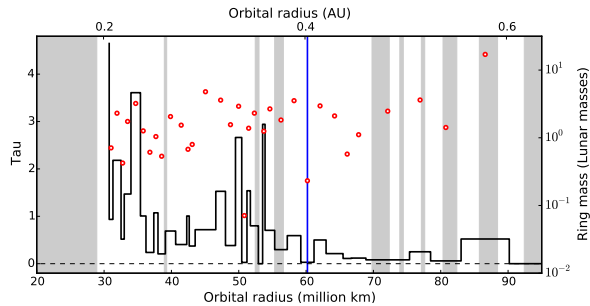


FIG. 6.— The transmission of the ring model as a function of radius. The grey regions indicate where there is no photometry to constrain the model. The blue line indicates the ring gap seen at 61 million km. Red dots indicate the estimated mass of each ring assuming a mass surface density of $\sim 50 \text{ g cm}^{-2}$.

TABLE 3
TABLE OF J1407B ORBITAL PARAMETERS (FROM
KENWORTHY ET AL. 2015)

| Orbital Eccentricity | $0.7 < e < 0.9$ | $0.7 < e < 0.8$ |
|---------------------------------------|-----------------|-----------------|
| Probable period \bar{P} (yr) | 27.5 | 13.3 |
| Probable mass \bar{M} (M_{Jup}) | 14.0 | 23.8 |

caused by the J_2 contribution of Saturn’s gravitational field. The planet β Pictoris b was recently shown to have a rotation period of ~ 8 hours (Snellen et al. 2014), faster than that of the other gas giants in the Solar system. The β Pictoris system also has an age of 22 Myr (Mamajek & Bell 2014), similar to the J1407 system and implying that a low mass companion could have a similar fast rotation period, larger oblateness resulting in a larger J_2 contribution, holding ring structures in the equatorial plane out to larger radii.

4.1. Notable timescales in the giant exoring model

There are two additional timescales that are worth noting in this giant exoring model. At the time of t_{\parallel} , the star is close to stationary in $r(t)$ and is moving tangentially to the ring at radius $r(t_{\parallel})$. There is therefore a time interval Δt_1 where the star is sensitive to variations in the azimuthal structure around radius $r(t_{\parallel})$. The length of time for this interaction is approximately the length of time it takes for the projected disk radius to change by the diameter of the star, i.e. where:

$$r(t_{\parallel}) + (R_*/\cos i_{disk}) = r(t_{\parallel} + \Delta t_1)$$

This timescale for the J1407 exoring system is approximately 1 day around t_{\parallel} . We cannot examine the J1407b data for Δt_1 as there is no recorded photometry within 3 days of t_{\parallel} .

The second timescale relates to ring material orbiting around the secondary companion and the duration of the disk transit. If the secondary companion is large and the impact parameter b small enough, there will be a parcel of ring material that will transit in front of the star at least twice. The orbital motion of ring material about the secondary companion, combined with the orbital motion of the secondary companion about the primary star will result in two epochs symmetric about t_{\parallel} , where the measured transmission will be of the same parcel of ring

material. Tests for ring illumination geometry and dust scattering can then be carried out, to name one possibility for this. The timescale for J1407 is less than 4 days, with a more specific number dependent on disk geometry and secondary mass of the companion.

5. THE ORBIT OF J1407B

Only one eclipse of J1407 is seen in the publically available photometric data, and so we do not know the orbital period of J1407b or even if it is bound to J1407 in a closed orbit³. We explore two hypotheses for the motion of the ring system relative to the star J1407: (i) the ring system is unbound to J1407 and is a free-floating planet with a ring system and (ii) J1407b is in a bound and closed orbit about J1407. Investigations into the latter case are detailed in van Werkhoven et al. (2014) and Kenworthy et al. (2015) respectively.

One estimate of the transverse ring system velocity is calculated from the diameter of the star J1407 and the steepest light curve gradient seen in the photometric light curve data. Assuming a sharp-edged opaque ring crossing the disk of the star with the ring edge perpendicular to the direction of motion, a minimum velocity of 33 km.s^{-1} is derived (Kenworthy et al. 2015). Combined with the duration of the eclipses, an estimate of the size of the ring system can be made. It is this derived transverse velocity and associated ring system size that forms our central issue with the nature of the system.

5.1. The ring system is an unbound object

We consider if the ring system is on an unbound trajectory with a tangential velocity of at least 33 km.s^{-1} . The May 2007 eclipse is therefore a single event that will not be repeated again with J1407. Our derived ring model is consistent with the data, yielding a diameter of 1.2 AU for the ring system. We consider the unbound hypothesis as exceptionally unlikely, for two reasons:

(1) The mean projected separation between stars in the field is $\approx 10^3 \text{ AU}$. The probability that a 1 AU scale object produces an eclipse within the lifetime of Super-WASP is exceptionally small.

(2) J1407b is substellar and almost certainly planetary mass (Kenworthy et al. 2015). The estimated size of the ring system is two orders of magnitude larger than the Roche limit for the central substellar mass, and so the rings outside the Roche limit are expected to accrete into satellites on timescales shorter than Gigayears. This implies that the ring system is considerably younger than stars seen in the field.

Direct imaging limits reported in Kenworthy et al. (2015) constrain such a free-floating object to be $8M_{Jup}$, assuming an age of 16 Myr and BT-SETTL models (Allard et al. 2012). We conclude that the ring system is bound to J1407 in a closed orbit.

5.2. J1407b is on a bound orbit

In Kenworthy et al. (2015) a search for J1407b is carried out using photometry, radial velocity measurements of J1407, direct and interferometric techniques. The companion is not detected, but upper limits from

³ By using the name J1407b for the eclipsing object, we are implicitly assuming that the ring system is bound to J1407 for the reasons expanded on later in this section.

these observations constrain the possible orbital period and mass of J1407b. A circular orbit for J1407b would mean that any ring system would not be subject to gravitational perturbations due to the orbit of J1407b, and so appears preferable for ring stability. Transverse velocities derived from the light curve gradients, however, strongly rule out long orbital periods, but the lack of a second primary eclipse in time-series photometry rules out short orbital periods. A circular orbit is possible if the rings are themselves clumpy in nature and the clump orbital motion vectorially adds to the J1407b orbital motion (van Werkhoven et al. (2014)), but this again requires a series of coincidences to occur to generate a large gradient at the appropriate epochs.

An elliptical orbit with the eclipse coincident with periastron passage of J1407b can provide the transverse velocity required for the ring model. Constraints presented in Kenworthy et al. (2015) suggest a minimum eccentricity of 0.7 and a minimum period of 10 years. The longest period is unconstrained in this model, as very highly eccentric orbits are possible with the long axis pointing towards Earth, but the probability of such a precise alignment becomes increasingly unlikely. Truncating the eccentricity to be between 0.7 and 0.8 gives a probable mass of $24 M_{Jup}$ and probable period of 13.3 years. One conclusion with these eccentric orbits is that the ring system is within the Hill sphere for most of its orbit, but at periastron the Hill sphere shrinks down below the size of the outermost rings, providing a challenge for investigations into the stability of this ring system.

6. CONCLUSIONS

We interpret the 56 day J1407 light curve event centered on UT 30 April 2007 as being due to a highly structured ring system surrounding an unseen secondary companion, supporting the conclusions in Mamajek et al. (2012); van Werkhoven et al. (2014); Kenworthy et al. (2015). Using the gradients in the light curve generated by the finite size of the primary star, we solve for the geometry and impact parameter of the secondary companion and ring system. The size of the ring system is considerably larger than the Roche radius for the secondary companion, and fills a significant fraction of the Hill radius. This implies that this structure is in a transitional state, with the rings at large radii undergoing accretion to form exosatellites orbiting the secondary companion. The rapid variation in ring density as a function of radius implies dynamical clearing processes that keep material out of the ring plane. Two such processes are (i) the formation of exomoons that are gravitationally clearing out these gaps, such as those sculpting the A-ring gaps in Saturn, and (ii) the presence of Lindblad resonances, caused by the presence of unseen exosatellites at larger radii. For a secondary companion mass of $28 M_{Jup}$, we interpret one of the most well-defined ring gaps at 61 million km with a width of 4 million km to be cleared by a satellite with an upper mass of $< 0.8 M_{\oplus}$. This satellite would have an orbital period of ~ 2 years in the ring system about J1407b.

We estimate the mass of the individual rings by assuming a dust opacity of $\kappa \sim 0.02 \text{ cm}^2 \text{ g}^{-1}$ for unity optical depth, as assumed in Mamajek et al. (2012) for their estimate. The mass of each model ring is calculated without any correction for the projected inclination of the rings,

and is then plotted as the open circles in Figure 6. The mass of the rings is dependent on the orbital parameters of J1407b, the effective dust opacity in the rings, the detailed dust size distribution and the unknown ring structure where there is no photometric constraint. In the regions of no photometry, the ring structure is extended with the same optical properties at that at the closest known edge. The order of magnitude estimate for the total mass of the rings is $\sim 100 M_{Moon}$, close to the mass of the Earth. The ratio of the mass of the densest rings around Saturn (the B ring system) to the largest satellite, Titan, is approximately 1/4000. A large fraction of the mass is therefore accreted in the satellites. It is interesting to note that the satellite in J1407b has a similar mass (to an order of magnitude) as the rings, implying that further accretion into satellites is ongoing. For the cases where there are significant gaps in the photometric coverage or there is a window function imposed by the diurnal cycle, degeneracies appear in the fitted exoring models. Photometric data that continuously samples the eclipse light curve can completely solve the geometry of the exoring system.

Ring systems are thought to occur around other exoplanets, although none have been confirmed. Fomalhaut b is a co-moving companion to the nearby 400 Myr old star, moving on an eccentric orbit (Kalas et al. 2013; Mamajek 2012). A large ring system around the planet is thought to cause the anomalously bright flux seen in optical images. The orbit for β Pictoris b is close to edge on (Nielsen et al. 2014), indicating that it might transit its parent star. Anomalous photometry of β Pictoris in 1981 (Lecavelier Des Etangs et al. 1995) has also been attributed to an extended system of material surrounding the planet, and the anomalous photometry extends over 30 days, implying that there is material extending out to 0.1 of the Hill radius of the planet. This could plausibly be caused by a giant ring system transiting β Pictoris, similar to the ring system about J1407b.

With simple assumptions on ring geometry and the ring plane orientation, this ring model reproduces many but not all of the nightly photometric light curves. These discrepancies imply either an error in the determined geometry of the ring plane, and/or the rings are not coplanar. Further modeling with additional degrees of freedom for the rings, such as warping and precession may lead to better fits to the photometric data.

J1407 is currently being monitored both photometrically and spectroscopically for the start of the next transit. A second transit will enable a wide range of exoring science to be carried out, from transmission spectroscopy of the material, through to Doppler tomography that can resolve ring structure and stellar spot structure significantly smaller than that of the diameter of the star. The orbital period of J1407b is on the order of a decade or possibly longer. Searches for other occultation events are now being carried out (Quillen et al. 2014) and searches through archival photographic plates (e.g. DASCH; Grindlay et al. 2012), may well yield several more transiting ring system candidates.

We would like to acknowledge the anonymous referee for their careful reading of our paper and their comments which have improved it. We have used data from the

WASP public archive in this research. The WASP consortium comprises the University of Cambridge, Keele University, University of Leicester, The Open University, The Queen's University Belfast, St. Andrews University,

and the Isaac Newton Group. Funding for WASP comes from the consortium universities and from the UK's Science and Technology Facilities Council. EEM acknowledges NSF award AST-1313029.

Facilities: SuperWASP

REFERENCES

- Allard, F., Homeier, D., & Freytag, B. 2012, *Royal Society of London Philosophical Transactions Series A*, 370, 2765 [5.1]
- Armitage, P. J. 2011, *ARA&A*, 49, 195 [1]
- Barnes, J. W. & Fortney, J. J. 2004, *ApJ*, 616, 1193 [1]
- Braga-Ribas, F., Sicardy, B., Ortiz, J. L., Snodgrass, C., Roques, F., Vieira-Martins, R., Camargo, J. I. B., Assafin, M., Duffard, R., Jehin, E., Pollock, J., Leiva, R., Emilio, M., Machado, D. I., Colazo, C., Lellouch, E., Skottfelt, J., Gillon, M., Ligier, N., Maquet, L., Benedetti-Rossi, G., Gomes, A. R., Kervella, P., Monteiro, H., Sfair, R., El Moutamid, M., Tancredi, G., Spagnotto, J., Maury, A., Morales, N., Gil-Hutton, R., Roland, S., Ceretta, A., Gu, S.-H., Wang, X.-B., Harpsøe, K., Rabus, M., Manfroid, J., Opatov, C., Vanzi, L., Mehret, L., Lorenzini, L., Schneider, E. M., Melia, R., Lecacheux, J., Colas, F., Vachier, F., Widemann, T., Almenares, L., Sandness, R. G., Char, F., Perez, V., Lemos, P., Martinez, N., Jørgensen, U. G., Dominik, M., Roig, F., Reichart, D. E., Lacluyze, A. P., Haislip, J. B., Ivarsen, K. M., Moore, J. P., Frank, N. R., & Lambas, D. G. 2014, *Nature*, 508, 72 [1]
- Butters, O. W., West, R. G., Anderson, D. R., Collier Cameron, A., Clarkson, W. I., Enoch, B., Haswell, C. A., Hellier, C., Horne, K., Joshi, Y., Kane, S. R., Lister, T. A., Maxted, P. F. L., Parley, N., Pollacco, D., Smalley, B., Street, R. A., Todd, I., Wheatley, P. J., & Wilson, D. M. 2010, *A&A*, 520, L10 [1, 3]
- Canup, R. M. & Ward, W. R. 2002, *AJ*, 124, 3404 [1]
- Claret, A. & Bloemen, S. 2011, *A&A*, 529, A75 [3.1]
- Dong, S., Katz, B., Prieto, J. L., Udalski, A., Kozłowski, S., Street, R. A., Bramich, D. M., Tsapras, Y., Hundertmark, M., Snodgrass, C., Horne, K., Dominik, M., & Figuera Jaimes, R. 2014, *ApJ*, 788, 41 [1]
- Dunham, D. W., Dunham, J. B., Binzel, R. P., Evans, D. S., Freuh, M., Henry, G. W., A'Hearn, M. F., Schnurr, R. G., Betts, R., Haynes, H., Orcutt, L., Howell, E., Wasserman, L. H., Nye, R. A., Giclas, H. R., Chapman, C. R., Dietz, R. D., Moncivais, C., Douglass, W. T., Parker, D. C., Beish, J. D., Martin, J. O., Monger, D. R., Hubbard, W. B., Reitsema, H. J., Klemola, A. R., Lee, P. D., McNamara, B. R., Maley, P. D., Manly, P., Markworth, N. L., Nolthenius, R., Swalt, T. D., Smith, J. A., Strother, E. F., Povenmire, H. R., Purrington, R. D., Trenary, C., Schneider, G. H., Schuster, W. J., Moreno, M. A., Guichard, J., Sanchez, G. R., Taylor, G. E., Uggren, A. R., & van Flandern, T. C. 1990, *AJ*, 99, 1636 [1]
- Graczyk, D., Mikolajewski, M., Tomov, T., Kolev, D., & Iliev, I. 2003, *A&A*, 403, 1089 [1]
- Graczyk, D., Soszyński, I., Poleski, R., Pietrzyński, G., Udalski, A., Szymański, M. K., Kubiak, M., Wyrzykowski, L., & Ulaczyk, K. 2011, *Acta Astronomica*, 61, 103 [1]
- Grindlay, J., Tang, S., Los, E., & Servillat, M. 2012, in *IAU Symposium*, Vol. 285, *IAU Symposium*, ed. E. Griffin, R. Hanisch, & R. Seaman, 29–34 [6]
- Guinan, E. F. & Dewar, L. E. 2002, in *Astronomical Society of the Pacific Conference Series*, Vol. 279, *Exotic Stars as Challenges to Evolution*, ed. C. A. Tout & W. van Hamme, 121 [1]
- Hamilton, C. M., Herbst, W., Vrba, F. J., Ibrahimov, M. A., Mundt, R., Bailer-Jones, C. A. L., Filippenko, A. V., Li, W., Béjar, V. J. S., Ábrahám, P., Kun, M., Moór, A., Benkő, J., Csizmadia, S., DePoy, D. L., Pogge, R. W., & Marshall, J. L. 2005, *AJ*, 130, 1896 [1]
- Kalas, P., Graham, J. R., Fitzgerald, M. P., & Clampin, M. 2013, *ApJ*, 775, 56 [6]
- Kenworthy, M. A., Lacour, S., Kraus, A., Triaud, A. H. M. J., Mamajek, E. E., Scott, E. L., Ségransan, D., Ireland, M., Hamsch, F.-J., Reichart, D. E., Haislip, J. B., LaCluyze, A. P., Moore, J. P., & Frank, N. R. 2015, *MNRAS*, 446, 411 [(document), 1, 3, 3.1, 3.2, 4, 3, 5, 5.1, 5.2, 6]
- Kipping, D. M., Bakos, G. Á., Buchhave, L., Nesvorný, D., & Schmitt, A. 2012, *ApJ*, 750, 115 [1]
- Kipping, D. M., Hartman, J., Buchhave, L. A., Schmitt, A. R., Bakos, G. Á., & Nesvorný, D. 2013, *ApJ*, 770, 101 [1]
- Kley, W. & Nelson, R. P. 2012, *ARA&A*, 50, 211 [1]
- Kloppenborg, B., Stencel, R., Monnier, J. D., Schaefer, G., Zhao, M., Baron, F., McAlister, H., ten Brummelaar, T., Che, X., Farrington, C., Pedretti, E., Sallave-Goldfinger, P. J., Sturmann, J., Sturmann, L., Thureau, N., Turner, N., & Carroll, S. M. 2010, *Nature*, 464, 870 [1]
- Lecavelier Des Etangs, A., Deleuil, M., Vidal-Madjar, A., Ferlet, R., Nitschelm, C., Nicolet, B., & Lagrange-Henri, A. M. 1995, *A&A*, 299, 557 [6]
- MacMahon, P. A. 1908, *MNRAS*, 69, 126 [1]
- Magni, G. & Coradini, A. 2004, *Planet. Space Sci.*, 52, 343 [1]
- Mamajek, E. E. 2012, *ApJ*, 754, L20 [6]
- Mamajek, E. E. & Bell, C. P. M. 2014, *ArXiv e-prints* [4]
- Mamajek, E. E., Quillen, A. C., Peca, M. J., Moolekamp, F., Scott, E. L., Kenworthy, M. A., Collier Cameron, A., & Parley, N. R. 2012, *AJ*, 143, 72 [(document), 1, 3, 4, 6]
- McCarthy, D. W., Hubbard, W. B., Kulesa, C. A., Benecchi, S. D., Person, M. J., Elliot, J. L., & Gulbis, A. A. S. 2008, *AJ*, 136, 1519 [1]
- Mikolajewski, M., Galan, C., Gazeas, K., Niarchos, P., Zola, S., Kurpinska-Winiarska, M., Winiarski, M., Majewska, A., Siwak, M., Drahos, M., Waniak, W., Pigulski, A., Michalska, G., Kolaczowski, Z., Tomov, T., Gromadzki, M., Graczyk, D., Osiewala, J., Majcher, A., Hajduk, M., Cikala, M., Zajczyk, A., Kolev, D., Dimitrov, D., Semkov, E., Bilkina, B., Dapergolas, A., Bellas-Velidis, L., Csak, B., Gere, B., Nemeth, P., & Apostolovska, G. 2005, *Ap&SS*, 296, 445 [1]
- Mikolajewski, M. & Graczyk, D. 1999, *MNRAS*, 303, 521 [1]
- Nielsen, E. L., Liu, M. C., Wahhaj, Z., Biller, B. A., Hayward, T. L., Males, J. R., Close, L. M., Morzinski, K. M., Skemer, A. J., Kuchner, M. J., Rodigas, T. J., Hinz, P. M., Chun, M., Ftaclas, C., & Toomey, D. W. 2014, *ArXiv e-prints* [6]
- Pollacco, D. L., Skillen, I., Collier Cameron, A., Christian, D. J., Hellier, C., Irwin, J., Lister, T. A., Street, R. A., West, R. G., Anderson, D., Clarkson, W. I., Deeg, H., Enoch, B., Evans, A., Fitzsimmons, A., Haswell, C. A., Hodgkin, S., Horne, K., Kane, S. R., Keenan, F. P., Maxted, P. F. L., Norton, A. J., Osborne, J., Parley, N. R., Ryans, R. S. I., Smalley, B., Wheatley, P. J., & Wilson, D. M. 2006, *PASP*, 118, 1407 [3]
- Press, W. H., Teukolsky, S. A., Vetterling, W. T., & Flannery, B. P. 1992, *Numerical recipes in C. The art of scientific computing* [3.1]
- Quillen, A. C., Ciocca, M., Carlin, J. L., Bell, C. P. M., & Meng, Z. 2014, *MNRAS*, 441, 2691 [6]
- Rattenbury, N. J., Wyrzykowski, L., Kostrzewa-Rutkowska, Z., Udalski, A., Kozłowski, S., Szymański, M. K., Pietrzyński, G., Soszyński, I., Poleski, R., Ulaczyk, K., Skowron, J., Pietrukowicz, P., Mróz, P., & Skowron, D. 2014, *ArXiv e-prints* [1]
- Shevchenko, V. G. & Tedesco, E. F. 2006, *Icarus*, 184, 211 [1]
- Snellen, I. A. G., Brandl, B. R., de Kok, R. J., Brogi, M., Birkby, J., & Schwarz, H. 2014, *Nature*, 509, 63 [4]
- Stewart, P. N., Tuthill, P. G., Hedman, M. M., Nicholson, P. D., & Lloyd, J. P. 2013, *MNRAS*, 433, 2286 [1]
- Tiscareno, M. S. 2013, *Planetary Rings*, ed. T. D. Oswalt, L. M. French, & P. Kalas, 309 [2.1]
- Tusnski, L. R. M. & Valio, A. 2011, *ApJ*, 743, 97 [1]
- van Werkhoven, T. I. M., Kenworthy, M. A., & Mamajek, E. E. 2014, *MNRAS*, 441, 2845 [(document), 1, 3, 3.1, 3.1, 3.1, 3.2, 5, 5.2, 6]
- Verbiscer, A. J., Skrutskie, M. F., & Hamilton, D. P. 2009, *Nature*, 461, 1098 [4]
- Ward, W. R. & Canup, R. M. 2010, *AJ*, 140, 1168 [1]
- White, N. M. 1987, *Vistas in Astronomy*, 30, 13 [1]

- Williams, J. P. & Cieza, L. A. 2011, *ARA&A*, 49, 67 [\[1\]](#)
- Winn, J. N., Hamilton, C. M., Herbst, W. J., Hoffman, J. L.,
Holman, M. J., Johnson, J. A., & Kuchner, M. J. 2006, *ApJ*,
644, 510 [\[1\]](#)