

Date

2021

JAN

FEB

MAR

APR

MAY

JUN

JUL

AUG

SE

Region

East

North

South

West

Item

Keyboard

Monitor

Mouse

Printer

Scanner

Speaker

DASHBOARD

PRODUCTS

SALESMAN

ABOUT

Analytics

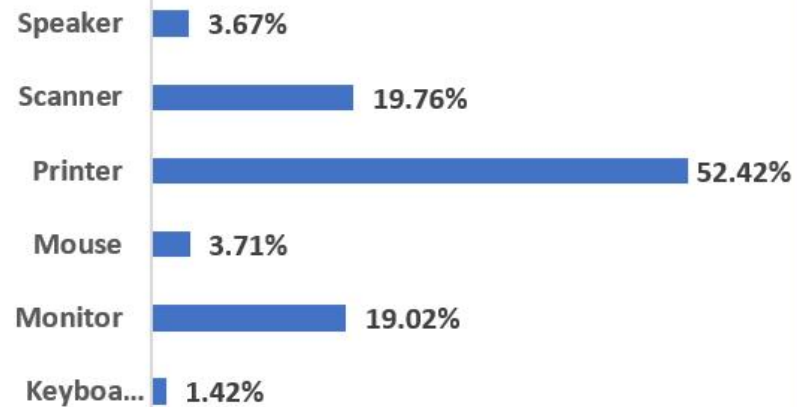


Total Amount
17,82,570

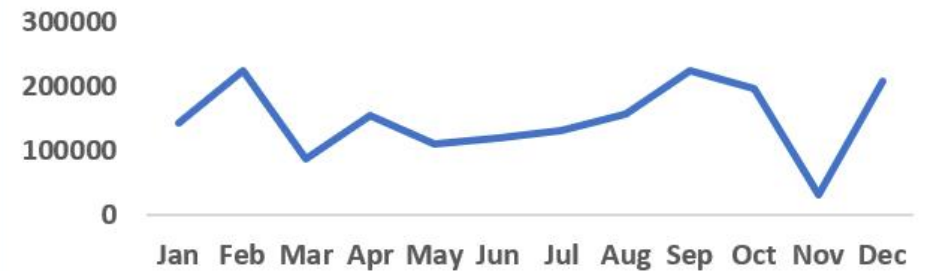


Total Sales
366

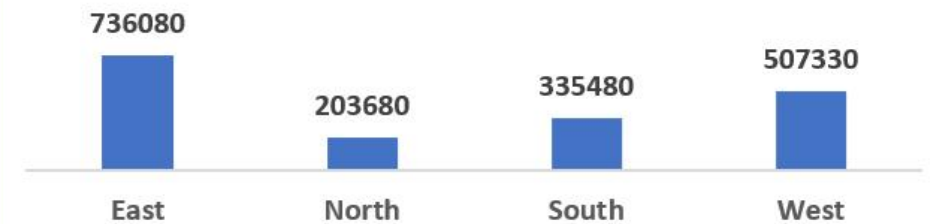
Sales By Products



Sales By Months



Sales By Region



Date

2021

JAN FEB MAR APR MAY JUN JUL AUG SE



Region

East

North

South

West

Item

Keyboard

Monitor

Mouse

Printer

Scanner

Speaker

Analytics

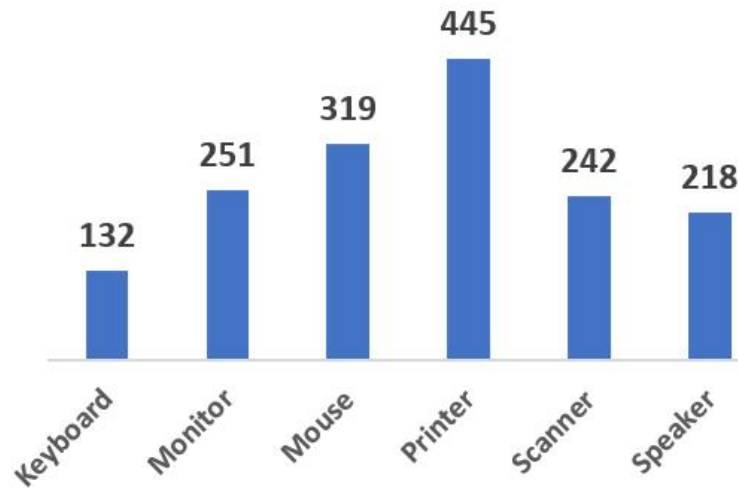
DASHBOARD

PRODUCTS

SALESMAN

ABOUT

Sales By Products



Top 3 Selling Product



Top 3 Less Selling Product



Date

2021

JAN

FEB

MAR

APR

MAY

JUN

JUL

AUG

SE

Region

East

North

South

West

Item

Keyboard

Monitor

Mouse

Printer

Scanner

Speaker

Analytics

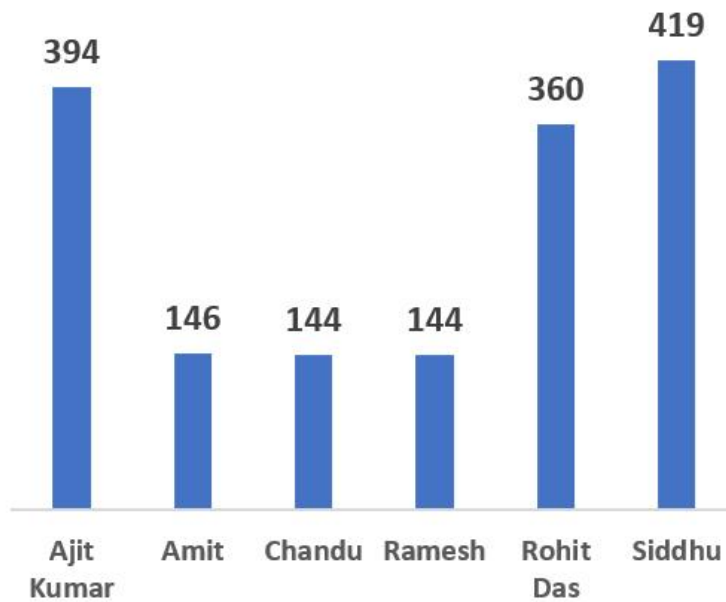
DASHBOARD

PRODUCTS

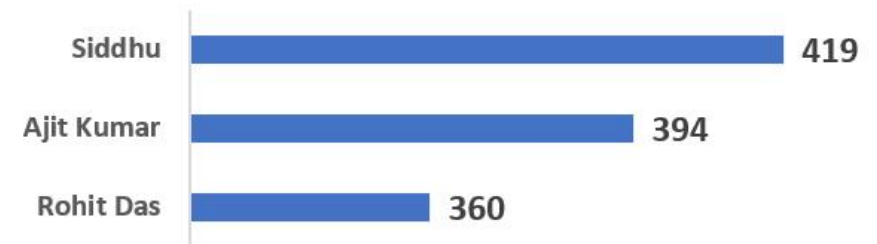
SALESMAN

ABOUT

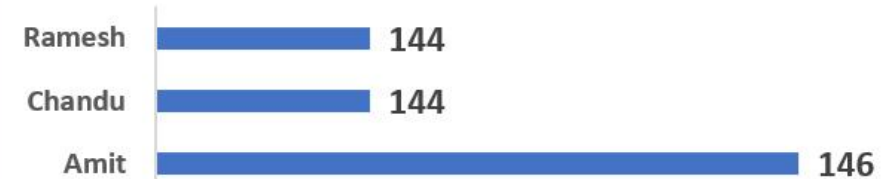
Sales By Salesman



Top Performing 3 Salesman



Poor Performing 3 Salesman



Date

2021

JAN FEB MAR APR MAY JUN JUL AUG SE

Region

East North

South West

Item

Keyboard Monitor Mouse Printer Scanner Speaker

DASHBOARD

PRODUCTS

SALESMAN

ABOUT

About

Project Developer :

*This Wonderful Project is Created By **MUKESH KUMAR PANDEY** (DATA ANALYST)*

Version :

This Project is created in excel 2019 version, but you can use excel 2013 or any later version