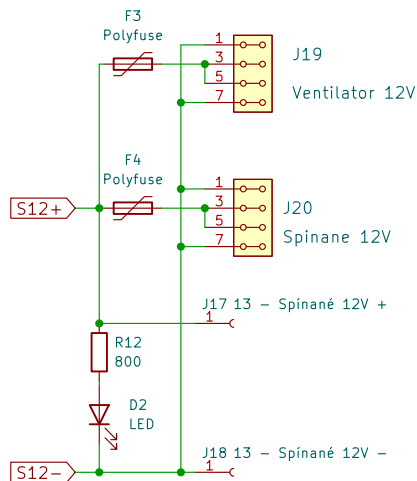
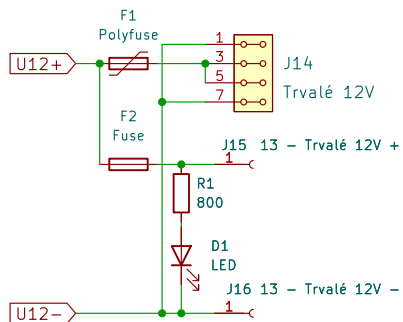
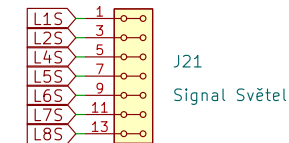
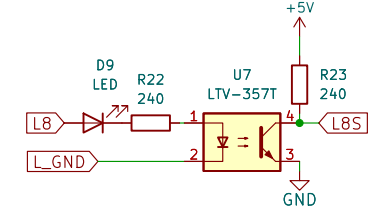
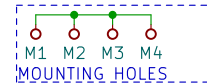
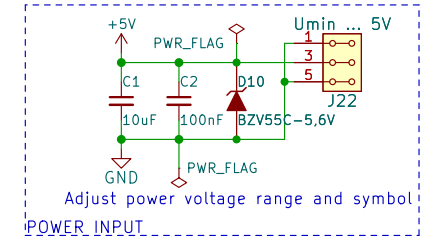
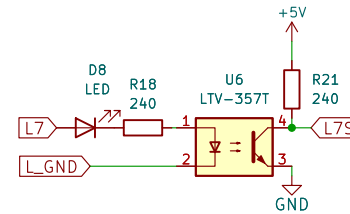
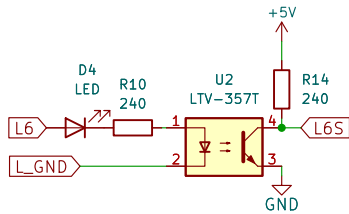
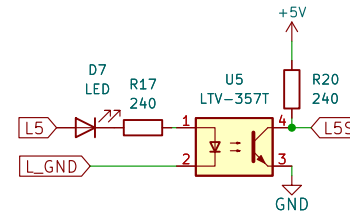
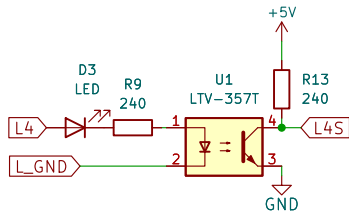
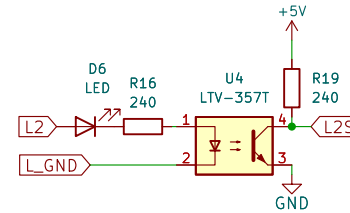
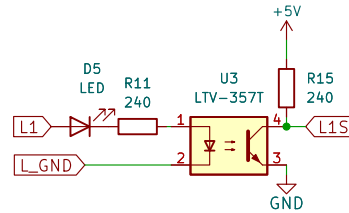
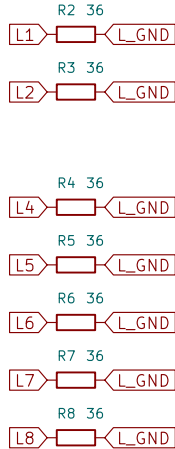


- J1 1 – Směrové L
J2 2 – Zadní mthové
J3 3 – Kostra světla
J4 4 – Směrové P
J5 5 – Obrsové P
J6 6 – Brzdové
J7 7 – Obrysové L
J8 8 – Couvací
J9 9 – Trvalé 12V +
J10 10 – Spínané 12V +
J11 11 – Spínané 12V –
J12 12 – Not used
J13 13 – Trvalé 12V –



Title: ISO11446PWR01

Car trailer emulator
Power source

<https://github.com/slimonslimon>

Author: Mlab www.mlab.cz

Size: A4

Page: 1/1

Date: %d. %m. %Y

