

VISA

UNITED STATES OF AMERICA

To use the dashboard

- set a year - click on the map to filter the number of filled cases - click on the number below to jump to the details of the aspect you are interested in.

H1B Visa Applications 2,017

Year

2,017

Number of Submitted Cases

579,397

Distinct Number of Employers

63,717

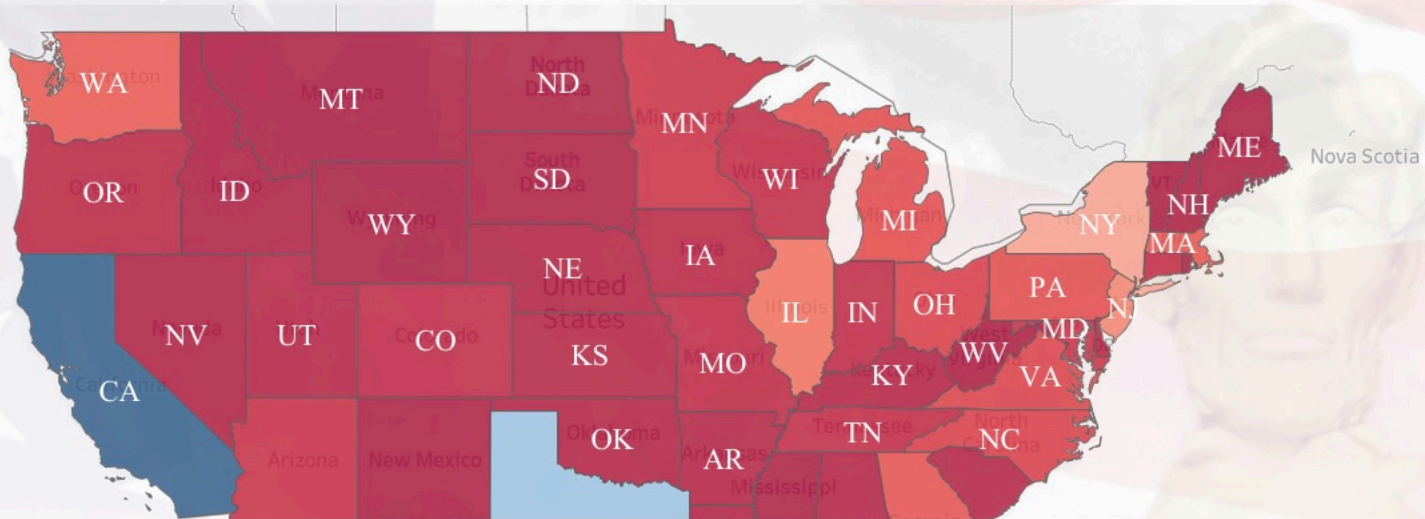
Distinct Number of Jobs

825

Certified Rate

C

87.47%



Work State	Distinct Count of Employers	Distinct Count of Jobs	Employer - Number of Cases Filled
CA	17,137	460	INFOSYS LIMITED
NY	10,663	401	TATA CONSULTANCY SER..
TX	9,514	378	CAPGEMINI AMERICA INC
FL	4,604	328	IBM INDIA PRIVATE LIMIT..
NJ	5,265	301	DELOITTE CONSULTING L..
IL	5,196	313	TECH MAHINDRA (AMERI..
MA	4,415	306	ACCENTURE LLP
GA	3,694	254	ERNST & YOUNG U.S. LLP
VA	3,454	277	MICROSOFT CORPORATIO..
PA	3,478	280	GOOGLE INC.
MI	3,178	302	WIPRO LIMITED
MD	2,476	263	
OH	2,765	252	

VISA

UNITED STATES OF AMERICA

To use the dashboard

- set a year - click on the map to filter the number of filled cases - click on the number below to jump to the details of the aspect you are interested in.

H1B Visa Applications 2,017

Number of Submitted Cases

579,397

Distinct Number of Employers

63,717

Distinct Number of Jobs

825

Year

2,017

2,011

2,012

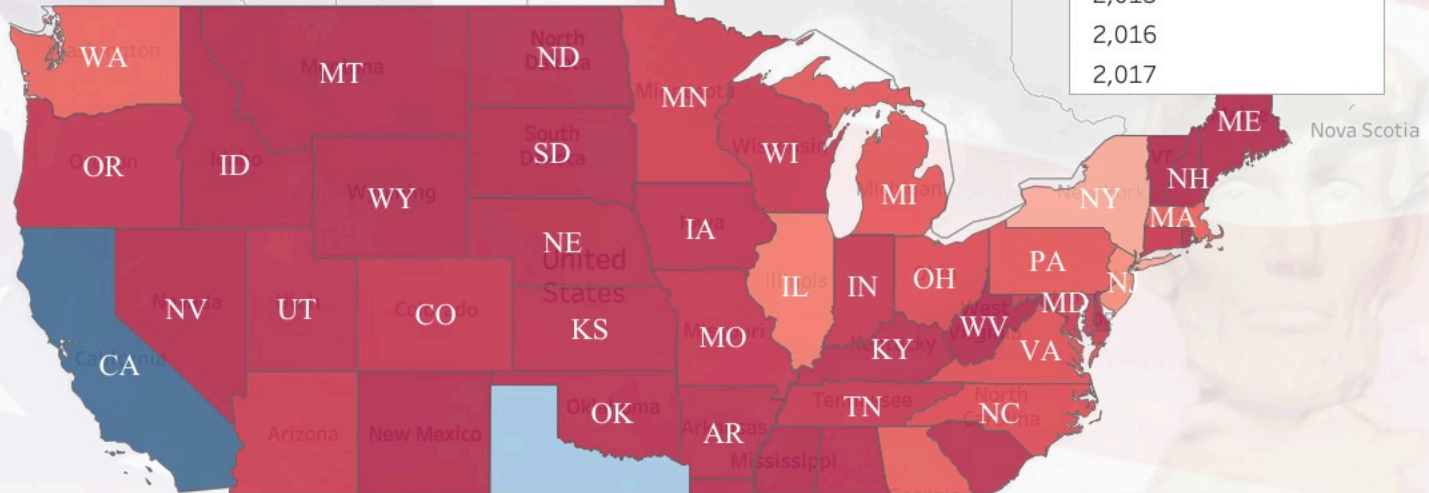
2,013

2,014

2,015


2,016

2,017

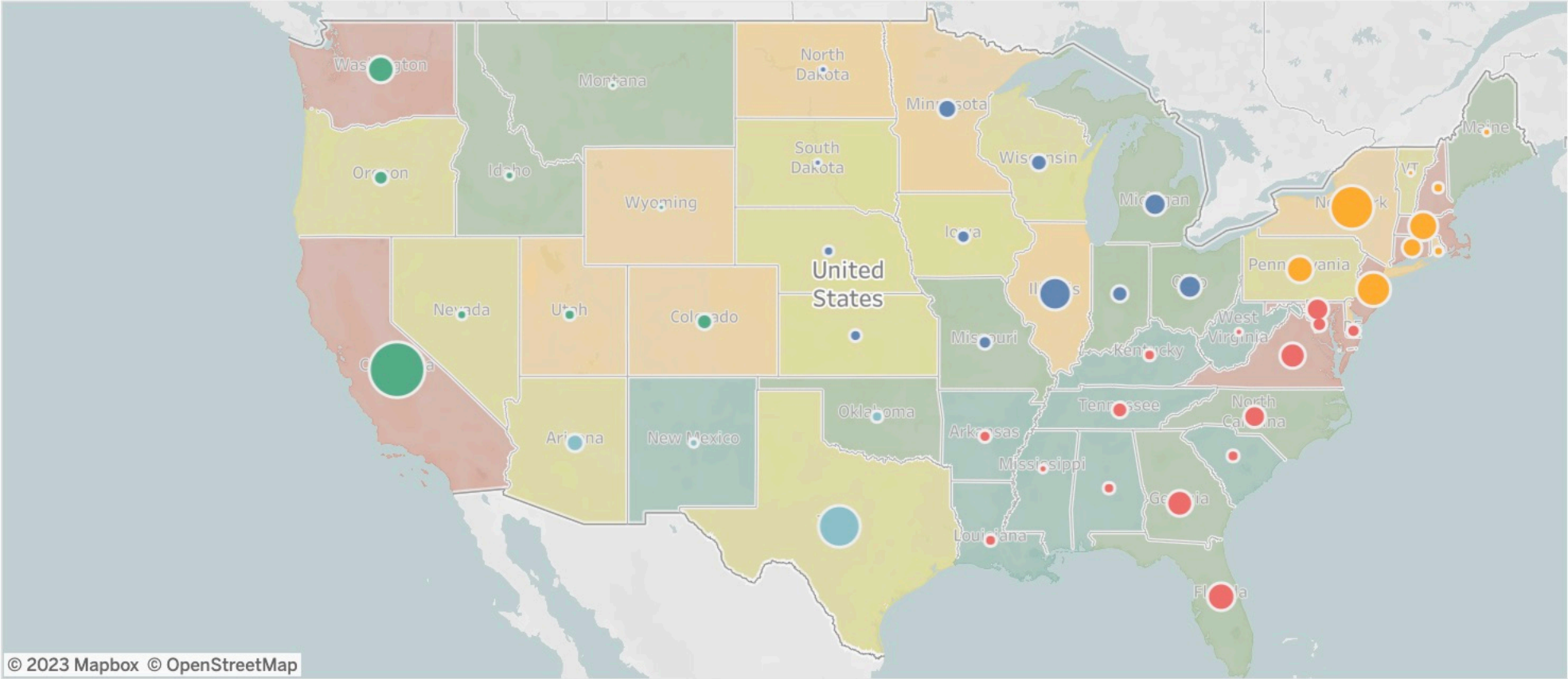


© 2023 Mapbox © OpenStreetMap

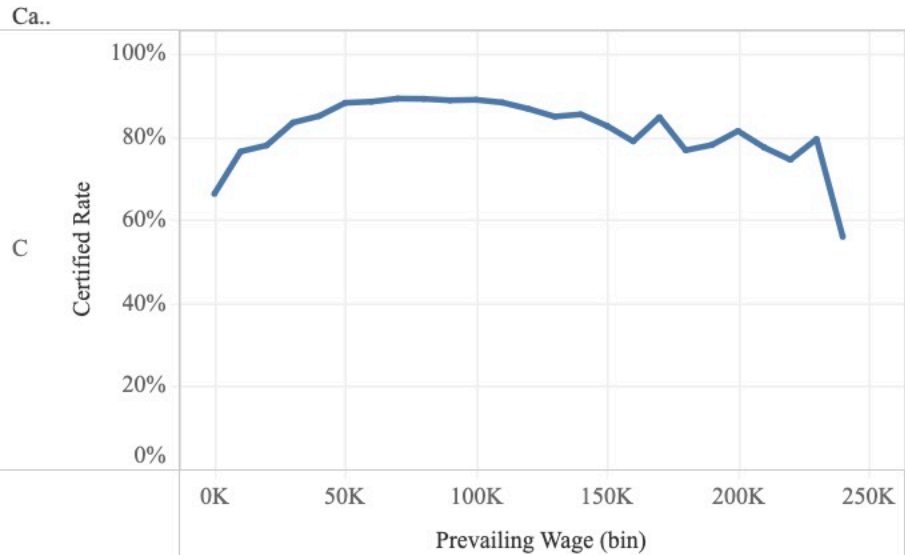
Work State	Distinct Count of Employers	Distinct Count of Jobs	Employer - Number of Cases Filled
CA	17,137	460	INFOSYS LIMITED
NY	10,663	401	TATA CONSULTANCY SER..
TX	9,514	378	CAPGEMINI AMERICA INC
FL	4,604	328	IBM INDIA PRIVATE LIMIT..
NJ	5,265	301	DELOITTE CONSULTING L..
IL	5,196	313	TECH MAHINDRA (AMERI..
MA	4,415	306	ACCENTURE LLP
GA	3,694	254	ERNST & YOUNG U.S. LLP
VA	3,454	277	MICROSOFT CORPORATIO..
PA	3,478	280	GOOGLE INC.
MI	3,178	302	WIPRO LIMITED
MD	2,476	263	
OH	2,765	252	



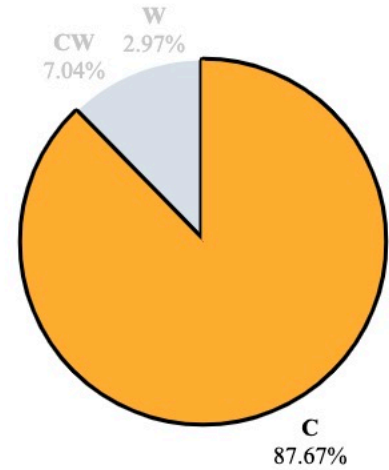
H1B Visa Applications Wage Changes Across Year



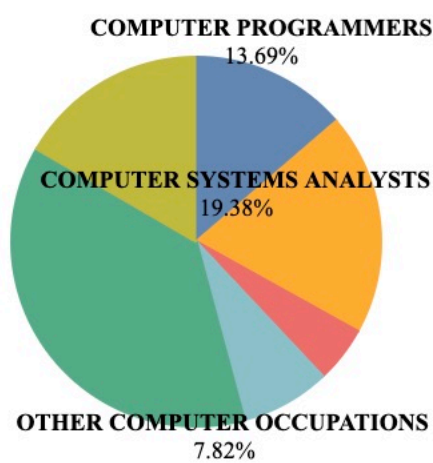
Work State	Certified Case	Certified Rate
RI	C	88.97%
ME	C	85.65%
MN	C	91.15%
AR	C	90.36%
WI	C	88.93%
OH	C	89.18%
CT	C	88.93%
VI	C	65.00%
KY	C	86.25%
PA	C	89.02%
NJ	C	89.10%



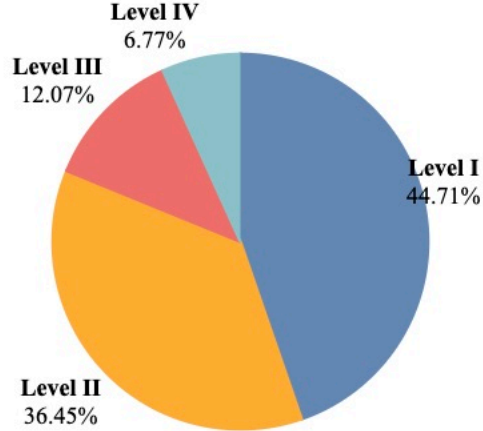
Case Status




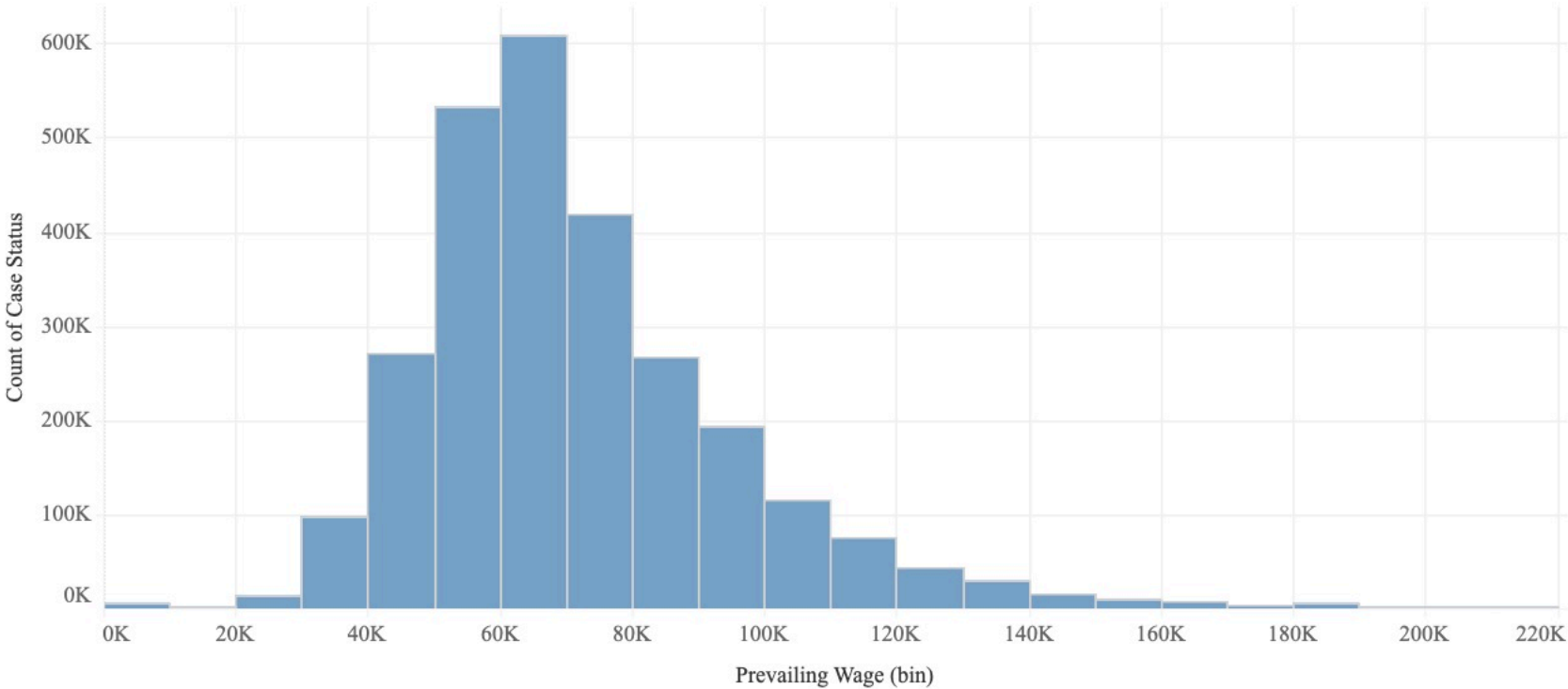
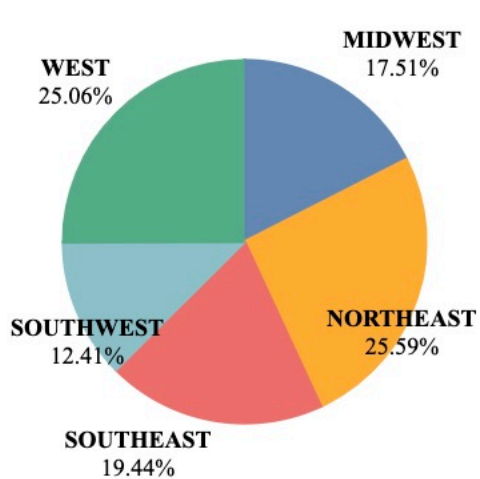
Certified Cases by Job



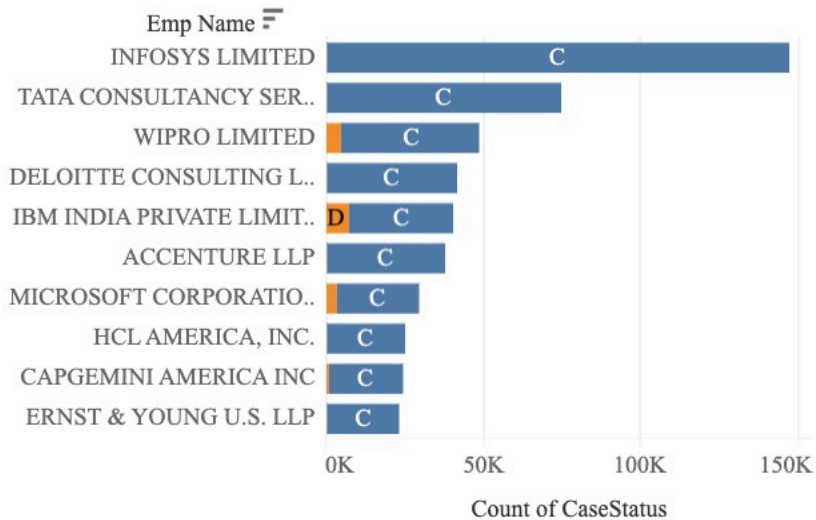
Certified Cases by Level



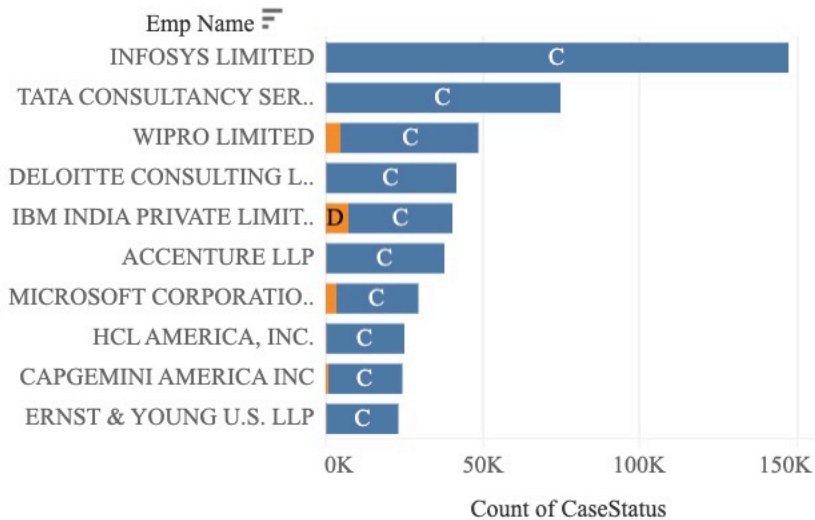
Certified Cases by Region



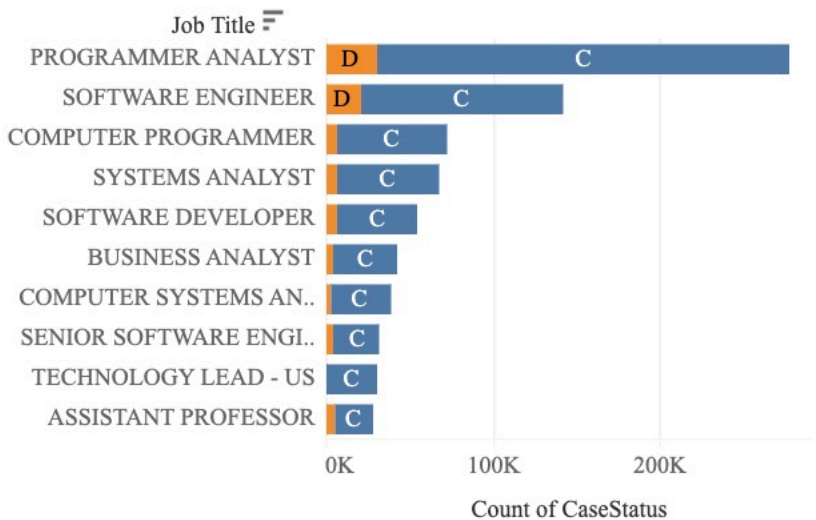
<Top 10 Sponsor by total case>



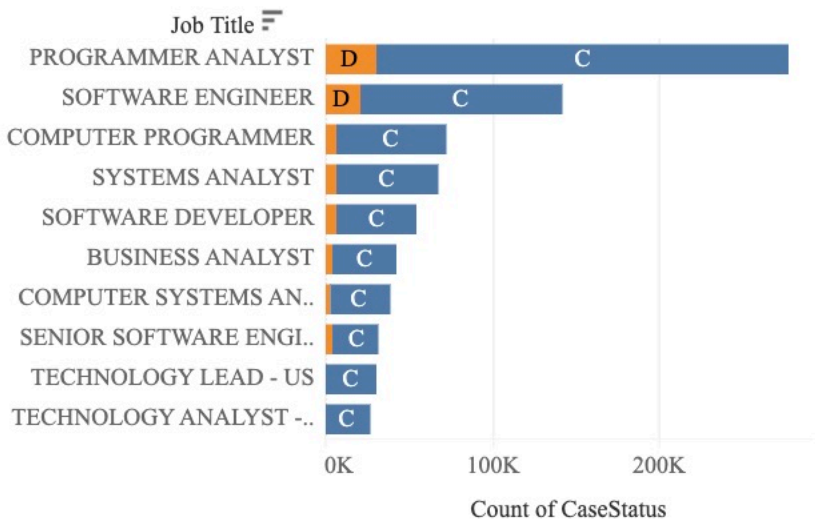
<Top 10 Sponsor by certified case>



<Top 10 Position by total case>



<Top 10 Position by certified case>



Case Year

2011

2017



Emp State

☒ (全部)

☒ AK

☒ AL

☒ AR

☒ AS

☒ AZ

☒ CA

☒ CO

☒ CT

☒ DC

☒ DE

☒ FL

☒ FM

Emp City

☒ (全部)

☒ 2ND FLOOR

☒ 4TH FLOOR

☒ 5TH FLOOR

☒ 6TH FLOOR

☒ 7TH FLOOR

☒ 8TH FLOOR

☒ 10TH FLOOR

☒ 11TH FLOOR

☒ 12TH FLOOR

☒ 14TH FL


☒ 15TH FLOOR

☒ 16TH FLOOR

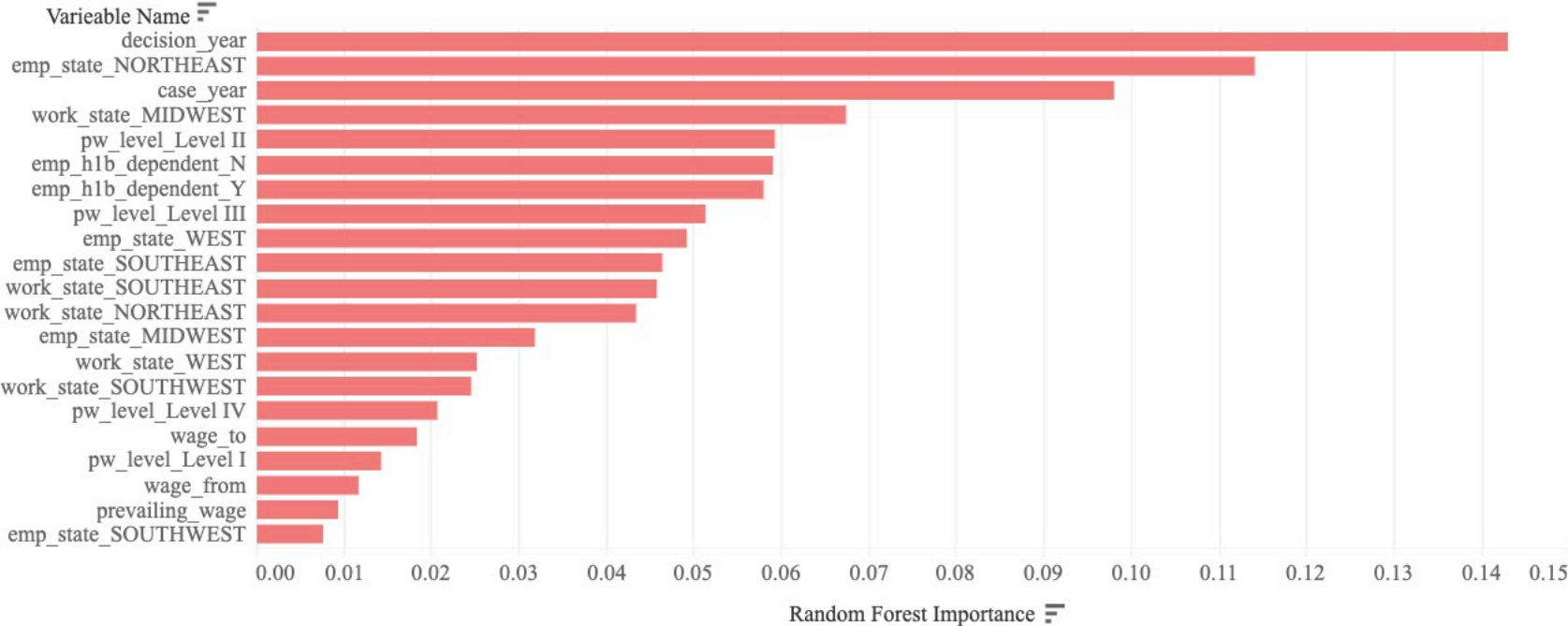
CaseStatus

☒ C

☒ D



Variable importance of predicting case status using Random forest done by Python



Variable importance of predicting case status using XGBoosting done by Python

