



Questions

Tags

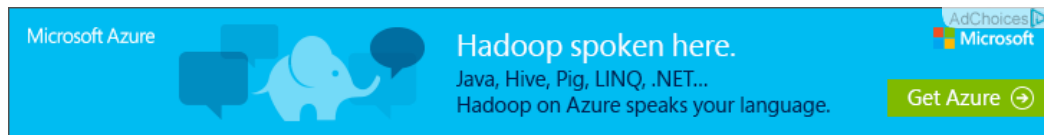
Users

Badges

Unanswered

Ask Question

## VBA Macro to delete rows based on the users input



I am trying to find a macro that will delete all rows below a user specified number. For example the user will put in "19" and the macro will delete rows 20 and below. I really appreciate the help.

Thanks!

excel vba excel-vba

share | edit

asked Jul 24 '12 at 16:41

miken83  
8 ● 3

3 Try writing one, and if you can't make any progress, post your code, and people will help. This is more of a help you over the hump site that a do it all for you site. – GrayFox374 Jul 24 '12 at 16:44

Yes my original description was rather ambiguous. I meant 20-65536. – miken83 Jul 24 '12 at 17:21

+ 1 @GrayFox374: I had seen your comment 30 mins ago and out of respect didn't post a code sample but when I saw incorrect code samples were posted, I couldn't help myself. I apologize for the same. – Siddharth Rout Jul 24 '12 at 17:29

I know! It's hard not to contribute, even though it only encourages them! LOL. Some of us are addicted to problem solving! – GrayFox374 Jul 24 '12 at 17:39

Welcome to Stack Overflow. Kindly read the FAQ – it is expected that questions here relate to specific programming problems. Please post what you have tried and specifically where you are stuck. – JimmyPena Jul 24 '12 at 17:51

add a comment

### 3 Answers

active

oldest

votes

Try this. I have used `ActiveSheet`. You can set it to any sheet that you would like to work with.

3

```
Sub Sample()  
    Dim Ret As Long  
  
    Ret = Application.InputBox(Prompt:="Please enter a row number", Type:=1)  
  
    If Ret = False Then Exit Sub  
  
    With ActiveSheet  
        .Rows(Ret + 1 & ":" & .Rows.Count).Delete  
    End With  
End Sub
```

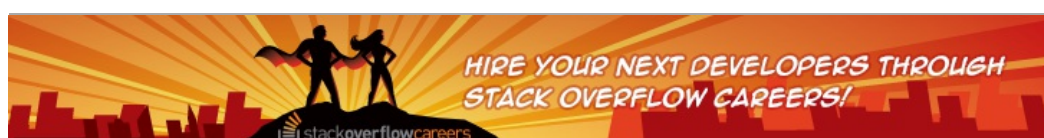
share | edit

answered Jul 24 '12 at 17:22

Siddharth Rout  
66.2k ● 8 ● 61 ● 82

Nice and tidy Sidd. – Reafidy Jul 24 '12 at 21:54

add a comment



You can enter into column=1 and Row=1 the number of the row you want to keep. The data is in rows=deleterowsbefore every row back to row=2 will be deleted.

0

```
Sub Macro1()  
'  
' Macro1 Macro
```

asked 2 years ago

viewed 1629 times

active 2 years ago

#### Hot Meta Posts

- 3 Did the Red Baron hat motivate you to be a better Stack Overflow user?
- 12 How does a migration use duplicate titles, but a regular question not?
- 39 Can we please have a link to a user's chat profile in their site (and meta) p...
- 13 Why am I constantly logged out when using Stack Overflow on the iPad (not app)



### Looking for a job?

- Experienced iOS Developer  
52inc  
Columbia, SC  
cocoa-touch objective-c
- Data Scientist  
Commonwealth Computer Rese...  
Charlottesville, VA  
data-science machine-learning

### Related

- 9 Excel VBA-Determine whether user are adding rows or deleting rows
- 1 Prevent user from deleting certain rows based on contents of a cell in that row
- 1 Delete rows based on condition in a column
- 3 Excel VBA - If cell is an integer, delete the entire row
- 1 (Excel 2003 VBA) Delete entire rows based on multiple conditions in a column

```
deleterowsbefore = ActiveSheet.Cells(1, 1)
Rows("2:" & deleterowsbefore - 1).Select
Selection.Delete Shift:=xlUp
End Sub
```

share | edit

answered Jul 24 '12 at 17:04



add a comment

This should do the trick:

```
Sub UserInput()
    Dim num As Integer
    num = InputBox(Prompt:="Enter the row number.", Title:="Enter Row Number", Def
    If (num < 1) Then
        GoTo Whoops:
    End If
    Dim i As Integer
    i = 1
    Do While i <= num
        Rows(1).EntireRow.Delete
        i = i + 1
    Loop
    GoTo Fin:
    Whoops:
        MsgBox ("You have entered an invalid row number")
    Fin:
End Sub
```

share | edit

answered Jul 24 '12 at 16:57



You should never ever need to use `GoTo` in VBA. There are always better ways. And I think that the OP used "Row 20 and below" to mean rows 20-65536 (or whatever, it can vary), not rows 1-19. Admittedly, that's ambiguous. — [Andrew Leach](#) Jul 24 '12 at 17:01

I see no problem with using `GoTo` here; it's simple enough. And I interpreted "20 and below" as "20 and row numbers less than 20 aka 1-19." — [jrad](#) Jul 24 '12 at 17:03








































2 See what one of the best Excel MVP said about `GoTo` please: [cpearson.com/excel/errorhandling.htm](http://cpearson.com/excel/errorhandling.htm). I really can't upvote an answer using `GoTo` sorry — [JMax](#) Jul 24 '12 at 17:07

1 Hmmm, I reluctantly must agree with [@AndrewLeach](#) and [JMax](#) - `GOTO` should never be 'gone to' in 2012. I used to use it when I was first learning to code on my Commodore 64 back in the day, but never as a professional. It works, but that is a slippery slope to hackery. — [GrayFox374](#) Jul 24 '12 at 17:21

`GoTo Fin:` looks pointless here. Simply use `Exit Sub`, it's the same thing. — [JimmyPena](#) Jul 24 '12 at 17:50

show 1 more comment

## Your Answer

**B** *I*                                         

excel-vba or ask your own question.

 question feed

[tour](#) [help](#) [blog](#) [chat](#) [data](#) [legal](#) [privacy policy](#) [work here](#) [advertising info](#) [mobile](#) [contact us](#) [feedback](#)

## TECHNOLOGY

Stack Overflow  
Server Fault  
Super User  
Web Applications  
Ask Ubuntu  
Webmasters  
Game Development  
TeX - LaTeX

Programmers  
Unix & Linux  
Ask Different (Apple)  
WordPress Development  
Geographic Information Systems  
Electrical Engineering  
Android Enthusiasts  
Information Security

Database Administrators  
Drupal Answers  
SharePoint  
User Experience  
Mathematica  
Salesforce  
**more (14)**

## LIFE / ARTS

Photography  
Science Fiction & Fantasy  
Graphic Design  
Seasoned Advice (cooking)  
Home Improvement  
Personal Finance & Money  
Academia  
**more (10)**

## CULTURE / RECREATION

English Language & Usage  
Skeptics  
Mi Yodeya (Judaism)  
Travel  
Christianity  
Arqade (gaming)  
Bicycles  
Role-playing Games  
**more (21)**

## SCIENCE

Mathematics  
Cross Validated (stats)  
Theoretical Computer Science  
Physics  
MathOverflow  
**more (7)**

## OTHER

Stack Apps  
Meta Stack Exchange  
Area 51  
Stack Overflow Careers

site design / logo © 2015 stack exchange inc; user contributions licensed under cc by-sa 3.0 with attribution required  
rev 2015.1.5.2144