


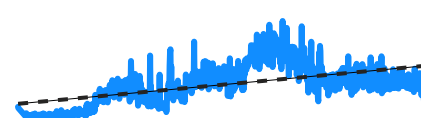
\$29.12M

Sum of Revenue



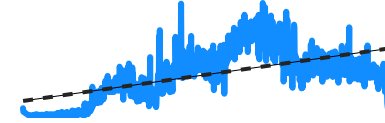
\$104.45

Average Daily Rate



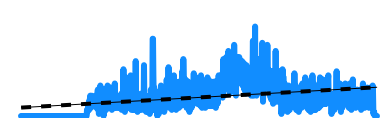
367.89K

Total Nights



25.80%

Average Discount



8692

Car Spaces

Revenue by Date

country



hotel



Repeat Guest

Customer Type

City Hotel Resort Hotel

All



All



No

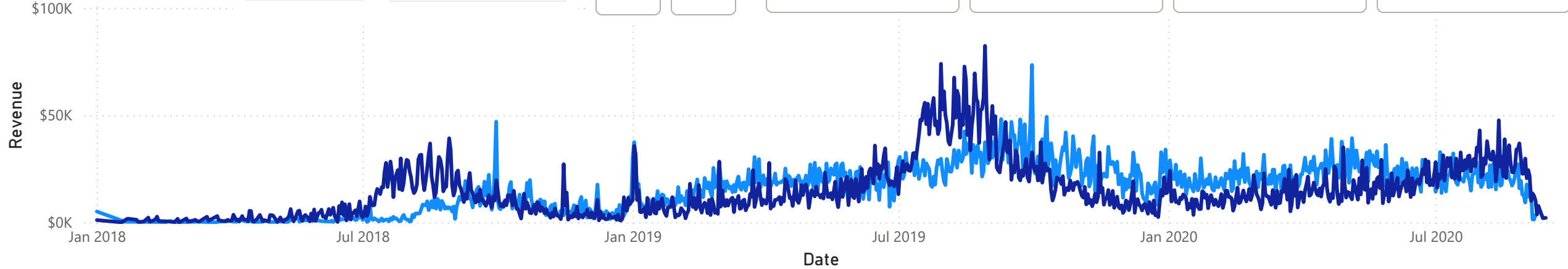
Yes

Contract

Group

Transient

Transient-Party



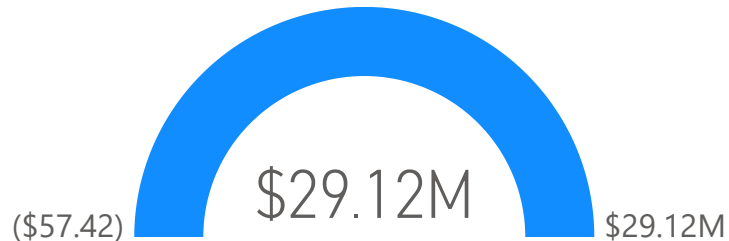
Reservation Date



1/1/2018

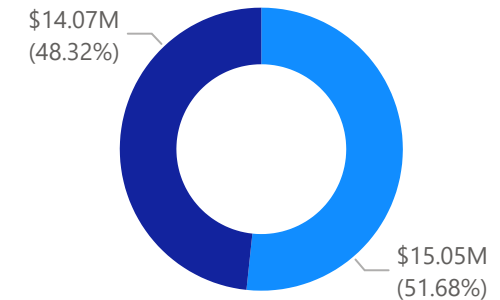


9/14/2020



Year	Revenue	Required Car Spots	Parking Percentage
2018	\$3,731,103.07	1283	2.49%
City Hotel	\$1,343,711.71	185	0.95%
Resort Hotel	\$2,387,391.36	1098	3.43%
2019	\$15,497,129.45	5161	2.50%
City Hotel	\$8,244,503.87	1384	1.29%
Resort Hotel	\$7,252,625.59	3777	3.80%
2020	\$9,896,131.05	2248	2.05%
City Hotel	\$5,462,240.54	532	0.88%
Resort Hotel	\$4,433,890.51	1716	2.51%
Total	\$29,124,363.58	8692	2.36%

Revenue by hotel



hotel

City Hotel

Resort Hotel