



6.60bn

Total Video Game Sales



7.11

Average Critic Score



410.64K

Sales Per Day

Genre

All

Console

All

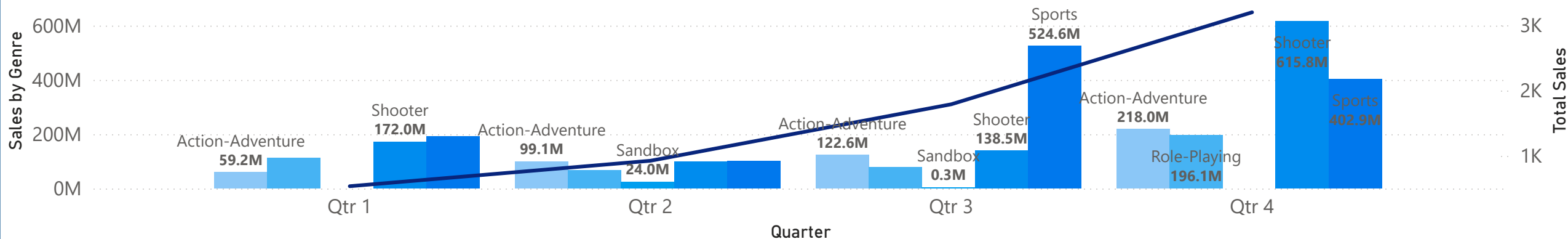
Year

1977

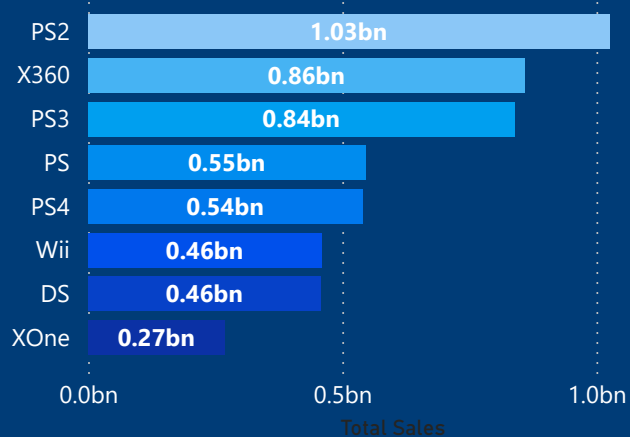
2018

Quarterly Video Game Sales by Genre

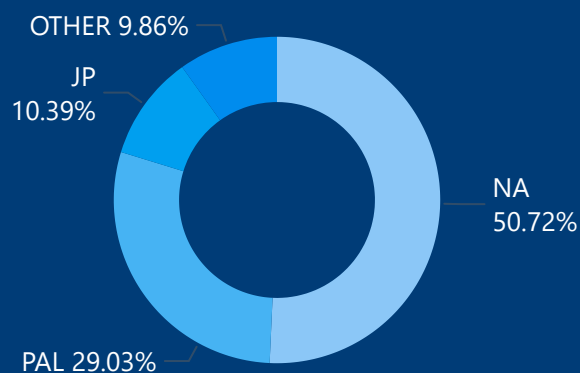
● Action-Adventure ● Role-Playing ● Sandbox ● Shooter ● Sports — Total Sales (M)



Sales by Console



Sales By Region



Publisher	Games Published	Total Sales	Average Ratings
"Activision"	1,017	723M	7.08
"EA Sports"	530	486M	7.88
"Electronic Arts"	803	644M	7.39
"Konami"	746	211M	7.00
"Nintendo"	363	141M	7.27
"Rockstar Games"	91	240M	8.51
"Sega"	616	206M	7.06
"Sony Computer Entertainment"	543	311M	7.42
"THQ"	700	321M	6.94
"Ubisoft"	924	463M	6.89