

Cucumber Report

May 7, 2023, 3:42:29 PM

Start : May 07, 3:42:28.604 PM

End : May 07, 3:42:28.702 PM

Duration : 0.098 s

Features

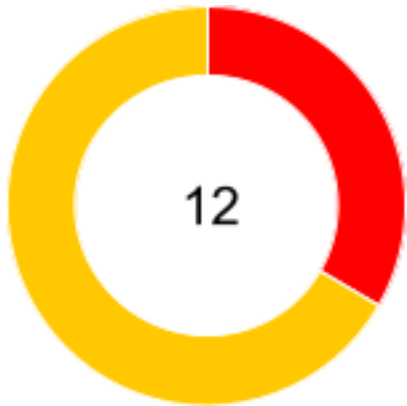
Scenarios

Steps

PASSED - 0
FAILED - 1
SKIPPED - 0

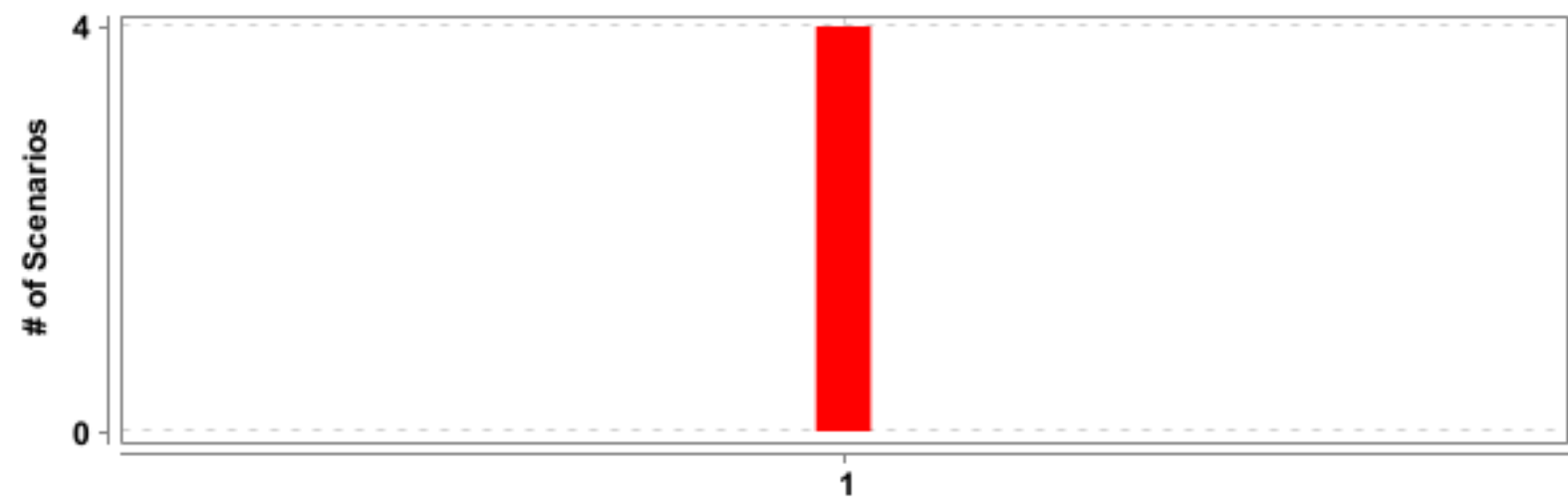
PASSED - 0
FAILED - 4
SKIPPED - 0

PASSED - 0
FAILED - 4
SKIPPED - 8

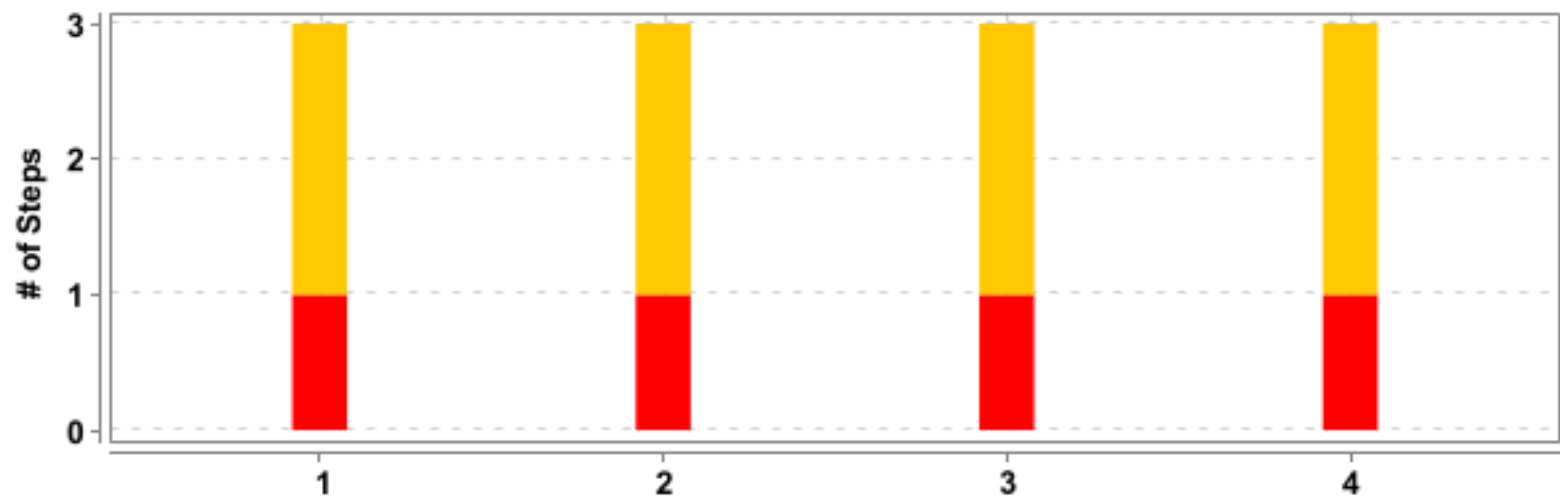


Feature		Scenario				Step			
Name	Duration	T	P	F	S	T	P	F	S
<u>Title of your feature</u>	0.098 s	4	0	4	0	12	0	4	8

<i>Tag</i>	<i>Scenario</i>				<i>Feature</i>			
<i>Name</i>	<i>T</i>	<i>P</i>	<i>F</i>	<i>S</i>	<i>T</i>	<i>P</i>	<i>F</i>	<i>S</i>
@Test2	4	0	4	0	1	0	1	0
@Test1	4	0	4	0	1	0	1	0


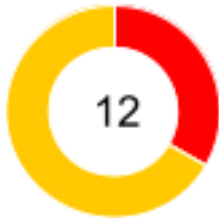


#	Feature Name	T	P	F	S	Duration
1	<u>Title of your feature</u>	4	0	4	0	0.098 s

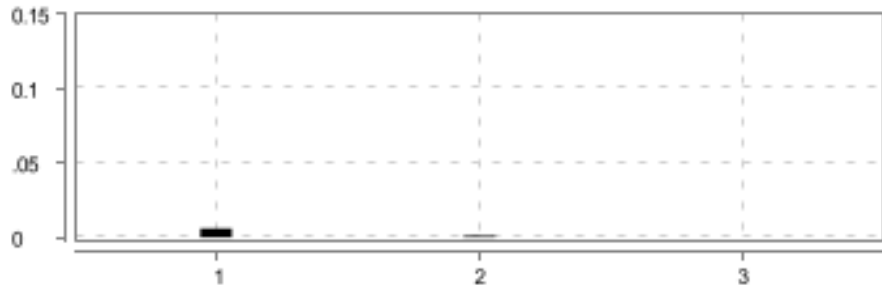
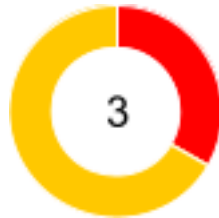


#	Feature Name	Scenario Name	T	P	F	S	Duration
1	<u>Title of your feature</u>	<u>Title of your scenario outline</u>	3	0	1	2	0.018 s
2	<u>Title of your feature</u>	<u>Title of your scenario outline</u>	3	0	1	2	0.002 s
3	<u>Title of your feature</u>	<u>Title of your scenario outline</u>	3	0	1	2	0.003 s
4	<u>Title of your feature</u>	<u>Title of your scenario outline</u>	3	0	1	2	0.003 s

Title of your feature

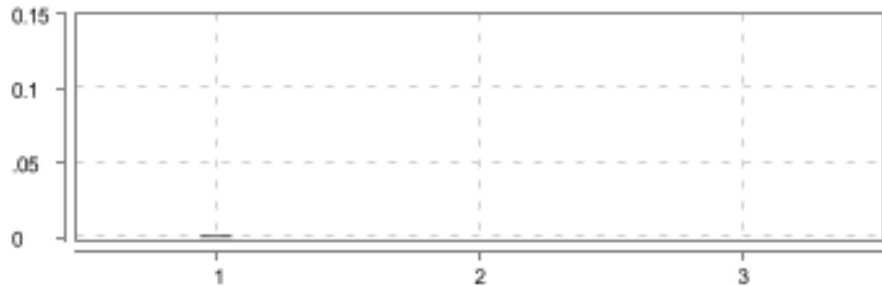

FAILED		DURATION - 0.098 s		Scenarios				Steps			
/ 3:42:28.604 PM // 3:42:28.702 PM /				Total - 4				Total - 12			
				Pass - 0				Pass - 0			
				Fail - 4				Fail - 4			
				Skip - 0				Skip - 8			

Title of your scenario outline

FAILED		DURATION - 0.018 s			Steps Total - 3 Pass - 0 Fail - 1 Skip - 2		
/ 3:42:28.611 PM // 3:42:28.629 PM /							
Title of your feature							
@Test2 @Test1							

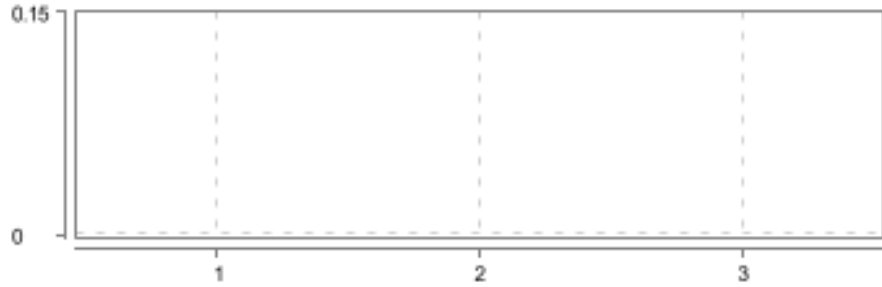

#	Step / Hook Details	Status	Duration
1	Given I want to write a step with "name1"	FAILED	0.006 s
	Step undefined		
2	When I check for the 5 in step	SKIPPED	0.001 s
3	Then I verify the "success" in step	SKIPPED	0.000 s

Title of your scenario outline

FAILED		DURATION - 0.002 s			Steps Total - 3 Pass - 0 Fail - 1 Skip - 2		
/ 3:42:28.659 PM // 3:42:28.661 PM /							
Title of your feature							
@Test2 @Test1							

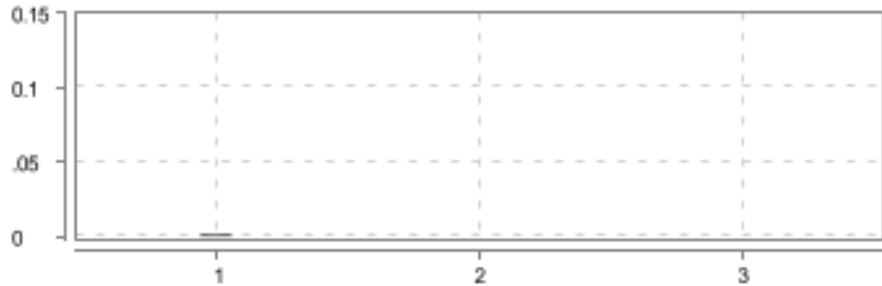

#	Step / Hook Details	Status	Duration
1	Given I want to write a step with "name2"	FAILED	0.001 s
	Step undefined		
2	When I check for the 7 in step	SKIPPED	0.000 s
3	Then I verify the "Fail" in step	SKIPPED	0.000 s

Title of your scenario outline

<div>FAILED</div> <div>DURATION - 0.003 s</div>			<div>Steps</div> <div>Total - 3</div> <div>Pass - 0</div> <div>Fail - 1</div> <div>Skip - 2</div>	
<div>/ 3:42:28.683 PM // 3:42:28.686 PM /</div>				
<div>Title of your feature</div>				
<div>@Test2 @Test1</div>				

#	Step / Hook Details	Status	Duration
1	Given I want to write a step with "name3"	FAILED	0.000 s
	Step undefined		
2	When I check for the 4 in step	SKIPPED	0.000 s
3	Then I verify the "Fail" in step	SKIPPED	0.000 s

Title of your scenario outline

<div>FAILED</div> <div>DURATION - 0.003 s</div>			<div>Steps</div> <div>Total - 3</div> <div>Pass - 0</div> <div>Fail - 1</div> <div>Skip - 2</div>	
/ 3:42:28.699 PM // 3:42:28.702 PM /				
Title of your feature				
@Test2 @Test1				

#	Step / Hook Details	Status	Duration
1	Given I want to write a step with "name4"	FAILED	0.001 s
	Step undefined		

#	Step / Hook Details	Status	Duration
2	When I check for the 8 in step	SKIPPED	0.000 s
3	Then I verify the "Success" in step	SKIPPED	0.000 s