

HR ANALYTICS DASHBOARD

Total Employee's
1470

Attrition Count
237

Attrition Rate
0.16

Active Employee's
1233

Average Age
37

Female

Male

Divorced

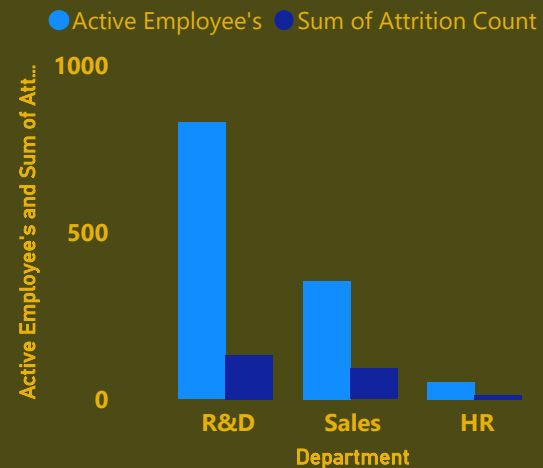
Married

Single

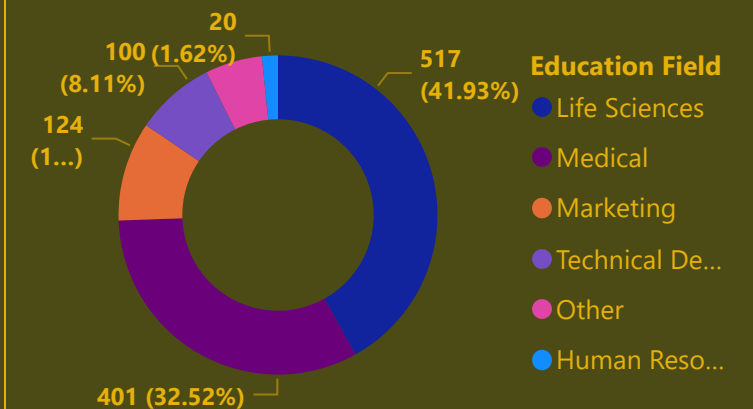
Average of Monthly Income by Job Role



Active Employee's and Sum of Attrition Count by Department

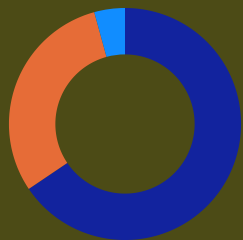


Active Employee's by Education Field



Performance Rating by Dept

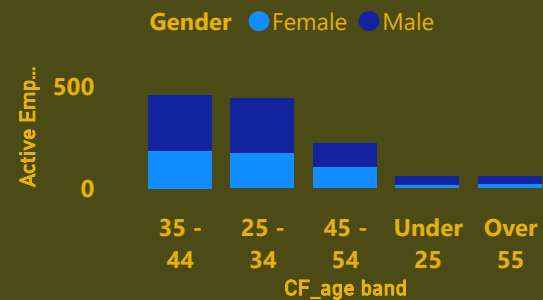
Dep... ● R&D ● Sales ● HR



Active Employee's by Education



Active Employee's by CF_age band and Gender



Job Satisfaction Rating

Job Role	1	2	3	4	Total
Sales Representative	5	11	18	16	50
Sales Executive	53	45	73	98	269
Research Scientist	41	43	75	86	245
Research Director	15	15	26	22	78
Manufacturing Director	24	30	45	36	135
Manager	20	19	26	32	97
Laboratory Technician	36	40	54	67	197
Total	223	234	369	407	1233