



Payment Meth...

Brand

## MTD Reports

Same Period Last Year

## Goals

## Total Sales



**Total Quantity**

19K



## Total Transactions



### Average Price

40K



te 20 ▲ 266

iPhone 11 ▲ 265

Mi 11 ▲ 263

Galaxy S21 ▲ 260



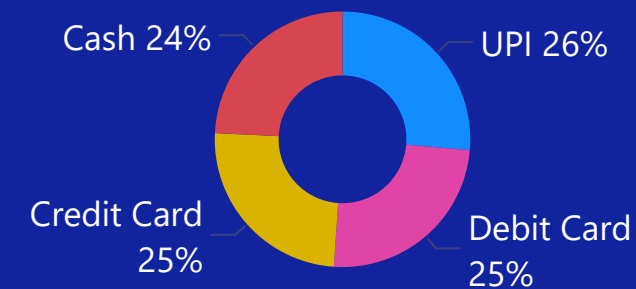
## Total Quantity by Month



## Rating By Customer



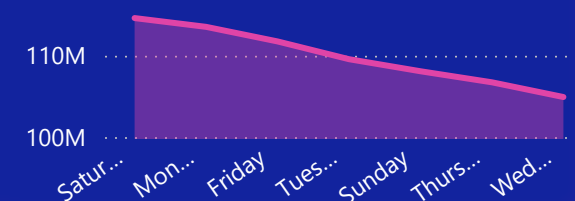
## Count of Transaction ID by Payment Method



### Total Sales by Mobile Model(Top 3)



## Total Sales by Day Names



Brand	Total Sales	Total Transactons	Total Quantity	City
Vivo	42209612	210	1059	Delhi
Xiaomi	38083996	202	976	Delhi
Apple	40513650	201	1006	Delhi
OnePlus	43289195	198	1044	Delhi
Total	769204988	3835	19150	



# Kittu Mobile Stores



Mobile Model

All

Payment Meth...

All

Year

2021

dashboard

Same Peroid Last Year

Goals

January

February

March

April

May

June

July

August

September

October

November

December

Total Sales

14M



Total Quantity

382



Total Transactons

78



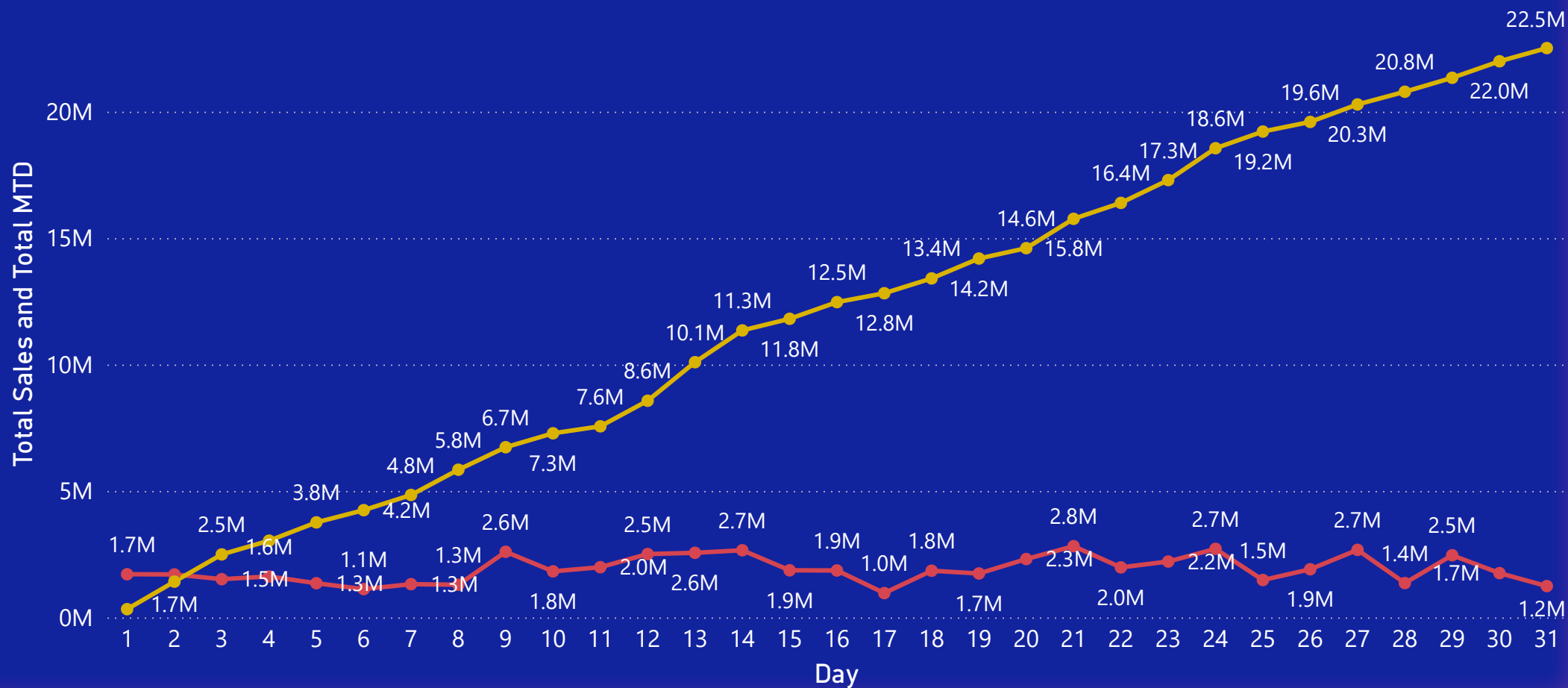
Average Price

39K



Redmi Note 10 ▲ 10

● Total Sales ● Total MTD





# Kittu Mobile Stores



Mobile Model

All

Payment Meth...

All

Year

2024

dashboard

MTD Reports

Goals

Total Sales

6M



Total Quantity

155



Total Transactons

30



Average Price

39K



January

February

March

April

May

June

July

August

September

October

November

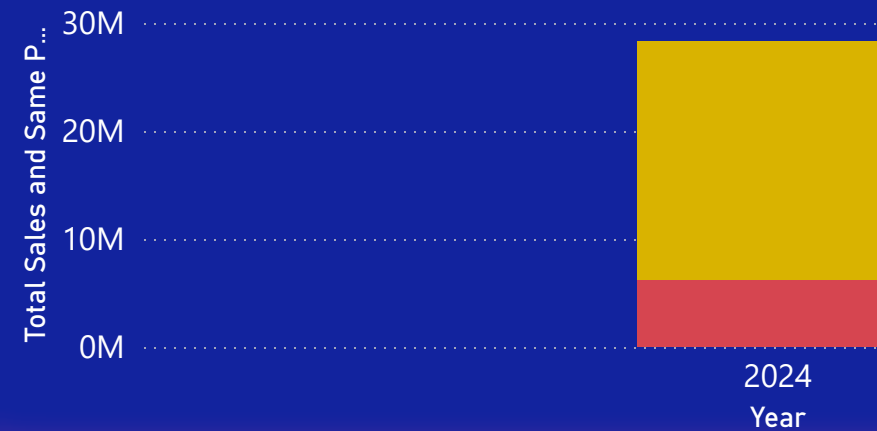
December

Galaxy

Year	Quarter	Total Sales	Same Period Last Year
2024	Qtr 4	6282249	22064641
Total		6282249	22064641

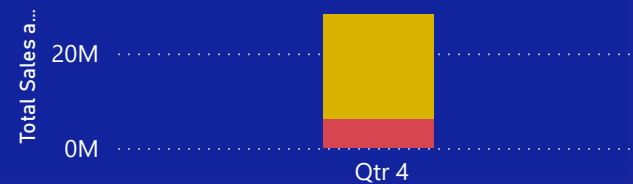
Total Sales and Same Period Last Year by Year

● Total Sales ● Same Period Last Year



Total Sales and Same Period Last Year by Quarter

● Total Sales ● Same Period Last Year



Total Sales and Same Period Last Year by Month

● Total Sales ● Same Period Last Year



