

Mega Mart Dashboard

Sales Performance Overview

Order Date

1/01/2024

29/02/2024

Region

All

Customer Segm...

All

Total Sales

\$391.81K

Total Profit

\$68.17K

Quantity Sold

1649

Avg Profit Margin

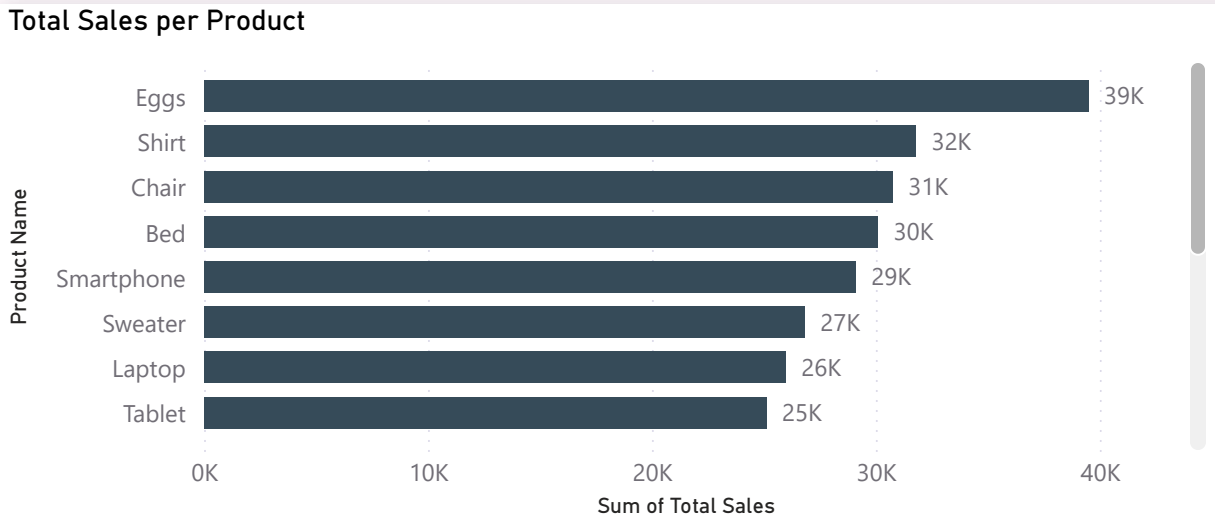
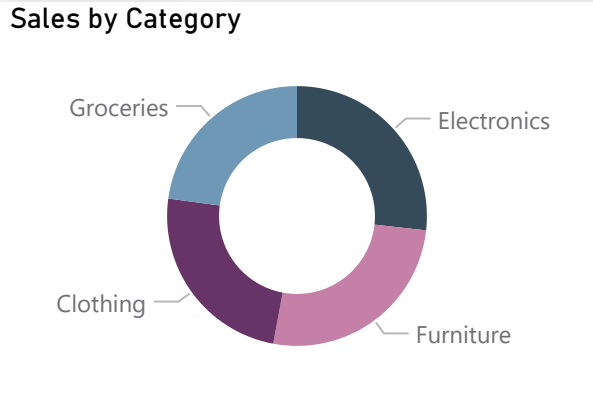
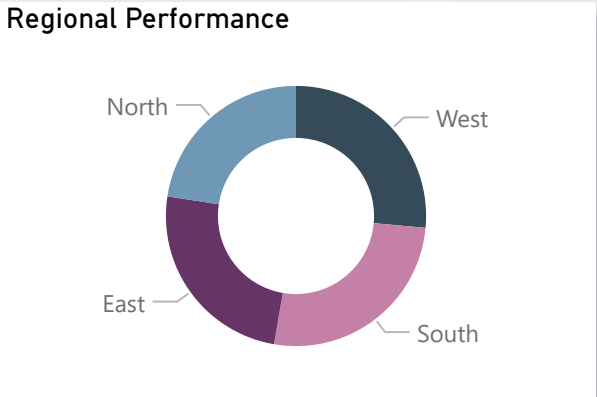
17.81%

Customer Count

159

Top Product

Eggs



Product Name	Category	Quantity Sold	Total Sales	% of Grand Total Sales
Eggs	Groceries	154	39,487.52	13.73%
Shirt	Clothing	121	31,781.98	11.05%
Chair	Furniture	131	30,745.01	10.69%
Bed	Furniture	120	30,093.90	10.46%
Smartphone	Electronics	140	29,090.44	10.11%
Sweater	Clothing	114	26,821.28	9.32%
Laptop	Electronics	108	25,965.91	9.03%
Tablet	Electronics	92	25,110.16	8.73%
Headphones	Electronics	113	24,703.75	8.59%
Table	Furniture	105	23,872.13	8.30%
Total	Clothing	1198	287,672.08	100.00%