

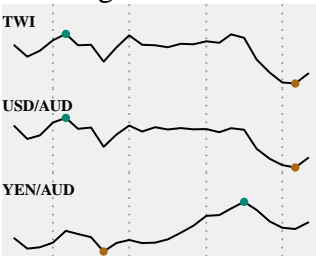
Market Report

November 2011 – October 2013

MIN MAX CURRENT

Exchange Rate

TWI



69.20

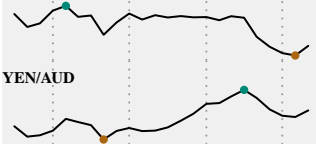
Aug13

79.20

Feb12

71.20

USD/AUD



0.89


Aug13

1.08

Feb12

0.93

YEN/AUD



76.63

May12

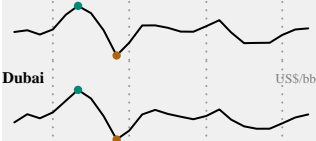
101.39

Apr13

91.13

Crude Oil

Brent



95.59

Jun12

124.93

Mar12

111.62

Dubai



94.24

Jun12

122.28

Mar12

108.40

Interest Rates

Aus. 90 day bank bill



2.45

Aug13

4.43

Oct11

2.46

Coal

Thermal Coal, Newcastle



1.95

Apr12

4.17

Apr13

3.62

Natural Gas

Henry Hub



1.95

Apr12

4.17

Apr13

3.62

Iron Ore

62% Fe, cfr China



99.47

Sep12

154.64

Feb13

134.19

Metals

Gold, London Fix PM



1192.00

Jun13

1776.00

Sep12

1326.50

Silver, London Fix



1971.02

Jul13

3416.64

Feb12

2256.38

Copper, Grade A



6906.64

Jul13

8470.78

Mar12

7159.27

Lead, Standard



1850.96

Jun12

2365.79

Feb13

2084.92

Aluminum, PHG



1761.30

Sep13

2207.92

Feb12

1761.30

Nickel



13750.32

Jul13

20393.67

Feb12

13801.39

Zinc, SHG



1816.32

Aug12

2128.69

Feb13

1846.88