

ShepHertz



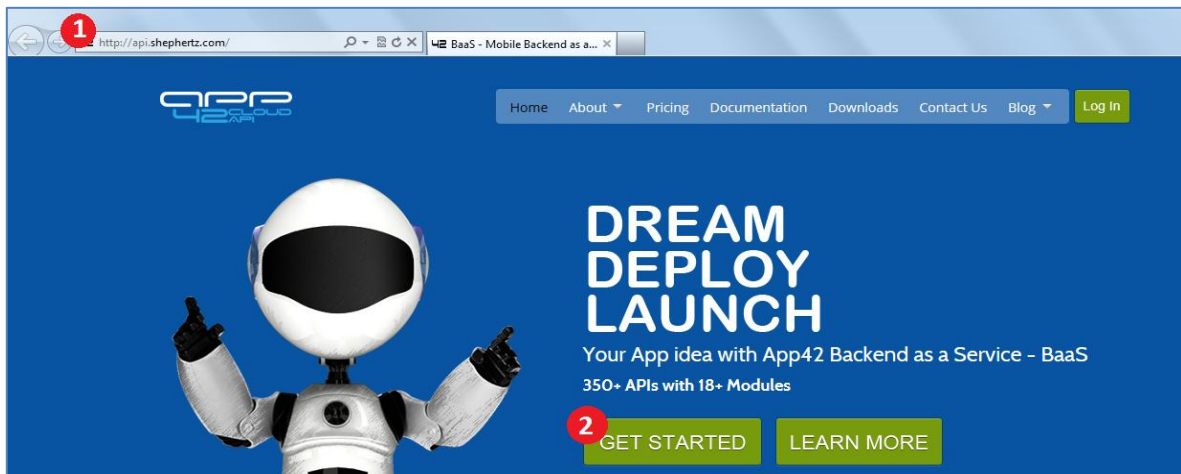
JS

# SDK Tutorial

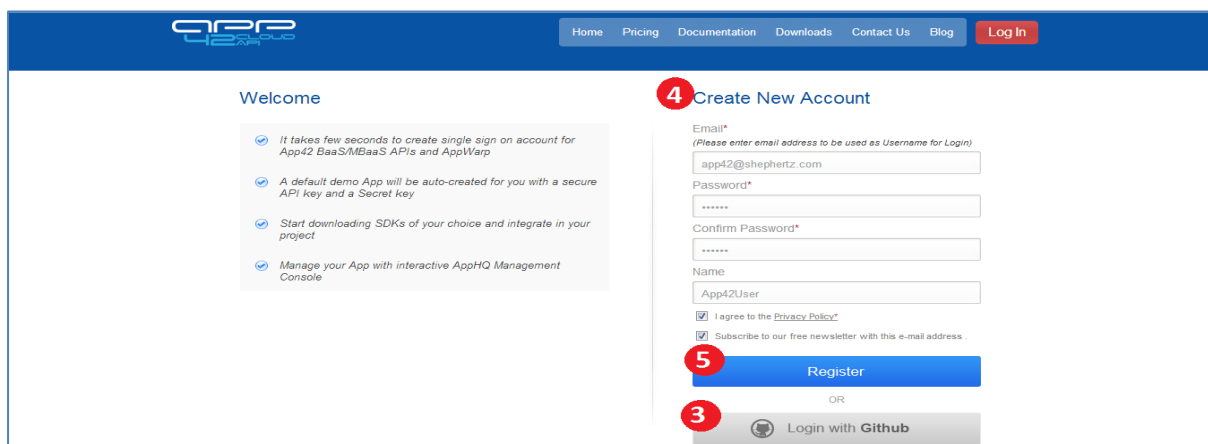
Welcome to App42 Cloud API, one stop shop for complete Backend as a Service (BaaS) solution for App developers!

Here are the steps to help you get started with your JavaScript SDK to be integrated with your App.

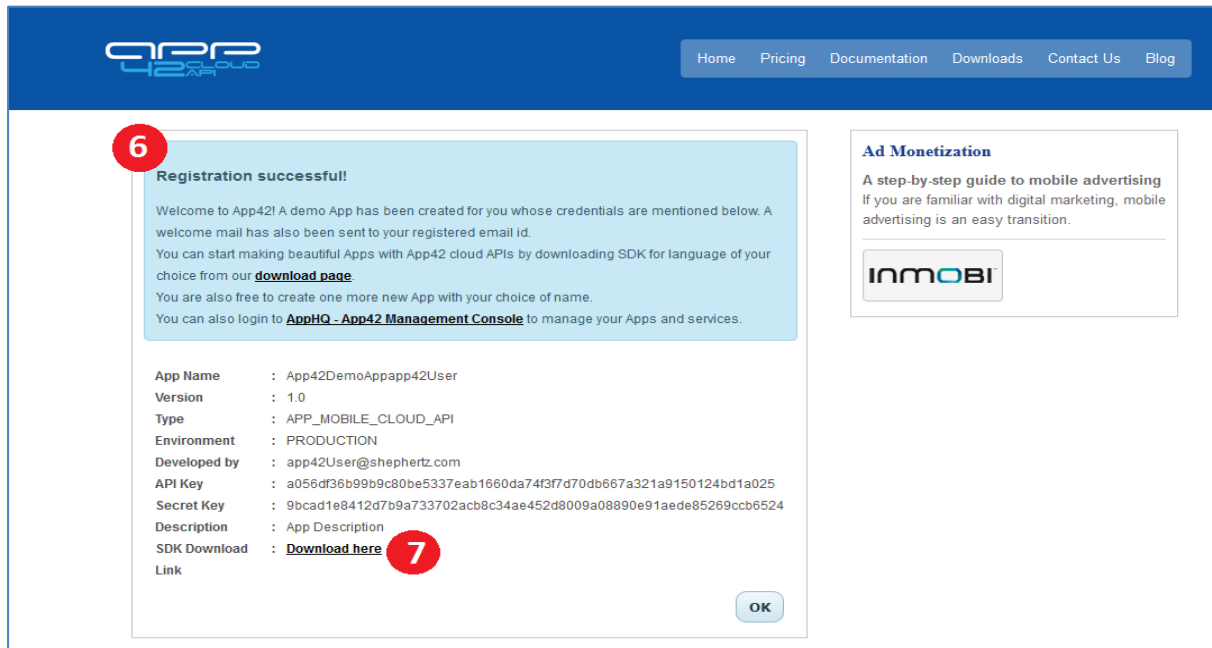
1. Go To <http://api.shephertz.com>.
2. Click on **Get Started** button.



3. **Login with Github** account.  
OR
4. Create your App42 account by providing us your contact information. It just takes few seconds.
5. Enter your details and click **Register** button.



6. On successful registration, a demo App will be created and apiKey and secretKey for the same will be generated. Intention of demo App is to make user experience seamless to use the APIs.
7. Click the [Download here](#) link.



**6** Registration successful!

Welcome to App42! A demo App has been created for you whose credentials are mentioned below. A welcome mail has also been sent to your registered email id.

You can start making beautiful Apps with App42 cloud APIs by downloading SDK for language of your choice from our [download page](#).

You are also free to create one more new App with your choice of name.

You can also login to [AppHQ - App42 Management Console](#) to manage your Apps and services.


App Name	: App42DemoAppapp42User
Version	: 1.0
Type	: APP_MOBILE_CLOUD_API
Environment	: PRODUCTION
Developed by	: app42User@shephertz.com
API Key	: a056df36b99b9c80be5337eab1660da74f3f7d70db667a321a9150124bd1a025
Secret Key	: 9bcad1e8412d7b9a733702acb8c34ae452d8009a08890e91aede85269ccb6524
Description	: App Description
SDK Download Link	: <a href="#">Download here</a> <b>7</b>

OK

**Ad Monetization**  
A step-by-step guide to mobile advertising  
If you are familiar with digital marketing, mobile advertising is an easy transition.














**Inmobi**

8. From [Downloads](#), select the [JavaScript](#) icon to download the SDK.



**Downloads**

App42 Cloud API's

 Windows Phone	 Android	 iOS	 J2ME
 C#	 Java	 PHP	 RUBY
 REST	 Grails Plugins	 Monotouch/ Monodroid	 BlackBerry
 JavaScript			

**Ad Monetization**  
A step-by-step guide to mobile advertising  
If you are familiar with digital marketing, mobile advertising is an easy transition.

**Inmobi**

9. Click on **Download** button.


[Back to Download Page](#)

## Javascript - App42 Javascript Cloud API's

Javascript SDK library to develop HTML5 and Web based Applications. Build simple to complex applications in just a few minutes without having to worry about its complexities.

Manage your application and its data using [AppHQ - App42 Management Console](#)

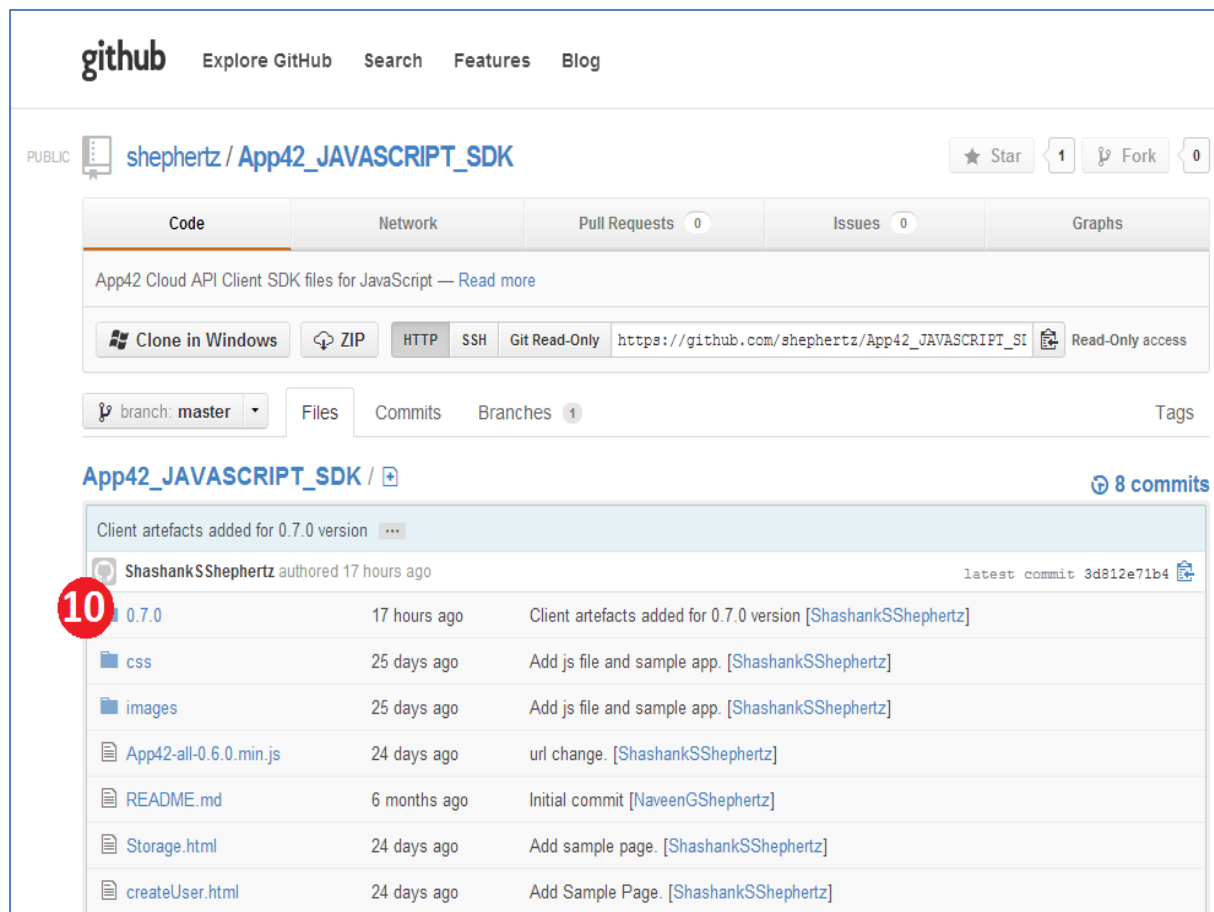
Create an account, by just providing simple details and you're all set to go.

Below are some useful links to get you started

- [Quick start guide for App42 beginners](#)
- [Javascript Developer Guide](#)
- [Javascript API's \(Coming Soon\)](#)
- [Videos - How to develop using Javascript SDK \(Coming Soon\)](#)

**9** [Download](#) [Read Online](#)

## 10. Select the version of JavaScript SDK to download.



github Explore GitHub Search Features Blog

PUBLIC shephertz / App42\_JAVASCRIPT\_SDK [★ Star](#) 1 [Fork](#) 0

Code Network Pull Requests 0 Issues 0 Graphs

App42 Cloud API Client SDK files for JavaScript — [Read more](#)

[Clone in Windows](#) [ZIP](#) [HTTP](#) [SSH](#) [Git Read-Only](#) [https://github.com/shephertz/App42\\_JAVASCRIPT\\_SDK](https://github.com/shephertz/App42_JAVASCRIPT_SDK) [Read-Only access](#)

branch: master Files Commits Branches 1 Tags

App42\_JAVASCRIPT\_SDK / [8 commits](#)

Client artefacts added for 0.7.0 version ...

ShashankSShephertz authored 17 hours ago latest commit 3d812e71b4

**10** 0.7.0 17 hours ago Client artefacts added for 0.7.0 version [ShashankSShephertz]

css 25 days ago Add js file and sample app. [ShashankSShephertz]

images 25 days ago Add js file and sample app. [ShashankSShephertz]

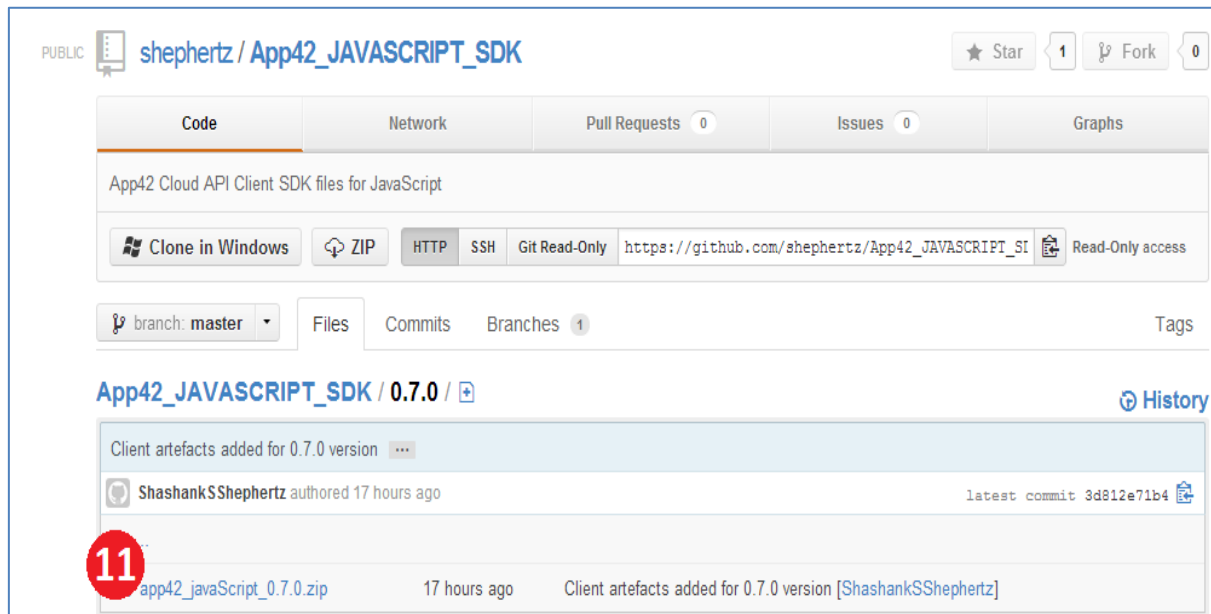
App42-all-0.6.0.min.js 24 days ago url change. [ShashankSShephertz]

README.md 6 months ago Initial commit [NaveenGShephertz]

Storage.html 24 days ago Add sample page. [ShashankSShephertz]

createUser.html 24 days ago Add Sample Page. [ShashankSShephertz]

11. Save the SDK zip file and unzip on your local system. Unzip file will contain sample folder which can be referred for detailed usage of SDK.



12. To integrate JavaScript SDK with your project:

- i. Include `App42-all-x.x.x.min.js` in your project.
- ii. Include the following script statement in your project:

```
<script type="text/javascript" src="App42-all-0.6.0.min.js"></script>
```

- iii. Find the sample code and initialize apiKey and secretKey as mentioned below:

```
App42.initialize("API KEY","SECRET KEY");

var user = new App42User();
var userName = "Nick";
var pwd = "*****";
var email = "nick@gmail.com";
var result ;
    user.createUser(userName, pwd, email,{
        success: function(object) {
            test( "createUser", function() {
                var userObj = JSON.parse(object);
                result = userObj.app42.response.success;
                console.log(result)
            });
        },
        error: function(error) {

        }
    });
```

- iv. Save and run.

Log in to [App42 Management Console- AppHQ](#) to manage your Apps.

Refer to our [Documentation](#) for other language specific Quick Guides.

For any queries, write to us at: [support@shephertz.com](mailto:support@shephertz.com).

