



ESG Ratings & Climate Search Tool

Explore the Implied Temperature Rise, Decarbonization Targets, MSCI ESG Rating and key ESG issues of over 2,900 companies

We are proud to be a leader in driving ESG and Climate transparency to help provide investors with much needed clarity as they sharpen their focus on the financial impact of climate change and raise awareness of the value of ESG data and ratings and improve disclosure standards.

Our public ESG Ratings & Climate corporate search tool allows you to search over 2,900 companies; constituents of the MSCI ACWI Index. You can search by company name or ticker to view the Implied Temperature Rise, Decarbonization Target, ESG Rating, the ESG Rating history, the ESG rating distribution by industry, industry-specific ESG Key Issues and how the company compares with its industry peers.

Search by company or ticker



JPMORGAN CHASE & CO.
(JPM)

Industry: Banks
Country/Region: United States of America

CLIMATE



IMPLIED TEMPERATURE RISE

1.77°C

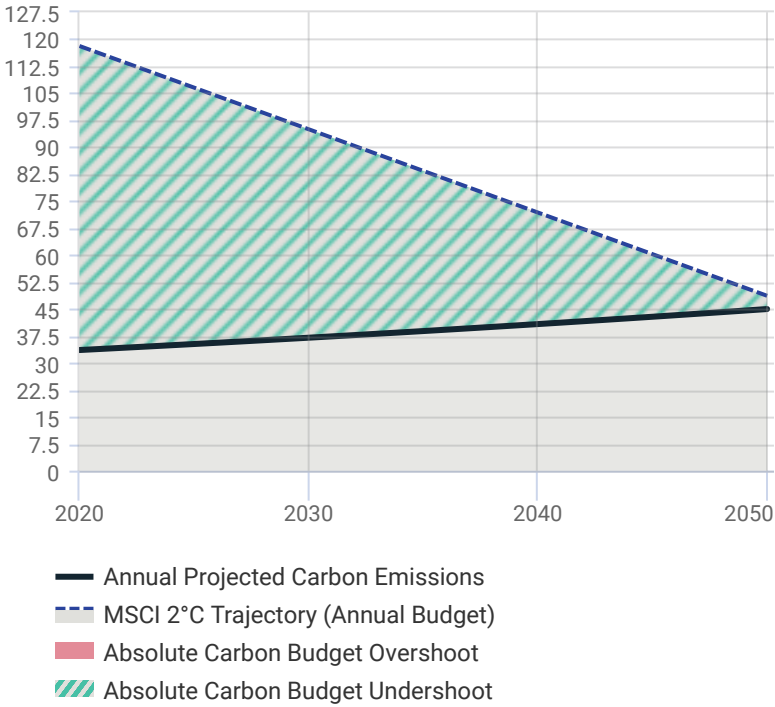
LAGGING ≥ 3.85°C	MISALIGNED > 2°C - < 3.85°C	2°C ALIGNED ≤ 2°C
---------------------	--------------------------------	----------------------

JPMORGAN CHASE & CO. has an Implied Temperature Rise of 1.77°C and is on track for warming that aligns with global climate goals.
(1)

2°C Trajectory

Absolute emissions [Megatons CO2e]





Decarbonization data as of March 08, 2022

[Learn more about Implied Temperature Rise](#)

Decarbonization Target

Does JPMORGAN CHASE & CO. have a decarbonization target?

YES

Does JPMORGAN CHASE & CO. have a decarbonization target that is considered in the calculation of Implied Temperature Rise?

YES

Target Year

2020

Comprehensiveness
% of company footprint covered by target

2.33%

Ambition
Projected reduction per year to meet stated target*

0.97% p.a.

Target data as of March 08, 2022

[Learn more about MSCI's Climate Target and Commitments Dataset](#)

If you are JPMORGAN CHASE & CO., and you would like to update your targets or emissions data, we invite you to visit our [ESG Issuer Communications Portal](#)

(1) [Implied Temperature Rise Methodology - Executive Summary](#)

*Projected reduction per year: This figure indicates the reduction per year of absolute emissions if the target is fully met until the stated target year. A negative number corresponds to a decrease in absolute emissions (for example -5% is an annual reduction of 5% per year). A positive figure corresponds to an increase in absolute emission. This can be caused by targets which do not cover all emissions or are intensity based and therefore do not lead to a reduction of absolute emissions.

ESG

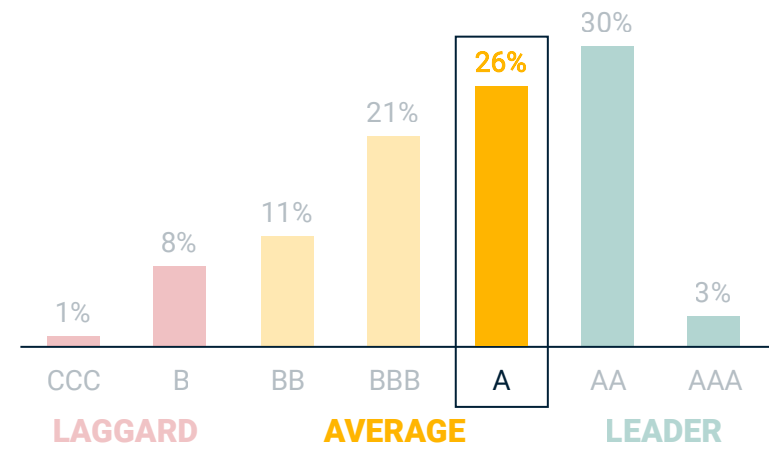




JPM is **average** among 192 companies in the **banks industry**.

ESG Rating distribution

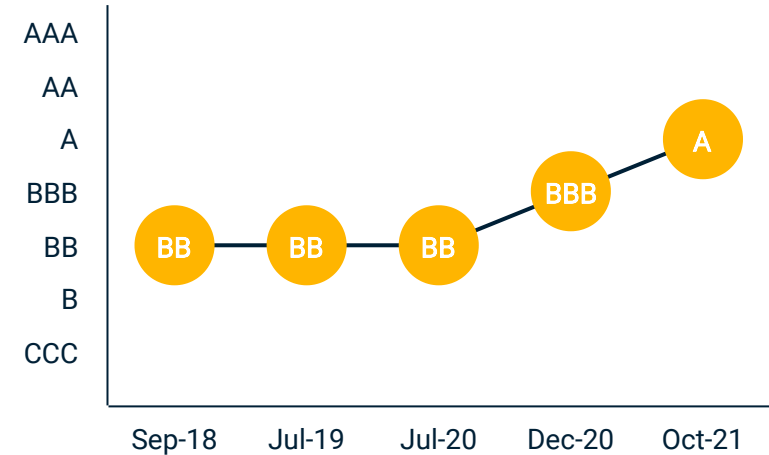
Universe: MSCI ACWI Index constituents banks, n=192.



JPM was upgraded in October, 2021.

ESG Rating history

MSCI ESG Rating history data over the last five years or since records began.



We focus on the key issues material to the **banks industry**. Here is how **JPM** compares to industry peers. For more details, visit the [ESG investing page](#).

ESG LAGGARD

CORPORATE BEHAVIOR

CONSUMER FINANCIAL PROTECTION

AVERAGE

CORPORATE GOVERNANCE

HUMAN CAPITAL DEVELOPMENT

ESG LEADER

FINANCING ENVIRONMENTAL IMPACT

ACCESS TO FINANCE



Download Implied Temperature Rise Methodology

Download ESG Ratings Methodology

This information is subject MSCI Inc’s and MSCI ESG Research LLC’s terms of use that you can find here: <https://www.msci.com/terms-of-use> and here [additional-terms-of-use-msci-esg-research-llc](#)

This information may not be used for corporate financing purposes (including, without limitation, ESG-linked loans, credit facilities, securities or structured products), as a basis for any financial instruments or products (including, without limitation, passively managed funds and index-linked derivative securities) or other products or services, to manage any funds or portfolios, to verify or correct data in any other compilation of data or index, to create any derivative works, nor to create any other data or index (custom or otherwise), without MSCI's prior written permission.

Want to learn more?

Please contact use if you would like to learn more about how we can help you integrate ESG and Climate insights into your investment process.

Contact Us

Additional Resources

ESG Ratings

ESG Ratings aim to measure a company’s resilience to long-term, financially relevant ESG risks. We leverage artificial intelligence (AI) and alternative data to deliver dynamic investment-relevant insights.

Read More

Implied Temperature Rise

Designed to show the temperature alignment of your investments with global climate targets.

Learn More

Index Profile Tool

Explore ESG and climate metrics for all MSCI equity, fixed income and blended indexes regulated by the EU.



[Explore More](#)

ESG Funds Rating

ESG Fund Ratings aim to measure the resilience of mutual funds and ETFs to long term risks and opportunities.

[Learn More](#)

ESG Materiality Map

Explore E, S & G Key Issues by GICS® sub-industry or sector and their contribution to companies' ESG Ratings.

[Explore the Map](#)

MSCI App

Track ESG Ratings and real-time MSCI Index performance, anytime, anywhere.

[Learn More](#)

