
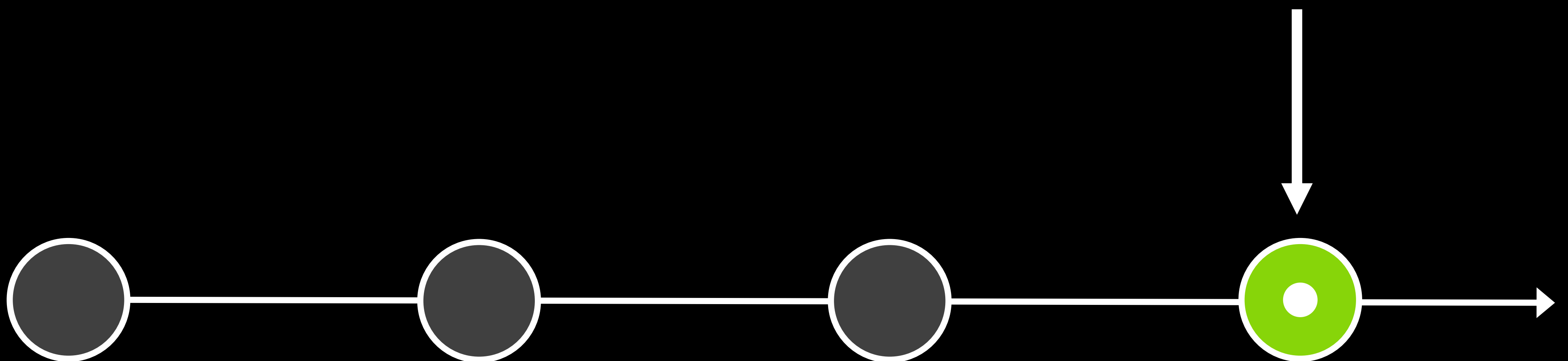



5 tips Clean

Commits



git

+



GitHub

SWIPE →

in Nabi Karampoor

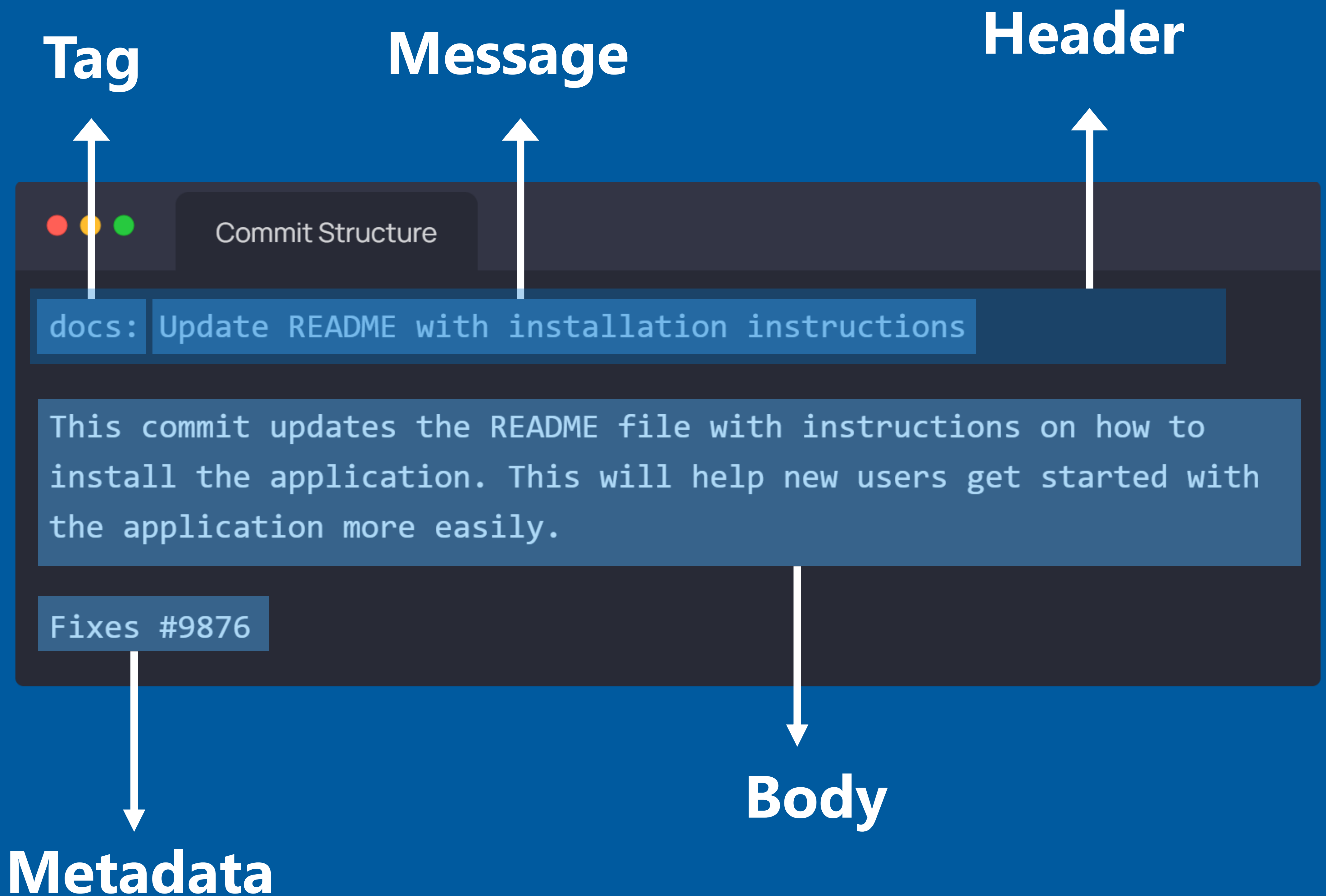
Why it's important?

**Clean commits with clear
and descriptive messages**

**enables easier collaboration
among developers,**

**and simplify the process of
debugging and maintaining
codebases.**

Commit Structure



1

Use Commit Tag

Tag in Commits indicates the type of change made.



docs: [tag]

docs: Update README with installation instructions

----- some various types of commit tags -----

feat: [a new feature]

fix: [a bug fix]

refactor: [code restructuring]

test: [test-related changes]

docs: [documentation updates]

style: [code formatting]

perf: [improve the performance of the code]

config: [changes to configuration files]

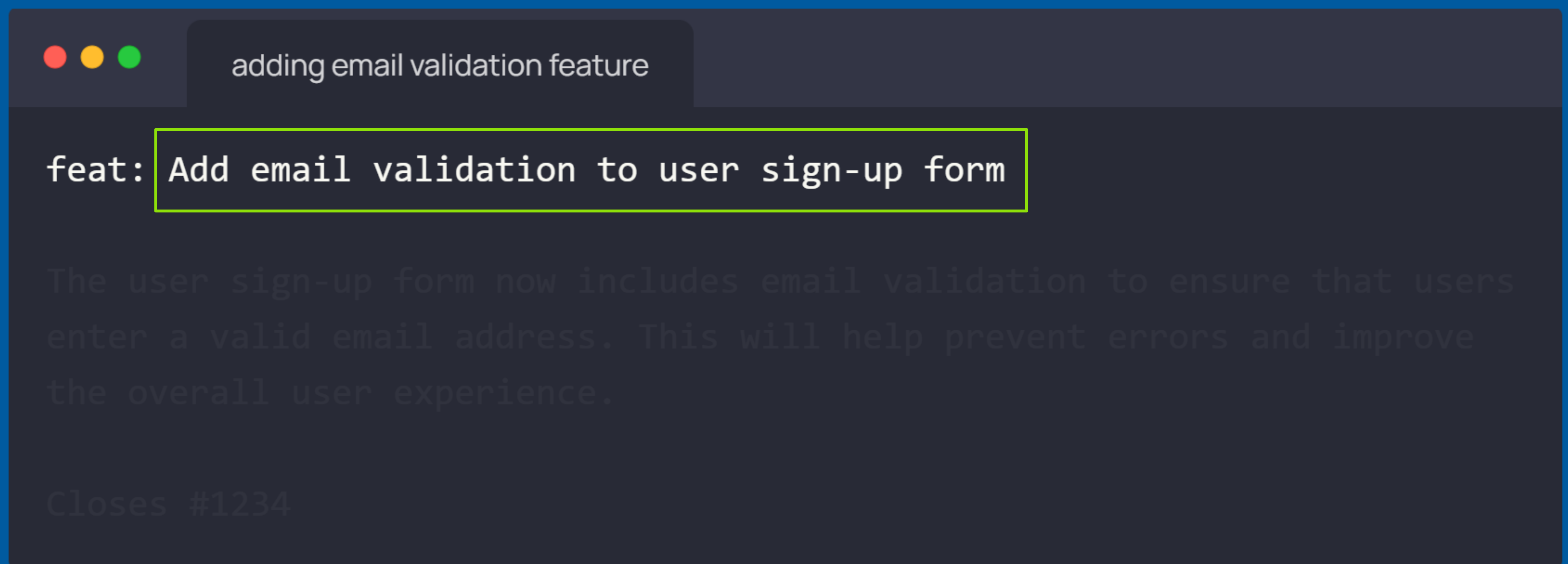
security: [changes that improve the security of the codebase]

revert: [undo or revert previous changes]

...

2 Keep it simple and focused

Each commit should represent a single logical change.

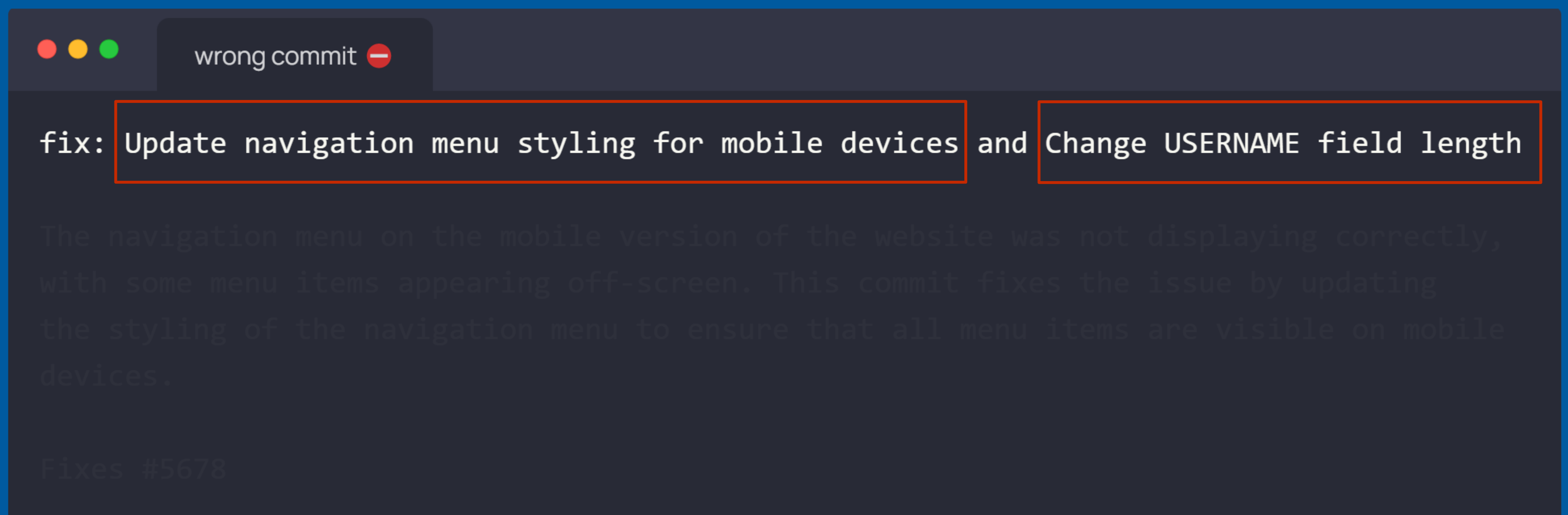


```
adding email validation feature

feat: Add email validation to user sign-up form

The user sign-up form now includes email validation to ensure that users
enter a valid email address. This will help prevent errors and improve
the overall user experience.

Closes #1234
```



```
wrong commit -

fix: Update navigation menu styling for mobile devices and Change USERNAME field length

The navigation menu on the mobile version of the website was not displaying correctly,
with some menu items appearing off-screen. This commit fixes the issue by updating
the styling of the navigation menu to ensure that all menu items are visible on mobile
devices.

Fixes #5678
```


3

clear and descriptive message

The commit message should summarize the changes you made in the commit. It should be brief and descriptive.

```
Correct Commit Message ✓  
  
feat: Add user authentication feature  
-----  
refactor: Simplify data processing logic  
-----  
docs: Update README with installation instructions  
-----  
fix: Correct invalid link in footer
```

```
Wrong Commit Message ✗  
  
fix: Remove some errors  
-----  
refactor: Changed code  
-----  
docs: add information  
-----  
fix: Fixed bug
```

⚠ It should start with a **verb** in the present tense.

- + **Fix** typo in README.md
- + **Add** new feature to homepage.
- **Adding** new ...
- **Fixed** typo ...

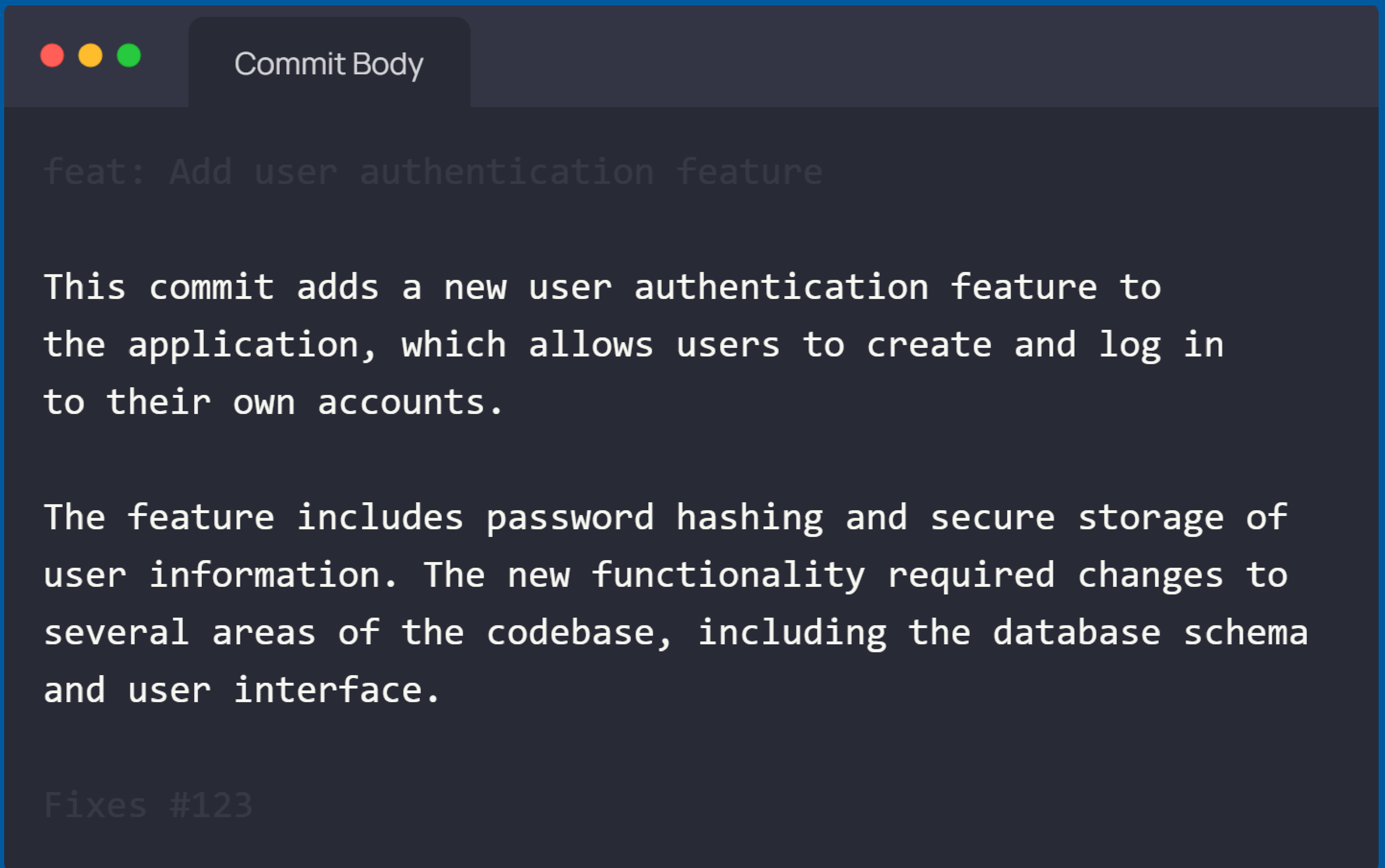
⚠ Keep the commit message under **72** characters.

- + Proper format for correct display in log/tools.

4

Add details in the body

If the change is complex, you can add additional details in the commit message body.



```
feat: Add user authentication feature

This commit adds a new user authentication feature to
the application, which allows users to create and log in
to their own accounts.

The feature includes password hashing and secure storage of
user information. The new functionality required changes to
several areas of the codebase, including the database schema
and user interface.

Fixes #123
```

💡 Proper grammar and punctuation help make the commit message clear and easy to read.

5

Use Commit Reference

It helps to provide additional context and traceability for the changes made in the commit.



Commit Reference

```
// header
// body

/* Use Fixes to indicate that the commit resolves the issue completely.*/

Fixes #1234
```



Commit Reference

```
// header
// body

/* Use Closes to indicate that the commit closes the issue, but there may be
   additional work to fully resolve it..*/

Closes #1234
```



Commit Reference

```
// header

// body

No issues or pull requests associated with this commit.
```




Nabi Karampoor

Do you like this?

- Please follow me
- Click on the notification bell on my profile

@thisisnabi

