

Name

(Entre product name here)

SKU

Some text

Category

Catégorie 1, Catégorie 3

Brand

None, Red Shoe

Picture

Carousel goes here. This is the carousel that is drawn on the product list. It displays all the pictures in the media Tab.

Description

**B** *I* U abc style      

Some text

A second line of text

The buttons below takes you back to the product list

Delete product

Cancel

Create / Update Product

Select one of the ticket types below or [Add new ticket](#)

Ticket Type	Price	Stock	Min Order	Max Order	Private
<a href="#">VIP</a>	1000 \$	20	1	Unlimited	<input type="checkbox"/>

[First](#)
[Previous](#)
[1](#)
[2](#)
[3](#)
[Next](#)
[Last](#)

☐ Display Stock on Website

```

Product.Variation.Name = "__EVENT_VARIATION__"
Product.Variation.Name = "__TICKET_TYPE__"
Product.VariationValue.value = "VIP"
Product.Variation2ProductPrice.minOrder=1
Product.Variation2ProductPrice.maxOrder=-1
Product.Variation2ProductPrice.xprivate= false
    
```

The buttons below takes you back to the product list

[Delete product](#)

[Create / Update Product](#)

[Cancel](#)

Select one of the ticket types below or [Add new ticket](#)

Ticket Type	Price	Stock	Min Order	Max Order	Private
VIP	1000 \$	20	1	Unlimited	<input type="checkbox"/>

Ticket Type

Price

Stock

Min Order Limit

Max Order Limit

☐ Private

Delete Ticket Type

[Cancel Add](#)

Add to Ticket Type

☐ Display

Last

The buttons below takes you back to the product list

Delete product



Create / Update Product

[Cancel](#)

## Sales

Now, Date to date, Later ▼ / / to / / 
 


## Featured

Now, Date to date, Later ▼ / / to / / 
 


[add](#) or [exclude](#) a period

+/-	Start Date^	En Date	Start Time	End Time	M	T	W	T	F	S	S
+	<a href="#">01/01/2001</a>	31/12/2001	10:00	14:00	<input type="checkbox"/>	<input type="checkbox"/>	<input type="checkbox"/>	<input checked="" type="checkbox"/>	<input checked="" type="checkbox"/>	<input checked="" type="checkbox"/>	<input type="checkbox"/>
+	<a href="#">01/01/2002</a>	31/12/2002	10:00	14:00	<input type="checkbox"/>	<input checked="" type="checkbox"/>	<input type="checkbox"/>	<input type="checkbox"/>	<input type="checkbox"/>	<input checked="" type="checkbox"/>	<input type="checkbox"/>
-	<a href="#">01/01/2003</a>	31/12/2003			<input type="checkbox"/>	<input checked="" type="checkbox"/>	<input type="checkbox"/>	<input type="checkbox"/>	<input checked="" type="checkbox"/>	<input checked="" type="checkbox"/>	<input type="checkbox"/>
-	<a href="#">01/01/2004</a>	31/12/2004			<input type="checkbox"/>	<input checked="" type="checkbox"/>	<input type="checkbox"/>	<input type="checkbox"/>	<input type="checkbox"/>	<input type="checkbox"/>	<input type="checkbox"/>

The buttons below takes you back to the product list

Delete product



Create / Update Product

[Cancel](#)

## Sales

Now, Date to date, Later ▼ / /  to / / 

## Featured

Now, Date to date, Later ▼ / /  to / / 

[add](#) or [exclude](#) a period

+/-	Start Date^	En Date	Start Time	End Time	M	T	W	T	F	S	S
+	<a href="#">01/01/2001</a>	31/12/2001	10:00	14:00	<input type="checkbox"/>	<input type="checkbox"/>	<input type="checkbox"/>	<input checked="" type="checkbox"/>	<input checked="" type="checkbox"/>	<input checked="" type="checkbox"/>	<input type="checkbox"/>
+	<a href="#">01/01/2001</a>							<input type="checkbox"/>	<input type="checkbox"/>	<input checked="" type="checkbox"/>	<input type="checkbox"/>
-	<a href="#">01/01/2001</a>							<input type="checkbox"/>	<input checked="" type="checkbox"/>	<input checked="" type="checkbox"/>	<input type="checkbox"/>
-	<a href="#">01/01/2001</a>							<input type="checkbox"/>	<input type="checkbox"/>	<input type="checkbox"/>	<input type="checkbox"/>

Create new Exclusion Period

From  To

Delete

Cancel

Update

The buttons below takes you back to the product list

Delete product

Create / Update Product

[Cancel](#)

Sales

Now, Date to date, Later ▼ / / to / /

Featured

Now, Date to date, Later ▼ / / to / /

[add](#) or [exclude](#) a period

+/-	Start	End	...	S	S
+	01/01			<input checked="" type="checkbox"/>	<input checked="" type="checkbox"/>
+	01/01			<input type="checkbox"/>	<input checked="" type="checkbox"/>
-	01/01			<input checked="" type="checkbox"/>	<input checked="" type="checkbox"/>
-	01/01			<input type="checkbox"/>	<input type="checkbox"/>

Create new Event Occurrence

Untimed event ▼ From 01/01/2001 10:00 To 11:00 31/12/2001

Start at  
 Start and end at

☐ Monday ... ☐ Sunday

[Cancel](#) [Create](#)

For untimed events,  
 "From" & "To" time are not displayed and are stored as 00:00 to 23:59

For Start at events  
 "To" time is not displayed but stored with the same value as start

For Start and end at events  
 bot time are dsplayed.

Note that "From" and "To" dates are always displayed

The buttons below takes you back to the product list

[Delete product](#)

[Create / Update Product](#)

[Cancel](#)

Select an existing POI to bind it to this product or [Create a new one](#)

