

Hotel Management



RoomType

- ☐ Deluxe
- ☐ Standard
- ☐ Suite

Channel

- ☐ Direct
- ☐ OTA
- ☐ Travel Agent

Year

2023 2025

2024 2026

month

All

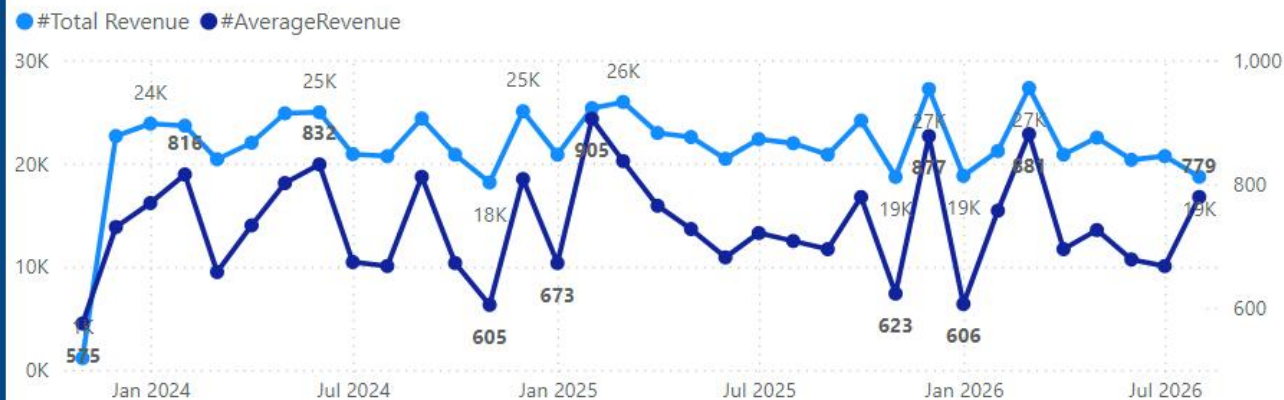
Revenue Analysis

#Booking ID	#TotalRevenue	#NetRevenue	#CommissionAmount	#GrossMargin	#AverageRevenue	#RevenuePerNight
1000	737200	676,927.50	60,272.50	1.09	737.20	148.36

#Total and Average Revenue for Months



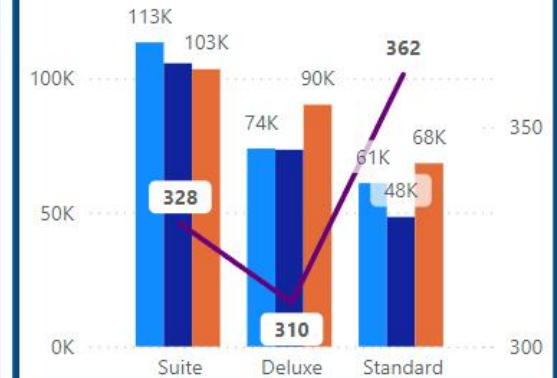
#Total and Average Revenue by Date



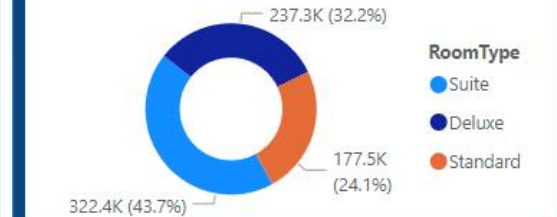
Room Type Analysis

Room and Channel Type

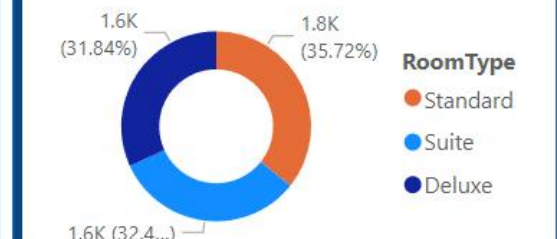
Channel: Direct (Blue), OTA (Dark Blue), Travel A... (Orange), #Bookin... (Purple)



Total Revenue by Room Type



Total Nights by Room Type



Hotel Management

The
ANALYST
DEEPER INSIGHTS

RoomType

- ☐ Deluxe
- ☐ Standard
- ☐ Suite

Channel

- ☐ Direct
- ☐ OTA
- ☐ Travel Agent

Year

2023 2025

2024 2026

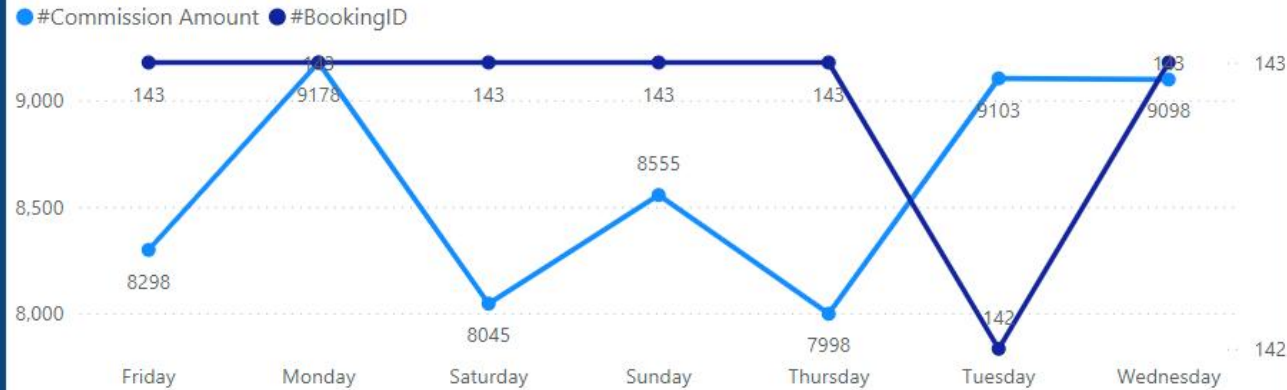
month

All

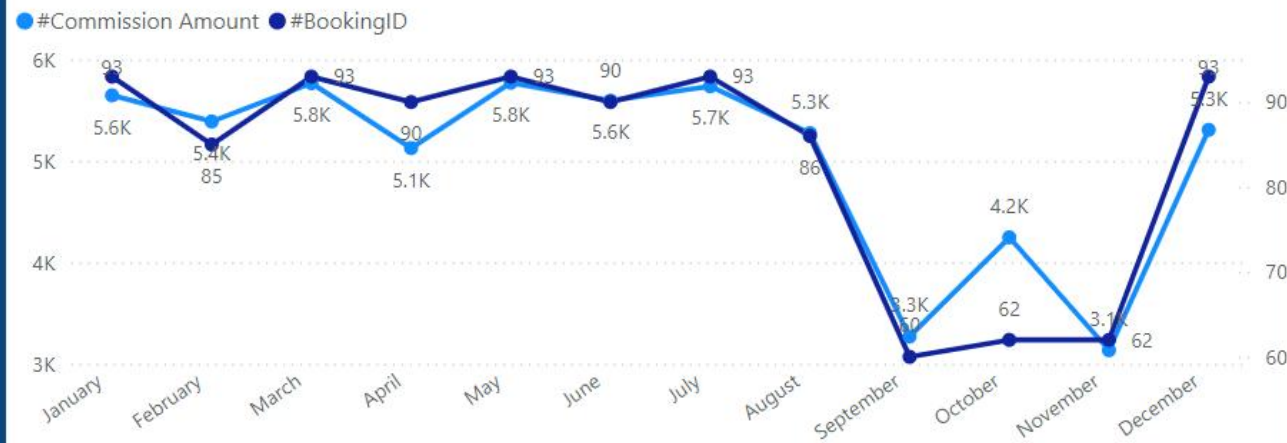
Commission Analysis & trends

#Booking ID	#TotalRevenue	#NetRevenue	#CommissionAmount	#GrossMargin	#AverageRevenue	#RevenuePerNight
1000	737200	676,927.50	60,272.50	1.09	737.20	148.36

Daily Trends

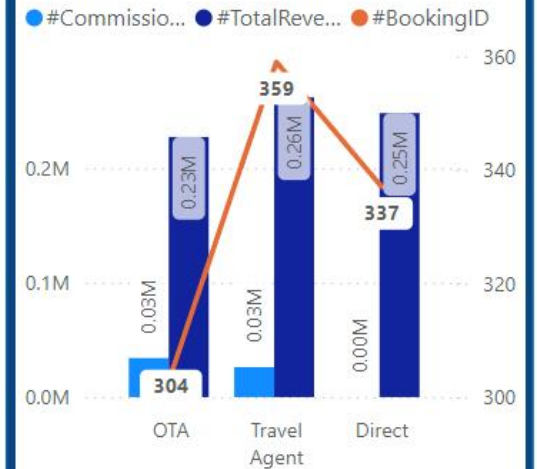


Seasonal Trends

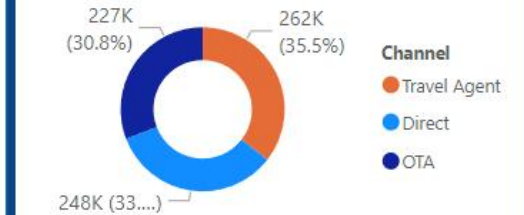


Channel Performance

Room Commission Analysis



Total Revenue by Channel



Total Nights by Channel

