



# Restaurant Dashboard

Executive Overview

Menu & Items

Branches & Operations

239.77K

Total Sales

2000

Total Orders

3.03

Avg Rating

13.52K

Total Tips

119.89

Average Order Value

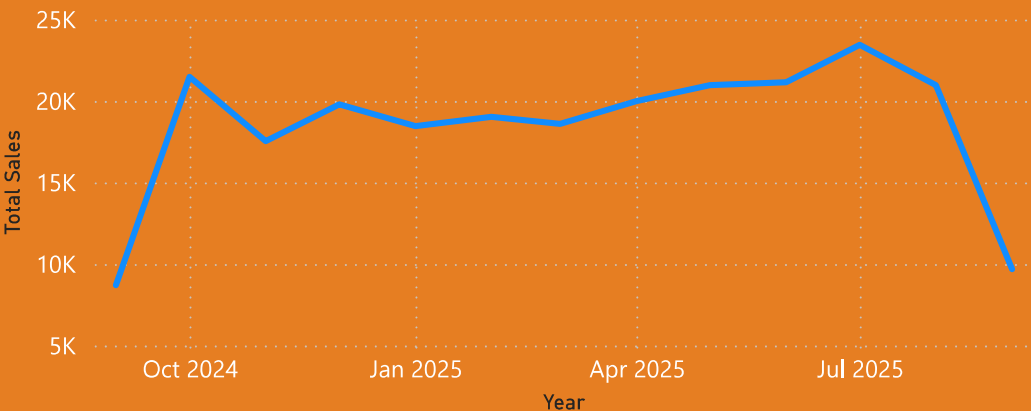
orderdate

9/17/2024

9/17/2025

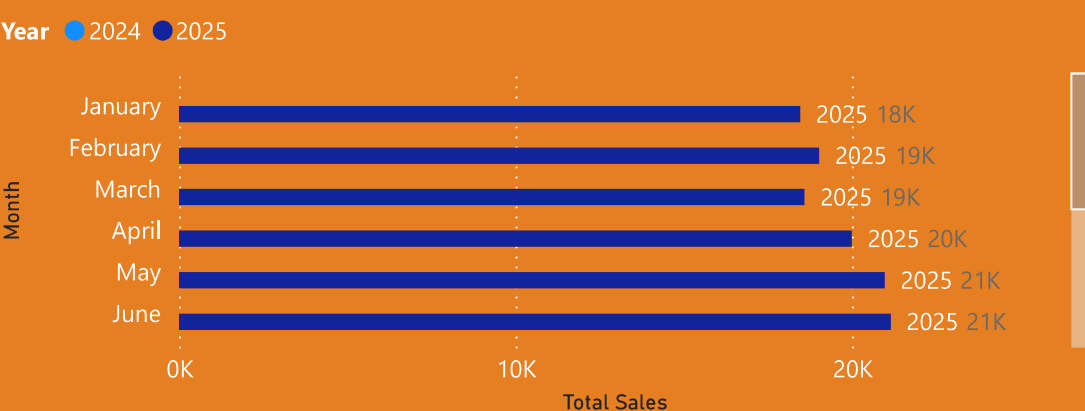
## Total Sales

by Year, Quarter and Month



## Total Sales

by Month and Year



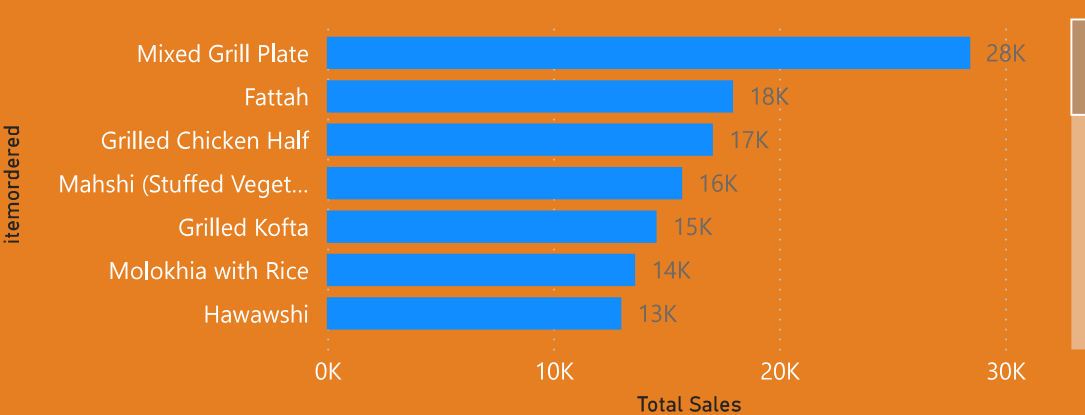
## Total Sales, Avg Rating and Total Orders

by branchcity



## Total Sales

by itemordered



branchcity

☐ Alexandria

☐ Cairo

☐ Giza

☐ Mansoura

☐ Tanta

ordertype

☐ Delivery

☐ Dine-in

☐ Takeaway

category

☐ Dessert

☐ Drink

☐ Food



# Restaurant Dashboard

Executive Overview

Menu & Items

Branches & Operations

24

Distinct Items

175K

Item Sales

Mixed Grill  
Plate

Top Item Name

22K

Top Item Sales ValueTop It...

3

Distinct Categories

category

- ☐ Dessert
- ☐ Drink
- ☐ Food

branchcity

All

ordertype

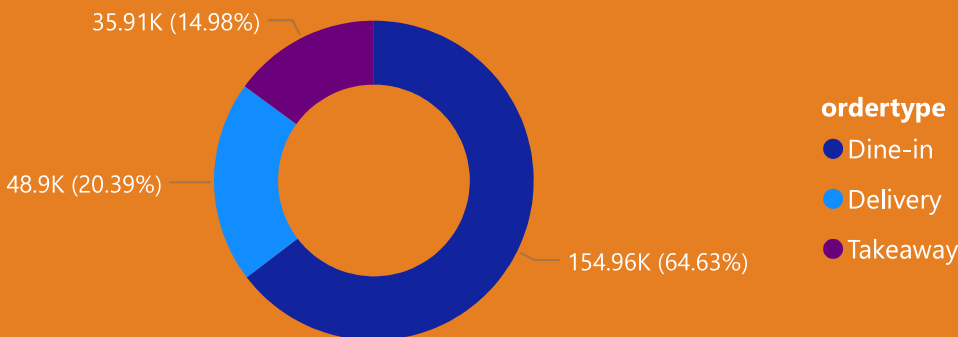
- ☐ Delivery
- ☐ Dine-in
- ☐ Takeaway

Month

- ☐ January
- ☐ February
- ☐ March
- ☐ April
- ☐ May
- ☐ June
- ☐ July
- ☐ August
- ☐ September

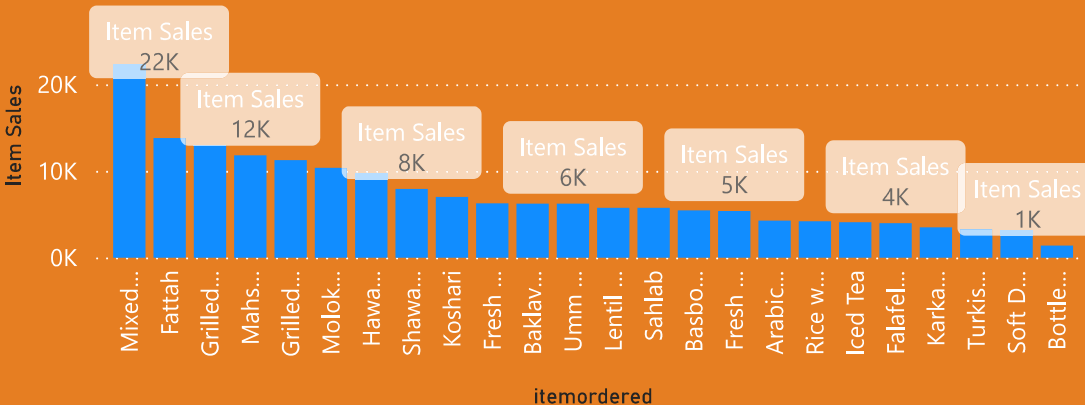
## Total Sales

by ordertype



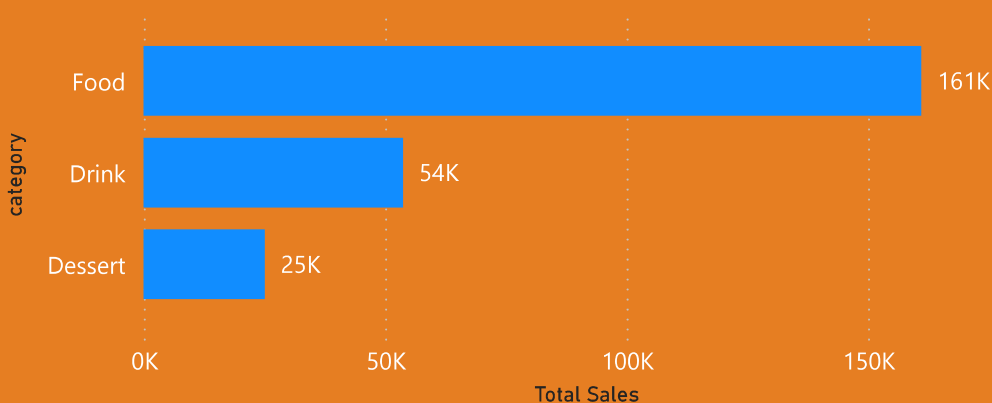
## Item Sales

by itemordered



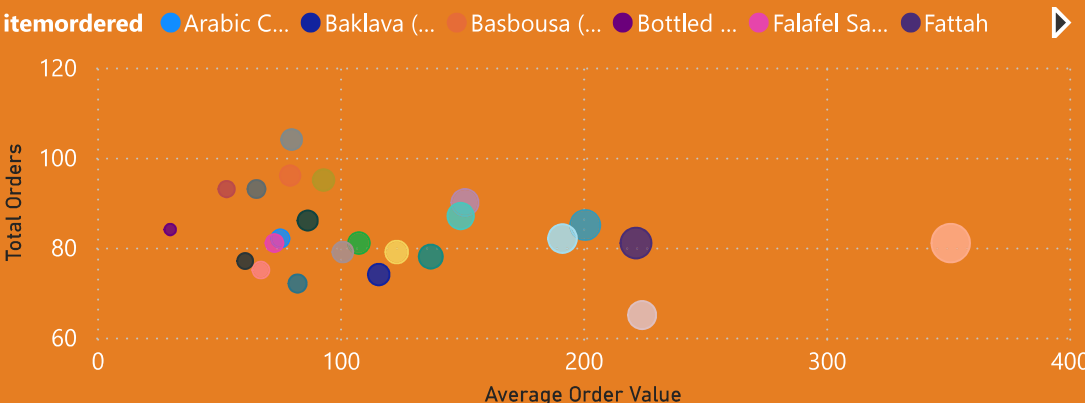
## Total Sales and Item Sales

by category



## Average Order Value, Total Orders and Item Sales

by itemordered





# Restaurant Dashboard

Executive Overview

Menu & Items

Branches & Operations

1803

Customer Count

2.90

Avg Party Size

3840

Loyalty Points Total

0.06

Tip %

Cairo

Top Branch

servername

- ☐ Amr
- ☐ Dina
- ☐ Hassan
- ☐ Karim
- ☐ Laila
- ☐ Mona
- ☐ Omar
- ☐ Salma

branchcity

All

ordertype

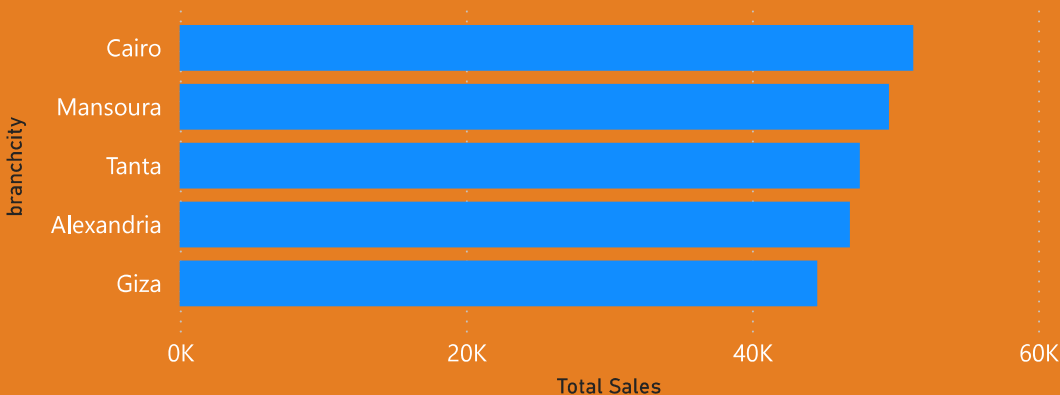
- ☐ Delivery
- ☐ Dine-in
- ☐ Takeaway

paymentmet...

- ☐ Card
- ☐ Cash
- ☐ Mobile Wallet

## Total Sales

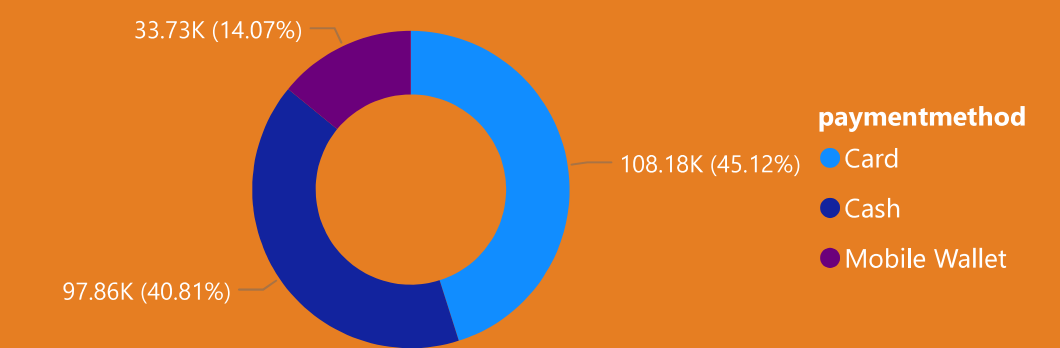
by branchcity



servername	Total Sales	Total Orders	Avg Rating	Tip %
Amr	31,897.16	253	3.11	0.07
Dina	32,408.72	255	3.09	0.07
Hassan	27,515.79	232	3.04	0.05
Karim	29,218.48	244	3.00	0.05
Laila	31,761.73	260	2.98	0.05
Mona	29,584.60	261	3.01	0.07
Omar	23,977.00	225	3.09	0.06
Salma	33,406.58	270	2.93	0.06
Total	239,770.06	2000	3.03	0.06

## Total Sales

by paymentmethod



## Total Sales

by branchcity and ordertype

ordertype

