



Supplier Quality Analysis Dashboard | 2014

☒ Downtime Hours
☐ Defected Qty



FILTERS

Select Year
2014

Select Month
(All)

Select Region
(All)

Select Plant
(All)

Select Material Type
(All)

Select Category
(All)

Select Defect Impact
(All)

Select Defect Type
(All)

Select Defect Type
(All)

Select Defect Type
(All)

Select Defect Type
(All)

Select Defect Type
(All)

Select Defect Type
(All)

Select Defect Type
(All)

Select Defect Type
(All)

Select Defect Type
(All)

Select Defect Type
(All)

Select Defect Type
(All)

Select Defect Type
(All)

Select Defect Type
(All)

Select Defect Type
(All)

Select Defect Type
(All)

Select Defect Type
(All)

Select Defect Type
(All)

Select Defect Type
(All)

Select Defect Type
(All)

Select Defect Type
(All)

Select Defect Type
(All)

Select Defect Type
(All)

Select Defect Type
(All)

Select Defect Type
(All)

Defected Quantity

2.8M

▲ 152.5% vs. last month

Downtime Hours

106hr

▲ 90.5% vs. last month

Worst 3 Performance by :

Vendor	D-zohex	16 hr
	O-ace	16 hr
	Latgotrax	8 hr

Material	Mechanicals	6 hr
	Controllers	3 hr
	Electrolytes	2 hr

Plant	Joliet	4 hr
	Naperville	3 hr
	Green Bay	2 hr

Defect	Film Not Intact	8 hr
	Incorrect Dimensions	5 hr
	Foreign objects found	3 hr

Top 5 D

Foreign

Incorrect

Foreign

Misc

Film No

-- Instructions --

Hover over the chart to see more information.

Click on the chart to [filter](#) the entire Dashboard.

Click the switch icon on the top right corner to open the [filter menu](#).

Click the switch icon on the top right corner to Switch between [Dashboards](#).

-- Metadata --

This Dashboard uses a dataset from The DEPI Constructor Dr. / Yasser A. Rahman

-- Authors --

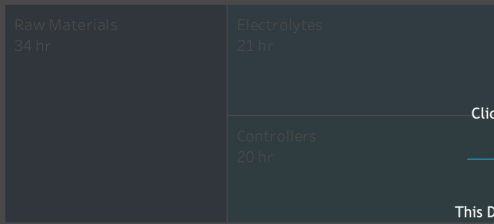
Mohamed Rabea Mohamed : <https://www.linkedin.com/in/mohamed-rabea-991373261/>

Karim Yoness Zaki : <https://www.linkedin.com/in/kareem-younis-a9127b2a5>

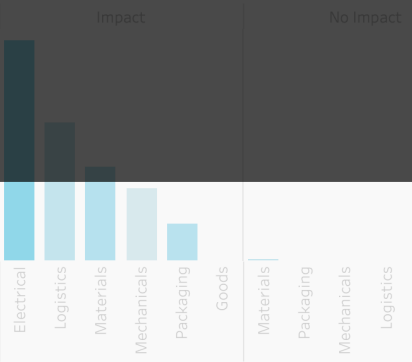
Rama Ehab Ahmed : <https://www.linkedin.com/in/rama-ehab-95557631b>

Kariman Samir : <https://www.linkedin.com/in/kariman-samir-854759222>

Total Downtime Hours By Material Type



Average Downtime Hours By Defect Type and Category




Mohamed Rabea Mohamed : <https://www.linkedin.com/in/mohamed-rabea-991373261/>

Karim Yoness Zaki : <https://www.linkedin.com/in/kareem-younis-a9127b2a5>

Rama Ehab Ahmed : <https://www.linkedin.com/in/rama-ehab-95557631b>

Kariman Samir : <https://www.linkedin.com/in/kariman-samir-854759222>




© 2024 Mapbox © OpenStreetMap



Not Cer
Out of S
Incorrec
Misc
Bad Par

© 2024 Mapbox © OpenStreetMap

(All) 



Supplier Quality Analysis Dashboard | 2014

○ Downtime Hours
● Defected Qty



Defected Quantity

2.8M

▲ 152.5% vs. last month

Downtime Hours

106hr

▲ 90.5% vs. last month

Worst 3 Performance by :

Vendor	hotity	204k
	O-ace	183k
	Plextech	171k
Material	Electrolytes	53k
	Pump	42k
	Composites	32k

Plant	Appleton	72k
	Joliet	65k
	Bangor	21k
Defect	Dirty Containers	120k
	Split hinges	113k
	Incorrect Dimensions	103k

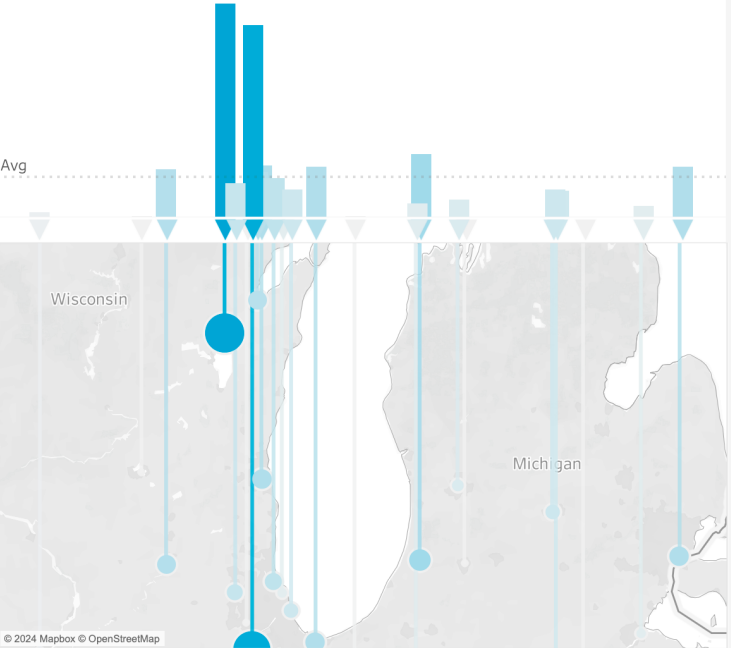
Top 5 Defects By Defected Qty

Not Certified	352k
Out of Spec	332k
Incorrect Dimensions	311k
Misc	203k
Bad Parameters	186k

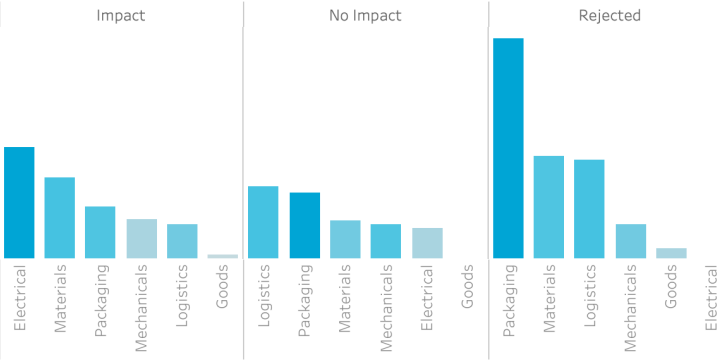
Total Defected Qty By Material Type



Average Defected Qty By Plant



Average Defected Qty By Defect Type and Category






Supplier Quality Analysis Dashboard | 2014

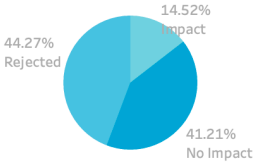
○ Downtime Hours
● Defected Qty



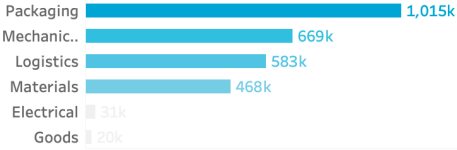
Vendor by Average Defected Qty



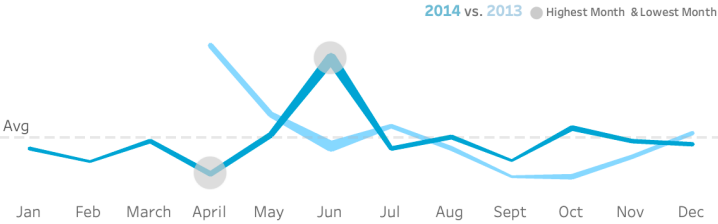
Defected Qty share by Defect type



Top 5 Defects by Total Defected Qty



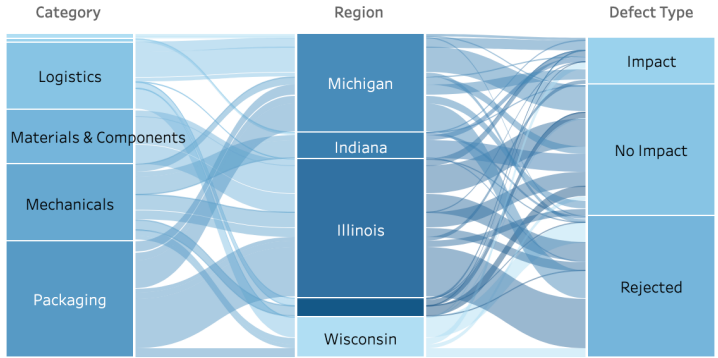
Average Defected Qty Over Months



Spiral Average Defected Qty trends



Total of Defected Qty By Category



Avg. Defected Qty By Category

