

⌵

Sales Dashboard

2019

2020

2021

2022

Current Year Sales

746K

Previous Year Sales

614K

Sales Growth

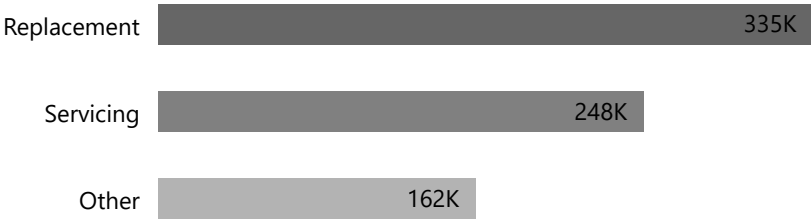
21.4%

Total_Sales

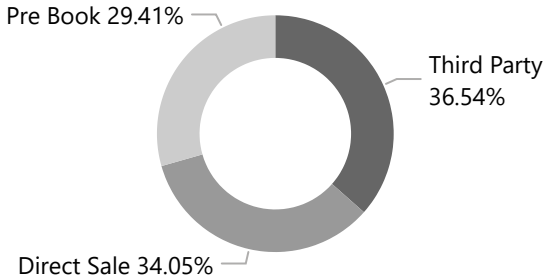
2.33M



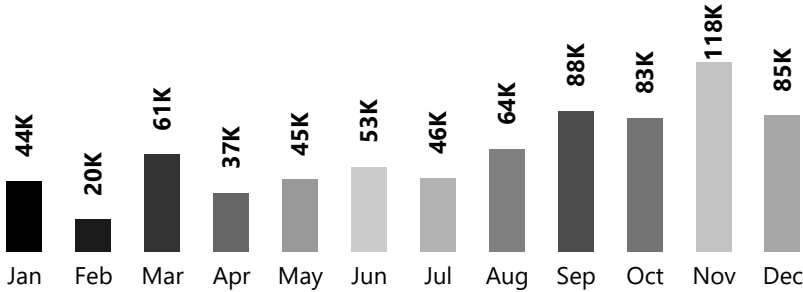
Sales



Sale Type



Monthly Sale





Sales Dashboard

2019

2020

2021

2022



Current Year Sales

746K



Previous Year Sales

614K



Sales Growth

21.4%




Total_Sales

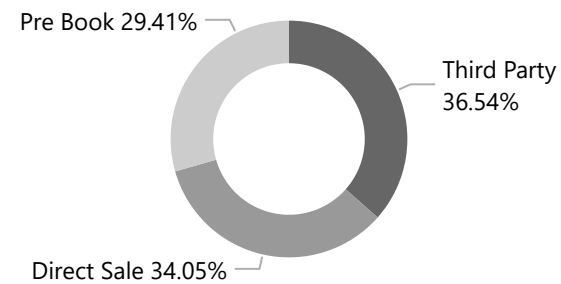
2.33M



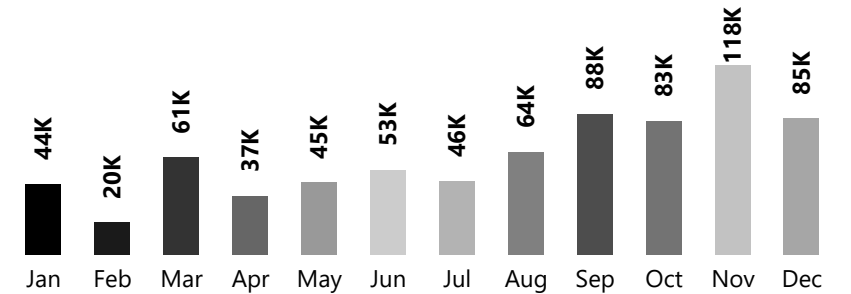
Sales



Sale Type



Monthly Sale



✕ Sales Dashboard

2019

2020

2021

2022

Ship Mode

First Class

Same Day

Second Class

Standard Class

Region

Central

East

South

West

Segment

Replacement

Servicing

Other

Category

Direct Sale

Pre Book

Third Party

Previous Year Sales

614K



Sales Growth

21.4%




Total_Sales

2.33M



Sale Type



Monthly Sale

