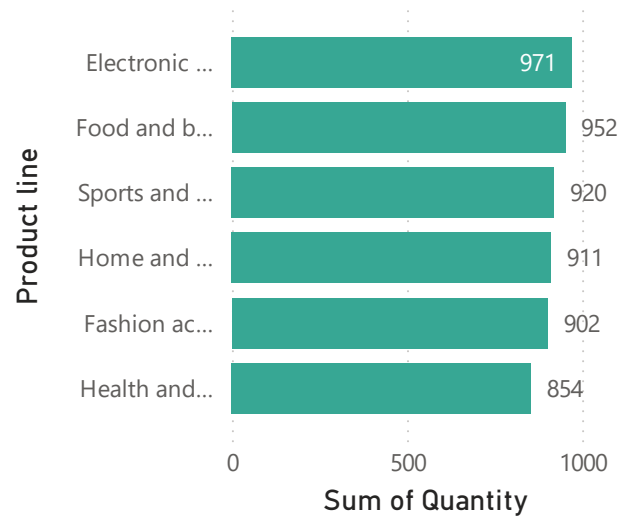


Sales Report for 1Qrt 2019

- ✓ ☐ January
- ✓ ☐ February
- ✓ ☐ March
- ✓ ☐ April
- ✓ ☐ May
- ✓ ☐ June
- ✓ ☐ July
- ✓ ☐ August
- ✓ ☐ September



307.59K

Sum of cogs

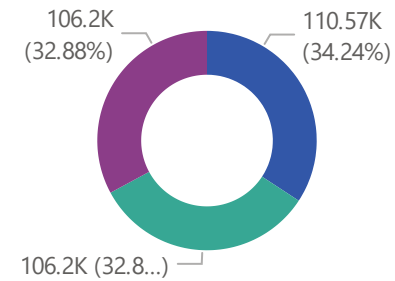
Quarter, Total

- ✓ ☐ Qtr 1
- ✓ ☐ Qtr 2
- ✓ ☐ Qtr 3
- ✓ ☐ Qtr 4

322.97K

Sum of Total

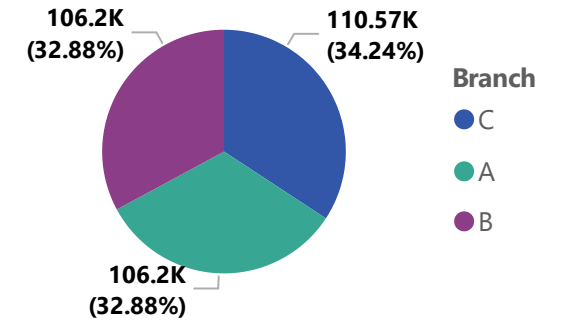
Sum of Total by City



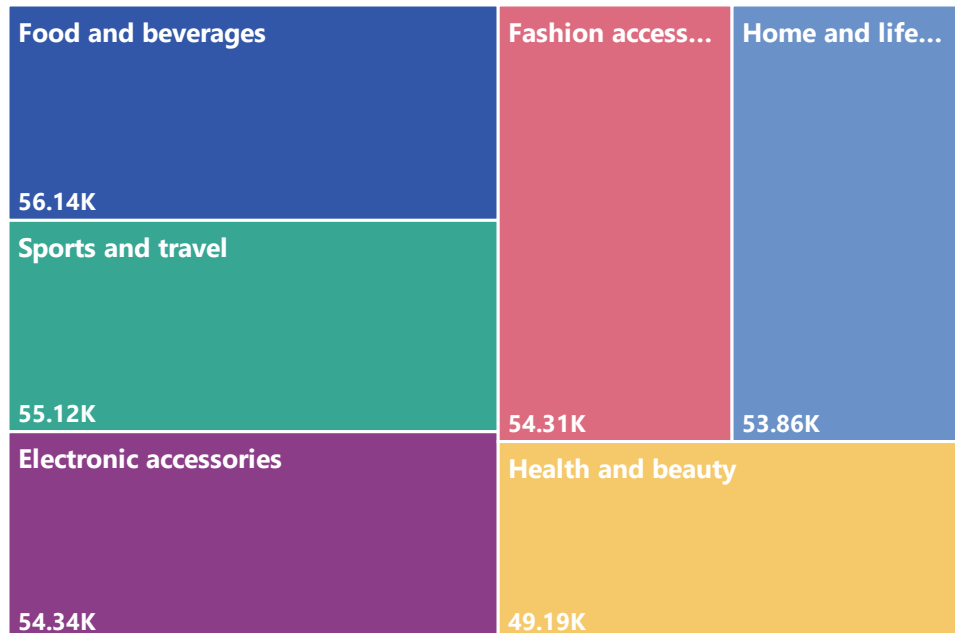
15.38K

Sum of gross income

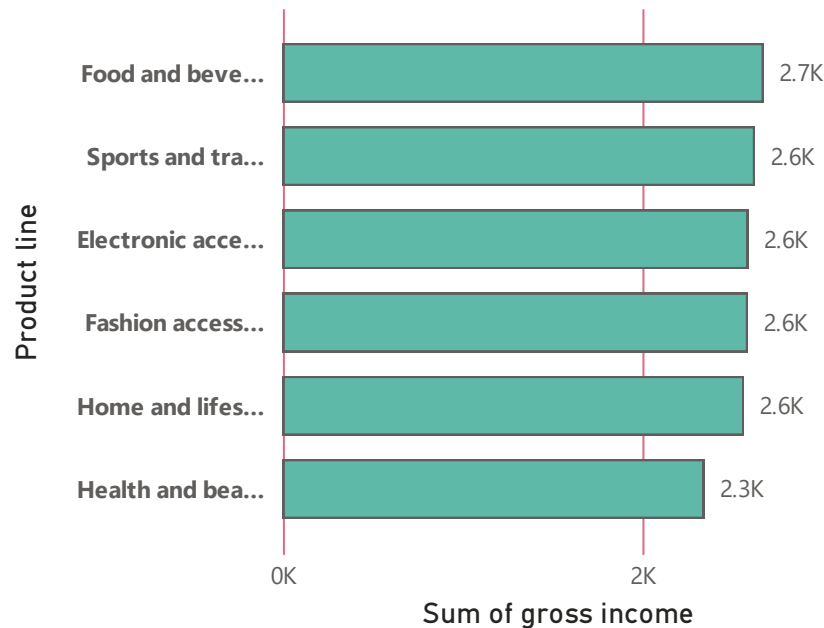
Sum of Total by Branch



Sum of Total by Product line



Sum of gross income by Product line



Sum of Total and Sum of gross income by Month

