











FILTERS

region	All
market	All
division	All




Growth Of Top 10 Products
From 2020 to 2021
All values in USD

Product	2020	2021	21 vs 20
AQ Electron 4 3600 Desktop Proce	3.0M	19.4M	 641.3%
AQ GT 21	0.8M	4.4M	 561.1%
AQ Home Allin1	0.7M	5.2M	 769.0%
AQ LION x1	0.0M	0.8M	 1719.5%
AQ LION x2	0.1M	0.9M	 1768.9%
AQ LION x3	0.1M	1.2M	 1792.3%
AQ Mx NB	0.0M	1.4M	 5723.5%
AQ Pen Drive DRC	0.6M	3.8M	 587.7%
AQ Smash 2	0.4M	11.2M	 2589.5%
AQ Zion Saga	0.7M	3.6M	 528.5%
Grand Total	6.4M	52.0M	808.0%

FILTERS

region	All
market	All

Divison Level Report
All values in USD

Division	2020	2021	21 vs 20
N & S	51.4M	94.7M	 184.4%
P & A	105.2M	338.4M	 321.5%
PC	40.1M	165.8M	 413.7%
Grand Total	196.7M	598.9M	304.5%

FILTERS

region	All
market	All
division	All

Top 5 Product

Product	Qty
AQ Gamers	3.4M
AQ Gamers Ms	4.0M
AQ Master wired x1 Ms	4.2M
AQ Master wireless x1	3.4M
AQ Master wireless x1 Ms	4.1M
Grand Total	19.0M

FILTERS

region	All
market	All
division	All

Bottom 5 Product

Product	Qty
AQ Gamer 1	51.7K
AQ GEN Z	63.1K
AQ Home Allin1	15.2K
AQ HOME Allin1 Gen 2	8.9K
AQ Smash 2	36.0K
Grand Total	174.9K

FILTERS

region	All
market	All
division	All

New Products -2021

Division	2020	2021
AQ Marquee P3		4.9M
AQ Marquee P4		1.7M
AQ Maxima Ms		13.7M
AQ MB Lito		2.8M
AQ MB Lito 2		2.3M
AQ Qwerty		22.0M
AQ Qwerty Ms		15.4M
AQ Trigger		20.7M
AQ Trigger Ms		17.9M
AQ Wi Power Dx3		17.2M
Grand Total		118.6M

FILTERS

region	All
market	All
division	All

Top 5 Country -2021

Country	2020	2021
Canada	12.2M	35.1M
India	49.8M	161.3M
South Korea	17.3M	49.0M
United Kingdom	8.1M	34.2M
USA	31.9M	87.8M
Grand Total	119.2M	367.2M