

SALES PERFORMACE ANALYSIS BY MOHAMMAD KHORSHED ALAM

MONTH

Jan

Feb

Mar

Apr

May

Jun

Jul

Aug

Sep

Oct

Nov

Dec

CATEGORY

Accessories

Electronics

CUSTO...

1K

PM 1K

Growth 0.0% ↑

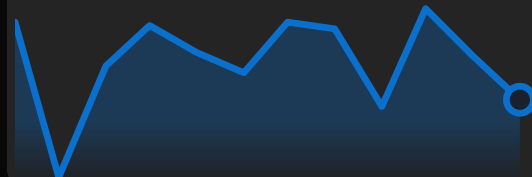


ORDERS

27K

PM 25K

Growth 8.8% ↑

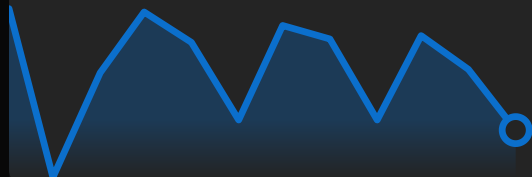


REVENUE

\$36M

PM \$33.5M

Growth 8.6% ↑

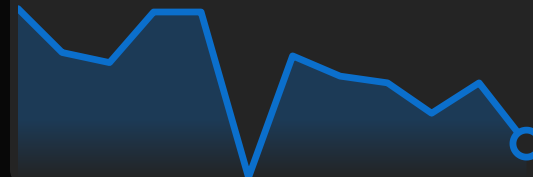


AOV

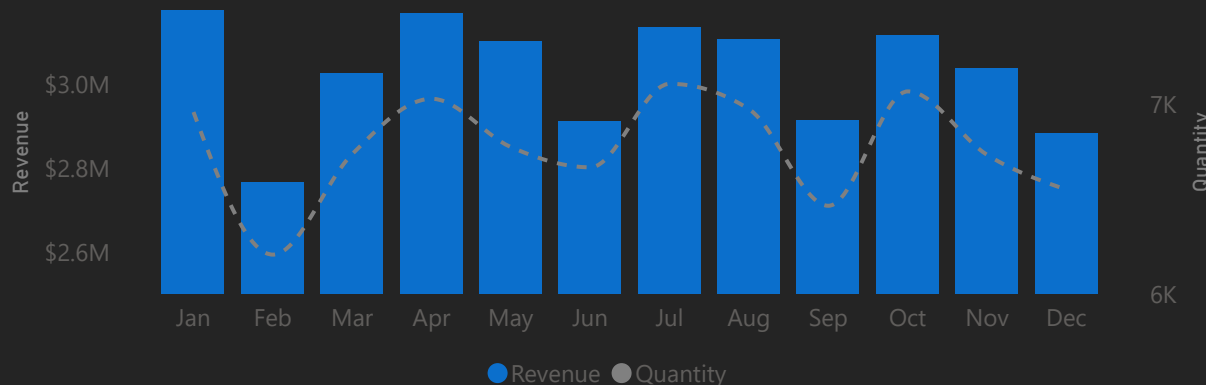
\$1.3K

PM 1.35K

Growth -0.2% ↓



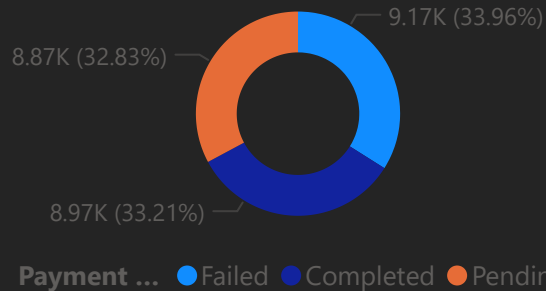
Revenue and Quantity by Month



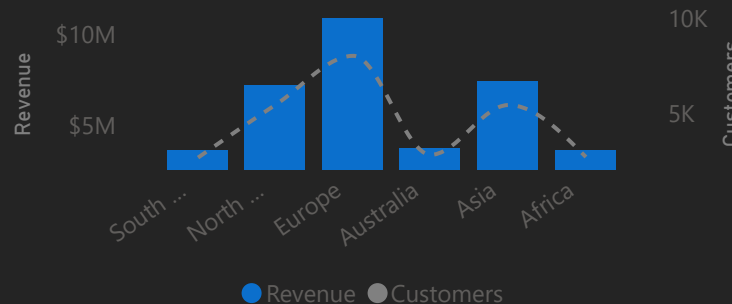
Revenue by Country



Orders by Payment Status



Revenue and Customers by Continent



Revenue by Payment Method

