



Certificate no: UC-fbb8e523-27a7-4076-8f8f-7f799c4cc019

Certificate url: ude.my/UC-fbb8e523-27a7-4076-8f8f-7f799c4cc019

Reference Number: 0004

CERTIFICATE OF COMPLETION

Business Analysis with Visually Effective Power BI Reports

Instructors **A.M.A.M Mubeen (Expert In Tally & Finance & Microsoft Office & Power BI)**

Shaik Mohammad Mujahiddin

Date **Oct. 24, 2023**

Length **6.5 total hours**

Mubeen food corner employee's Performance Analysis Report



1070

Count of EMPLOYEE'S ID



51.84

Average PERFORMANCE %



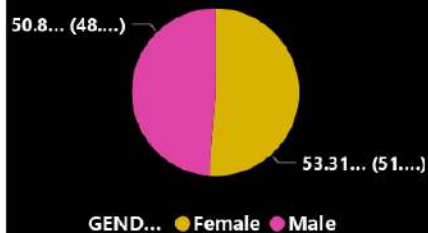
DEPARTMENT

- ☐ Accounting
- ☐ Administration
- ☐ Human Resource
- ☐ Information Technology
- ☐ Marketing

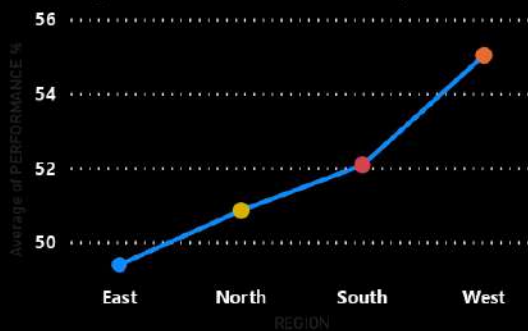
Gender

GENDER	PERFORMANCE %
Female	53.32
Male	50.84
Total	51.84

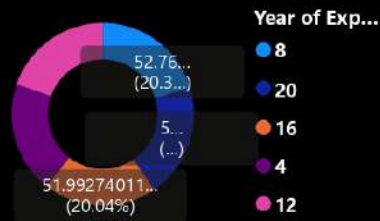
Average of PERFORMANCE % by GENDER



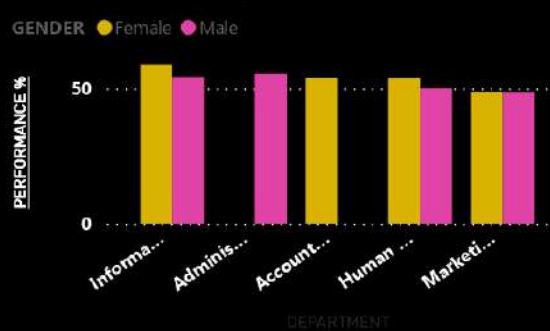
Average of PERFORMANCE % by REGION



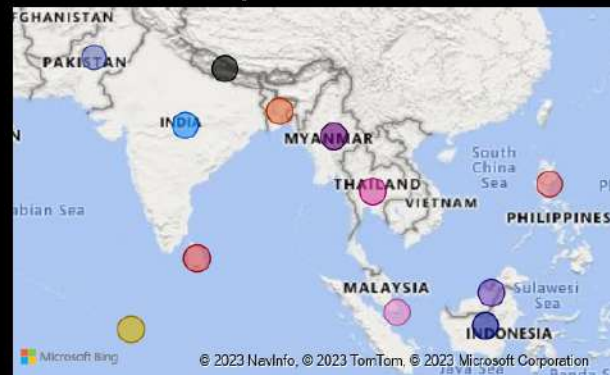
PERFORMANCE % by Year of Experience (bins) (bins)



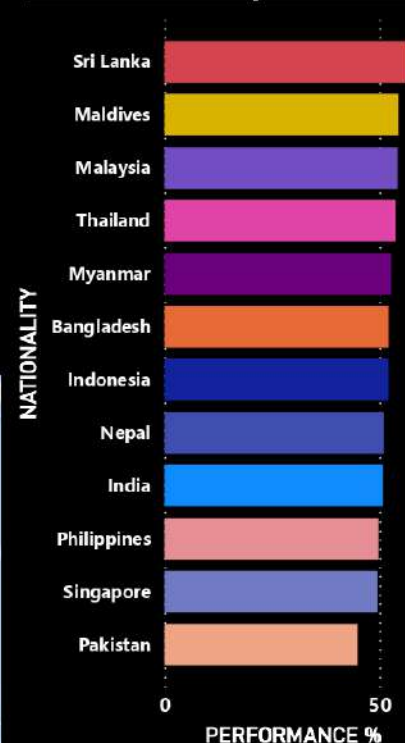
PERFORMANCE % by DEPARTMENT and GENDER



PERFORMANCE % by NATIONALITY



PERFORMANCE % by NATIONALITY

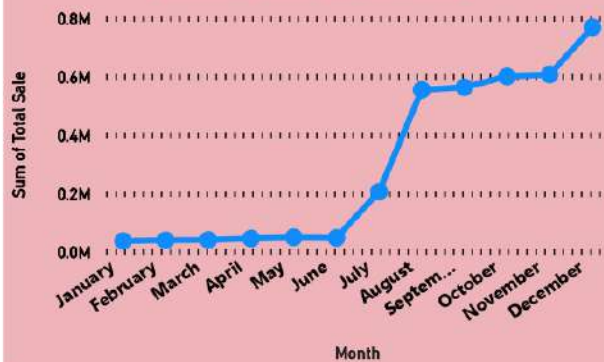




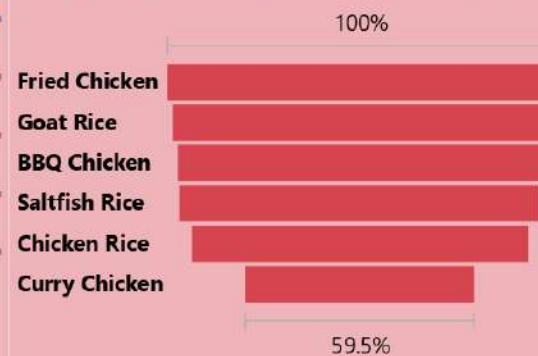
Mubeen Food Corner Total Cost Analysis Report - 2022



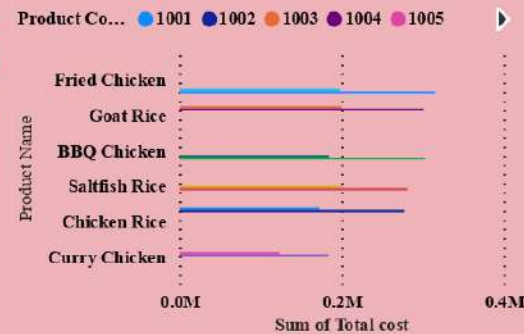
Total Cost by Month



Total Cost by Product Name



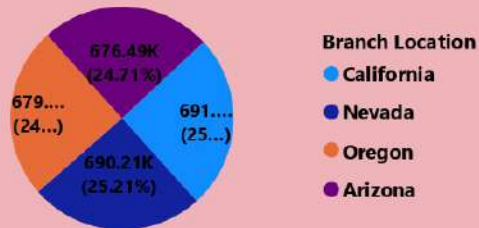
Total Cost by Product Name and Product Code



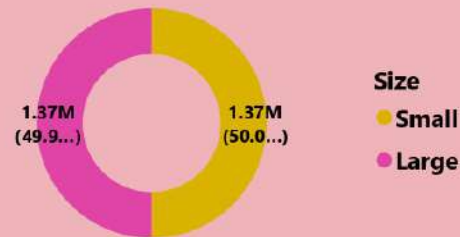
Month

- ☐ January
- ☐ February
- ☐ March
- ☐ April
- ☐ May
- ☐ June
- ☐ July
- ☐ August
- ☐ September
- ☐ October
- ☐ November
- ☐ December

Total Cost by Branch Location



Total Cost by Size



Total Cost by Product Name and Branch Location



3550K
Sum of Total Sale



2,737.68K
Sum of Total cost



526K
Sum of QTY

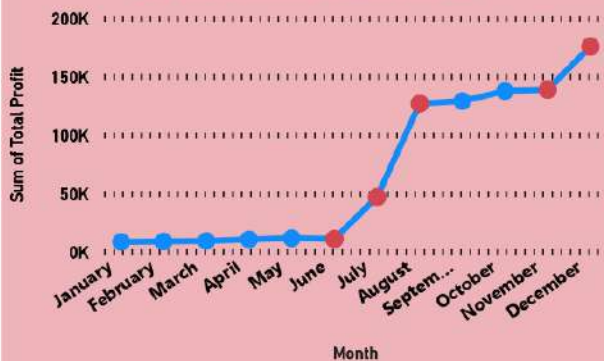




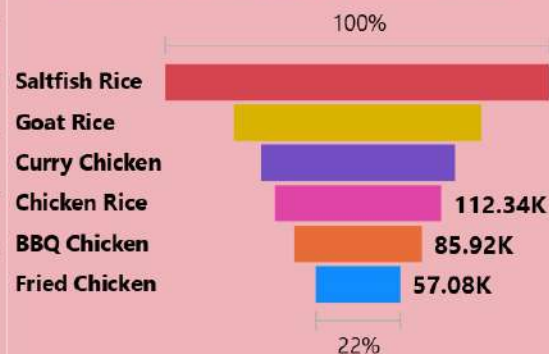
Mubeen Food Corner Profit Analysis Report - 2022



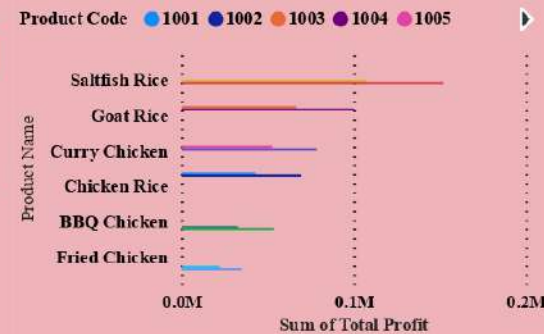
Total Profit by Month



Total Profit by Product Name



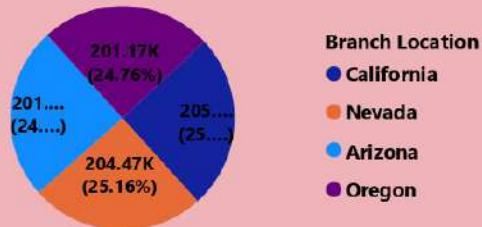
Total Profit by Product Name and Product Code



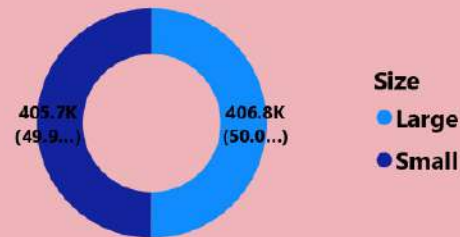
Month

- ☐ January
- ☐ February
- ☐ March
- ☐ April
- ☐ May
- ☐ June
- ☐ July
- ☐ August
- ☐ September
- ☐ October
- ☐ November
- ☐ December

Total Profit by Branch Location



Total Profit by Size



Total Profit by Product Name and Branch Location



3550K

Sum of Total Sale



812.50K

Sum of Total Profit



526K

Sum of QTY



Current Total Population by Country

241

Countries

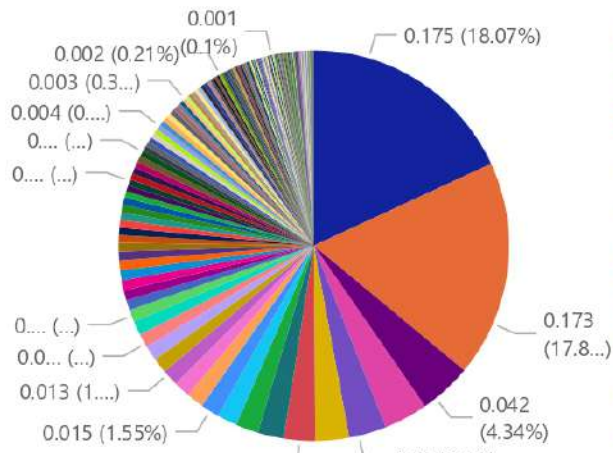
8bn

Total Population

% of world by Country / Dependency

Country / Dependence...

● China
 ● India
 ● United States
 ● Indonesia
 ● Pakistan
 ● Nigeria
 ● Brazil
 ● Bangladesh
 ● Russia
 ● Mexico
 ● Japan
 ● Philippines



Sum of % of world by Country / Dependency



Microsoft Bing

© 2023 TomTom, © 2023 Microsoft Corporation, © OpenStreetMap

Country / Dependency

Guernsey (UK)

Guinea

Guinea-Bissau

Guyana

Haiti

Honduras

Hong Kong (China)

Hungary

Iceland

India

Indonesia

Iran

Iraq

Ireland

Isle of Man (UK)

Israel

Italy

Ivory Coast

Jamaica

Japan

Jersey (UK)

Jordan

Kazakhstan

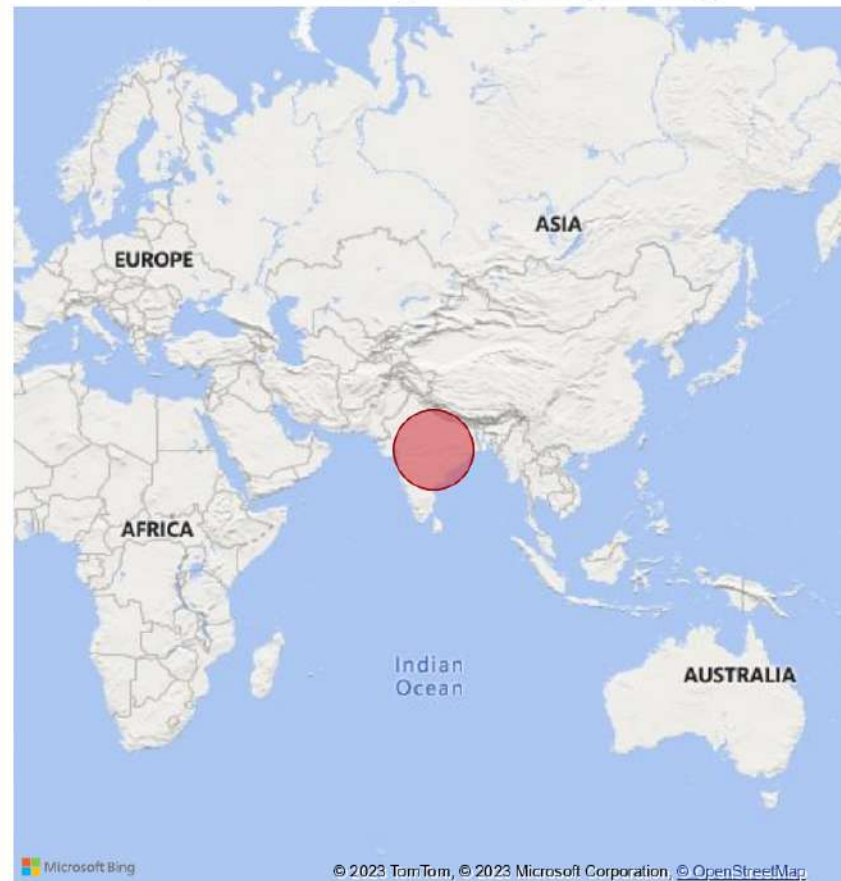
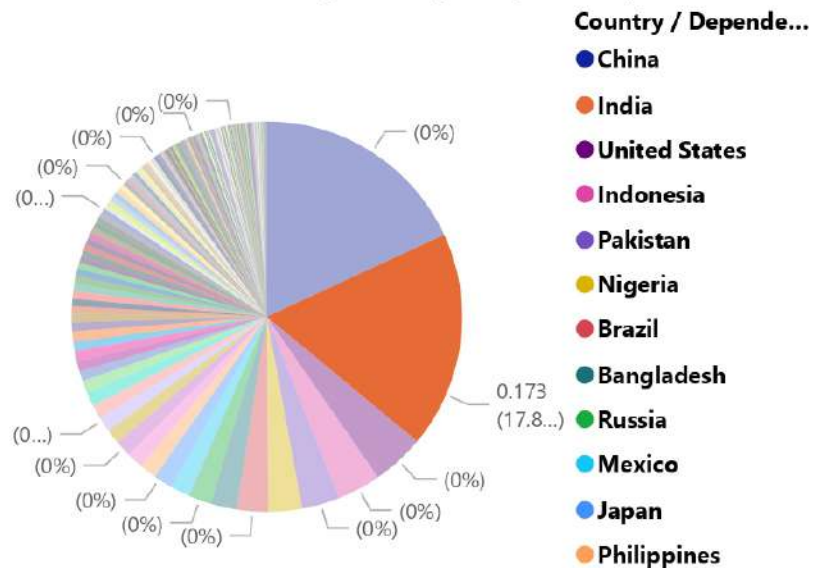
Kenya

Kiribati

Current Total Population by Country_

Countries

Total Population



Guernsey (UK)
Guinea
Guinea-Bissau
Guyana
Haiti
Honduras
Hong Kong (China)
Hungary
Iceland
India
Indonesia
Iran
Iraq
Ireland
Isle of Man (UK)
Israel
Italy
Ivory Coast
Jamaica
Japan
Jersey (UK)
Jordan
Kazakhstan
Kenya
Kiribati