



MOBILE SALES DASHBOARD



Mobile Model

All

Payment Method

All

Brand

All

January

Total_Sales

68M



Total_Quantity

2K



Transactions

331



Average_Price

41.32K



February

March

April

May

June

July

August

September

October

November

December

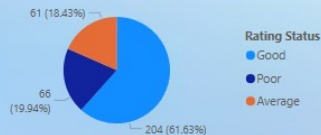


Map and filled map visuals are disabled. To enable them, go to File > Options and settings > Options > Global > Security. [See details](#)

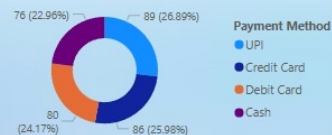
Total_Quantity by Month



Ratings by Rating Status



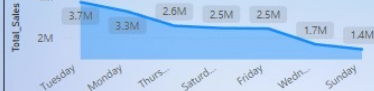
Transactions by Payment Method



Total_Sales by Mobile Model



Total_Sales by Day Name



Brand	Total_Sales	Transactions
Apple	15384721	68
OnePlus	13786189	63
Samsung	14519881	71
Vivo	12850492	68
Xiaomi	11740018	61
Total	68281301	331

Total_Sales by City

