



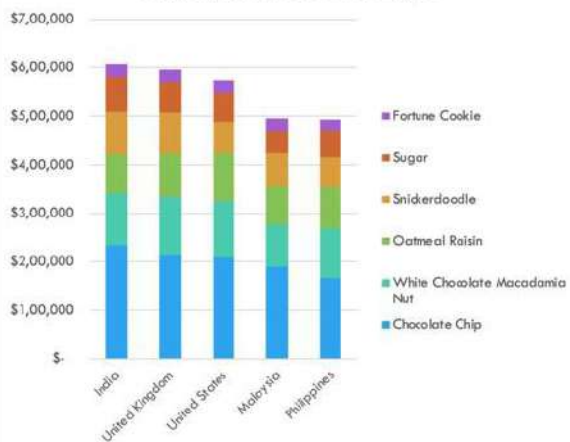
# Performance Dashboard

Date
All Periods
YEARS
2019
2020

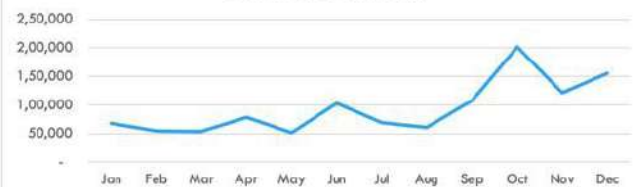
India
Malaysia
Philippines
United Kingdom
United States

Chocolate Chip
Fortune Cookie
Oatmeal Raisin
Snickerdoodle
Sugar
White Chocolate...

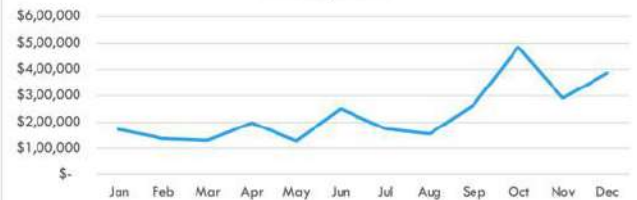
Profit by Market &amp; Cookie Type



Units sold each month





Profit by month





| Row Labels         | Sum of Units Sold |
|--------------------|-------------------|
| Jan                | 67,841            |
| Feb                | 55,115            |
| Mar                | 53,420            |
| Apr                | 78,893            |
| May                | 51,771            |
| Jun                | 1,03,302          |
| Jul                | 69,355            |
| Aug                | 60,705            |
| Sep                | 1,07,881          |
| Oct                | 2,01,104          |
| Nov                | 1,21,131          |
| Dec                | 1,55,306          |
| <b>Grand Total</b> | <b>11,25,824</b>  |



| Sum of Profit  |    | Column Labels  |                               |                |               |          |                |             |    |          |    |          |    |           |
|--|----|---|-------------------------------|----------------|---------------|----------|----------------|-------------|----|----------|----|----------|----|-----------|
| Row Labels  |    | Chocolate Chip  | White Chocolate Macadamia Nut | Oatmeal Raisin | Snickerdoodle | Sugar    | Fortune Cookie | Grand Total |    |          |    |          |    |           |
| India  | \$ | 2,34,576  | \$                            | 1,05,511       | \$            | 81,852   | \$             | 87,013      | \$ | 72,188   | \$ | 25,192   | \$ | 6,06,332  |
| United Kingdom   | \$ | 2,14,821  | \$                            | 1,18,983       | \$            | 88,491   | \$             | 85,143      | \$ | 62,608   | \$ | 25,026   | \$ | 5,95,072  |
| United States  | \$ | 2,08,404  | \$                            | 1,16,223       | \$            | 99,316   | \$             | 64,548      | \$ | 60,377   | \$ | 25,290   | \$ | 5,74,158  |
| Malaysia   | \$ | 1,89,846  | \$                            | 86,255         | \$            | 79,509   | \$             | 68,060      | \$ | 45,726   | \$ | 25,403   | \$ | 4,94,799  |
| Philippines  | \$ | 1,67,082  | \$                            | 1,00,913       | \$            | 85,722   | \$             | 62,360      | \$ | 54,479   | \$ | 22,449   | \$ | 4,93,005  |
| Grand Total  | \$ | 10,14,729   | \$                            | 5,27,885       | \$            | 4,34,890 | \$             | 3,67,123    | \$ | 2,95,377 | \$ | 1,23,361 | \$ | 27,63,364 |

