

US Tech Layoffs Dashboard

United States Market Overview • 2020 - 2025

US Market

Live Data



556.615K
Total US Layoffs

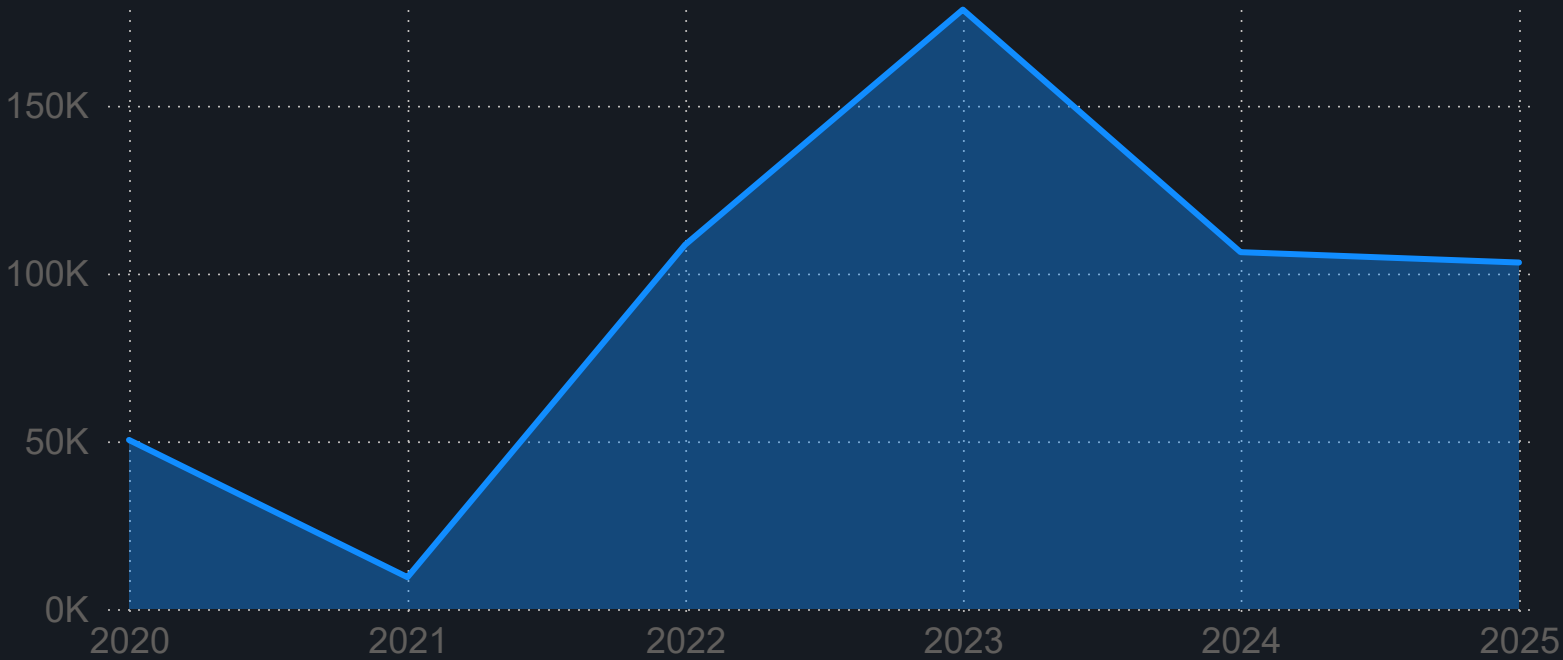


1736
US Companies

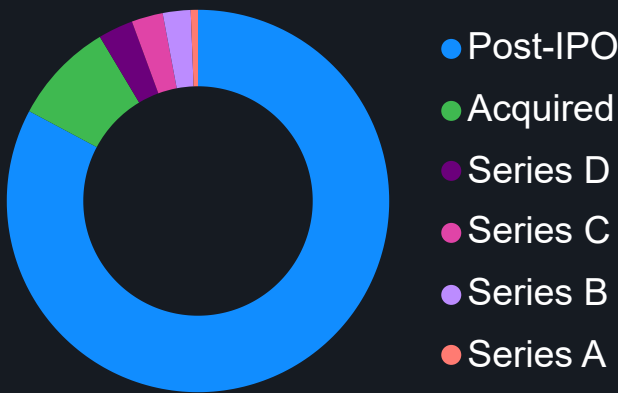


2685
Layoff Events

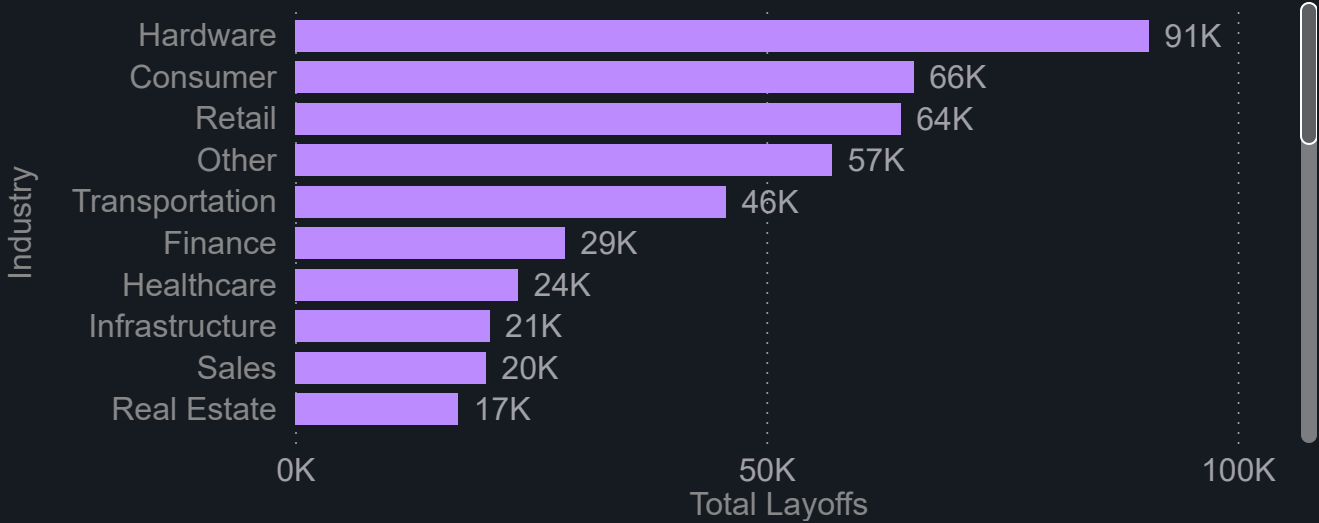
Total Layoffs by Year



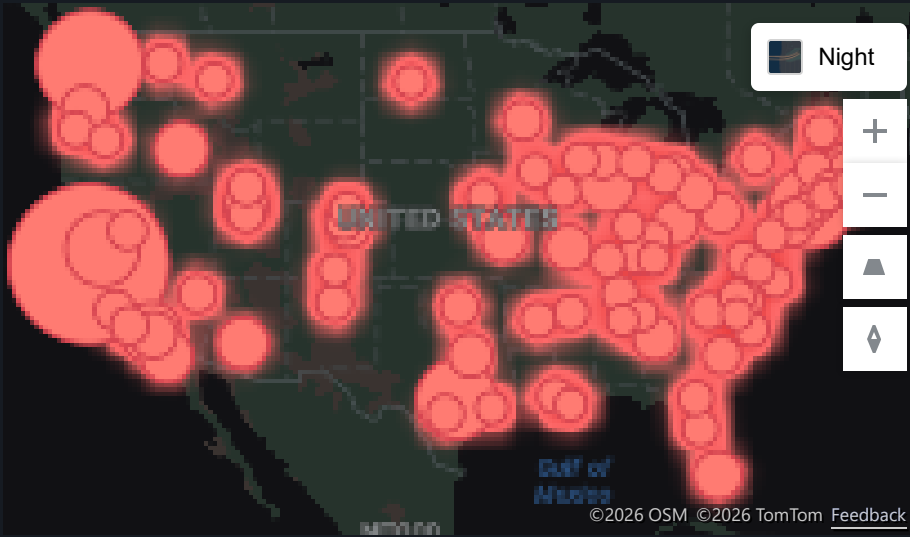
By Funding Stage



Hardest Hit US Industries



Top US Locations



Largest US Layoff Events (Top 50)

COMPANY	INDUSTRY	LOCATION	STAGE	DATE	LAID OFF
Intel	Hardware	Sacramento	Post-IPO	2025-04-23	22,000.00
Intel	Hardware	San Francisco	Post-IPO	2024-08-01	15,000.00
Amazon	Retail	Seattle	Post-IPO	2025-10-27	14,000.00
Tesla	Transportation	Austin	Post-IPO	2024-04-15	14,000.00
Google	Consumer	San Francisco	Post-IPO	2023-01-20	12,000.00
Meta	Consumer	San Francisco	Post-IPO	2022-11-09	11,000.00
Amazon	Retail	Seattle	Post-IPO	2022-11-16	10,000.00
Meta	Consumer	San Francisco	Post-IPO	2023-03-14	10,000.00
Microsoft	Other	Seattle	Post-IPO	2023-01-18	10,000.00
Amazon	Retail	Seattle	Post-IPO	2023-03-20	9,000.00
Microsoft	Other	Seattle	Post-IPO	2025-07-02	9,000.00
Amazon	Retail	Seattle	Post-IPO	2023-01-04	8,000.00
Salesforce	Sales	San Francisco	Post-IPO	2023-01-04	8,000.00
Dell	Hardware	Austin	Post-IPO	2023-02-06	6,650.00
Dell	Hardware	Austin	Post-IPO	2024-03-25	6,000.00
Microsoft	Other	Seattle	Post-IPO	2025-05-13	6,000.00
Cisco	Infrastructure	San Francisco	Post-IPO	2024-08-09	5,600.00