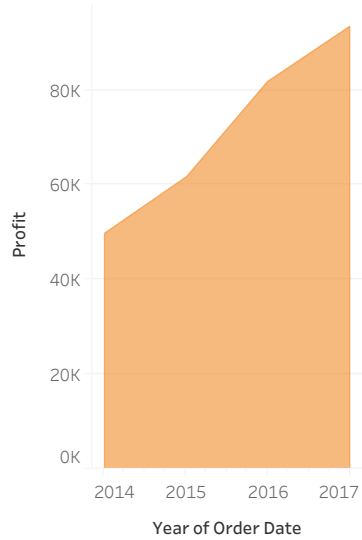


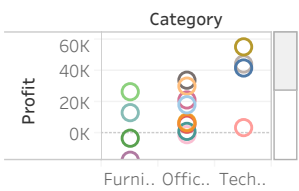
Data Visualization

Visual Report of
superstore data

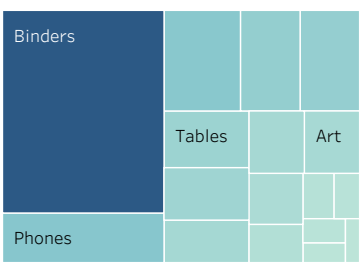
Yearly profit trend



Tree map



Discount vs profit



profit by
region

Region	
Central	39,706
East	91,523
South	46,749
West	108,418

segment sales and profit

