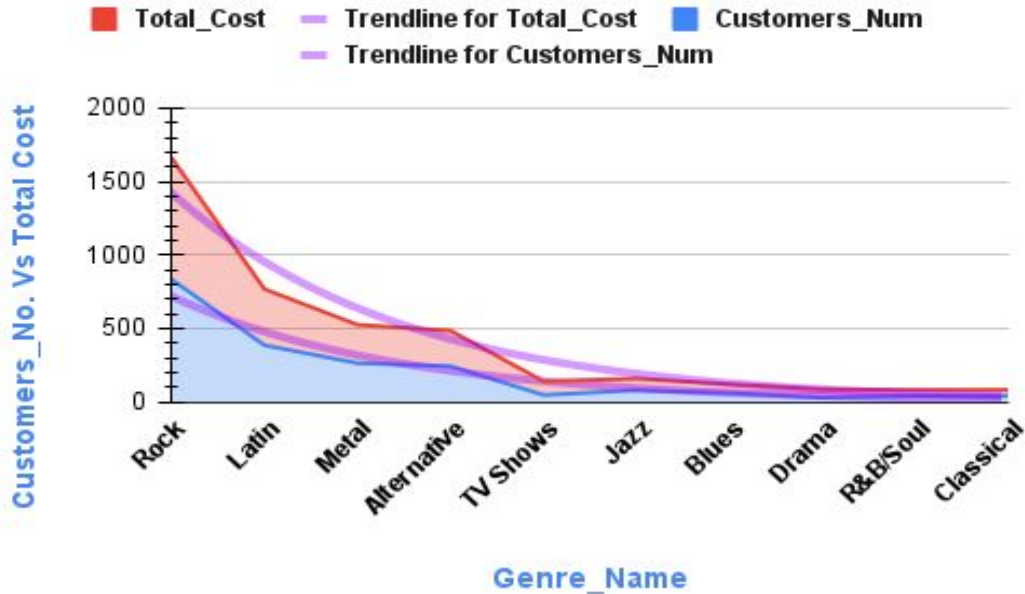


# Comparison between Genres

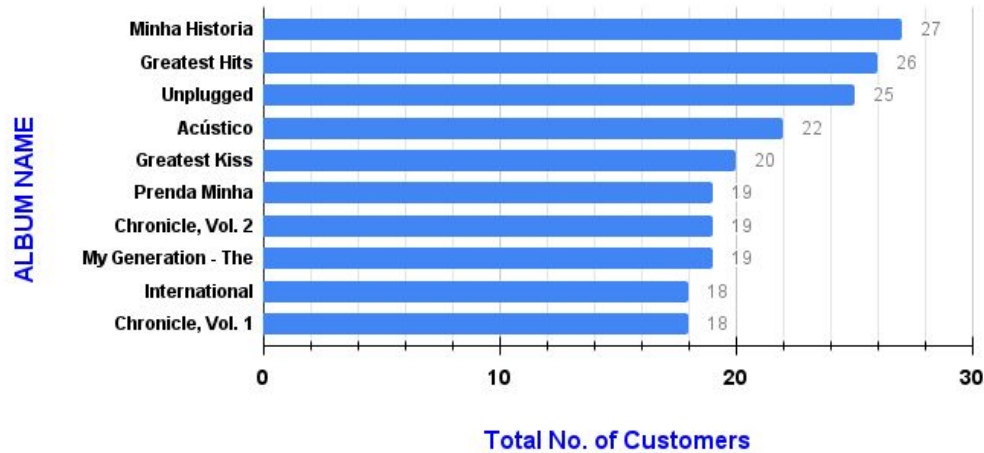
## The Top Genre



In this slide, i will compare between different genres according to total number of customers with also total paid usd. In this figure, it seems that **“Rock”** Genre is the first top Genre with **835 customer** & total cost of **826 \$**. Followed by **“Latin”** & **“Metal”** Genres with total cost of **382 \$** and **261 \$** respectively.

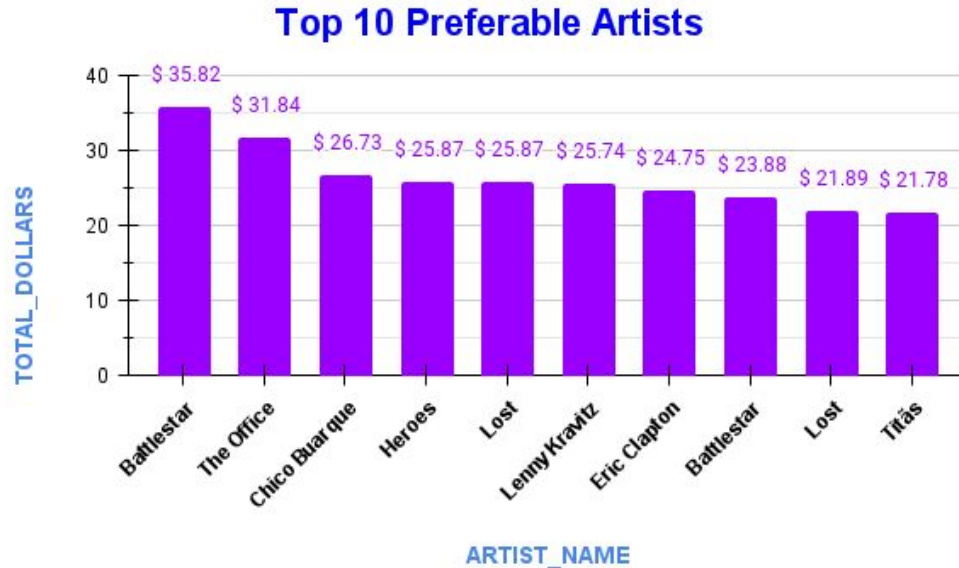
# The Most Preferable Album

## The Best Album



Here, we have first ten albums that customers prefer. With aid of total number of customers, I discovered that **“Minha Historia”** Album from **“Latin”** Genre has achieved the max number of customers (27 customer) than other albums. Then, we have **“Greatest Hits”** & **“unplugged”** Albums with 26 customer & 25 customer.

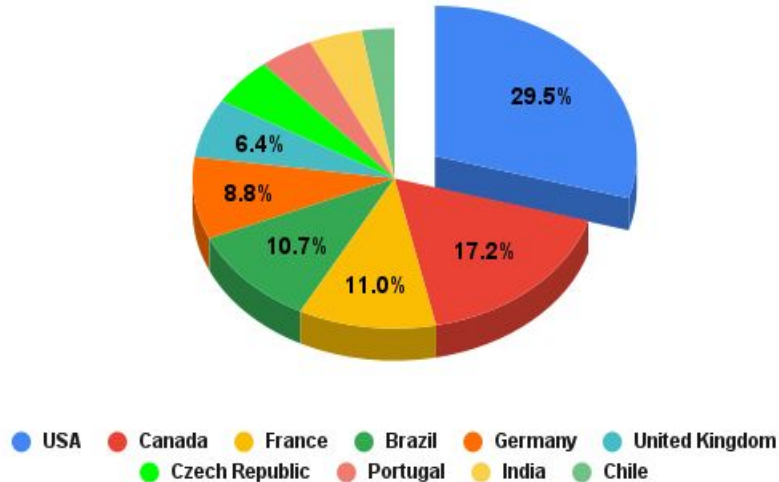
# Top paid Artists Vs Customers Number



Here, we have the top artists in relation with total dollars. We can notice that **"Battlestar Galactica (Classic)"** and **"The Office"** Artists are the most paid than other artists. With a total cost of **35.82 \$** and **31.84 \$** respectively.

# Top Countries Vs. Total Costs

Top Rated Countries



This time, we have the top rated countries that their customers have spent most dollars. As we can see that **"USA"** is the first top country with a rate of **29.8%** and total cost of **523\$**. Then, we have **"Canada & France"** with a rates of **17.2%** and **11%** with total cost of **304 \$** and **195 \$** respectively.