

# **RAIN WATER HARVESTING SYSTEM**

## **A PROJECT REPORT**

*Submitted by*

**MOHAMMED RAASITH H (2303811724321069)**

**MOHANAVEL K (2303811724321070)**

**MUKESH M (2303811724321071)**

**MUKILAN K (2303811724321072)**

*in partial fulfilment of requirements for the award of the course*

**AGB1211 – DESIGN THINKING**

*in*

**ARTIFICIAL INTELLIGENCE AND DATA SCIENCE**

**K. RAMAKRISHNAN COLLEGE OF TECHNOLOGY**

(An Autonomous Institution, affiliated to Anna University Chennai and Approved by  
AICTE, New Delhi)

**SAMAYAPURAM – 621 112**

**DECEMBER, 2024**

**K. RAMAKRISHNAN COLLEGE OF TECHNOLOGY (AUTONOMOUS)**

**SAMAYAPURAM – 621 112**

**BONAFIDE CERTIFICATE**

Certified that this project report on “ **RAIN WATER HARVESTING SYSTEM**” is the bonafide work of **MOHAMMED RAASITH H(2303811724321069), MOHANAVEL K (2303811724321070), MUKESH M (2303811724321071), MUKILAN K (2303811724321072)** They carried out the project work during the academic year 2024 - 2025 under my supervision.

Signature

**Dr. T. AVUDAIAPPAN M.E.,Ph.D.,**  
**HEAD OF THE DEPARTMENT,**

Department of Artificial Intelligence,  
K. Ramakrishnan College of Technology,  
Samayapuram, Trichy -621 112.

Signature

**Mrs. JOANY FRANKLIN M.E.,**  
**SUPERVISOR,**

Department of Artificial Intelligence,  
K. Ramakrishnan College of Technology,  
Samayapuram, Trichy -621 112.

Submitted for the viva-voce examination held on 06.12.24.

**INTERNAL EXAMINER**

**EXTERNAL EXAMINER**

## DECLARATION

I declare that the project report on “**RAIN WATER HARVESTING SYSTEM**” is the result of original work done by us and best of our knowledge, similar work has not been submitted to “**ANNA UNIVERSITY CHENNAI**” for the requirement of Degree of **BACHELOR OF TECHNOLOGY**. This project report is submitted on the partial fulfillment of the requirement of the award of the **AGB1211 – DESIGN THINKING**.

**Signature**

**MOHAMMED RAASITH H**

-----

**MOHANAVEL K**

-----

**MUKESH M**

-----

**MUKILAN K**

-----

**Place:** Samayapuram

**Date:** 06/12/2024

## ACKNOWLEDGEMENT

It is with great pride that I express our gratitude and indebtedness to our institution, **“K. Ramakrishnan College of Technology (Autonomous)”**, for providing us with the opportunity to do this project.

I extend our sincere acknowledgment and appreciation to the esteemed and honorable Chairman, **Dr. K. RAMAKRISHNAN, B.E.**, for having provided the facilities during the course of our study in college.

I would like to express our sincere thanks to our beloved Executive Director, **Dr. S. KUPPUSAMY, MBA, Ph.D.**, for forwarding our project and offering an adequate duration to complete it.

I would like to thank **Dr. N. VASUDEVAN, M.TECH., Ph.D.**, Principal, who gave the opportunity to frame the project to full satisfaction.

I thank **Dr.T.AVUDAIAPPAN, M.E.,Ph.D.**, Head of the Department of **ARTIFICIAL INTELLIGENCE AND DATA SCIENCE**, for providing her encouragement in pursuing this project.

I wish to convey our profound and heartfelt gratitude to our esteemed project guide **Mrs. JOANY FRANKLIN M.E.**, Department of **ARTIFICIAL INTELLIGENCE AND DATA SCIENCE**, for her incalculable suggestions, creativity, assistance and patience, which motivated us to carry out this project.

I render our sincere thanks to the Course Coordinator and other staff members for providing valuable information during the course.

I wish to express our special thanks to the officials and Lab Technicians of our departments who rendered their help during the period of the work progress.

## **VISION OF THE INSTITUTION**

To serve the society by offering top-notch technical education on par with global standards.

## **MISSION OF THE INSTITUTION**

- Be a centre of excellence for technical education in emerging technologies by exceeding the needs of industry and society.
- Be an institute with world class research facilities.
- Be an institute nurturing talent and enhancing competency of students to transform them as all- round personalities respecting moral and ethical values.

## **VISION AND MISSION OF THE DEPARTMENT**

To excel in education, innovation and research in Artificial Intelligence and Data Science to fulfil industrial demands and societal expectations.

Mission 1: To educate future engineers with solid fundamentals, continually improving teaching methods using modern tools.

Mission 2: To collaborate with industry and offer top-notch facilities in a conducive learning environment.

Mission 3: To foster skilled engineers and ethical innovation in AI and Data Science for global recognition and impactful research.

Mission 4: To tackle the societal challenge of producing capable professionals by instilling employability skills and human values.

## **PROGRAM EDUCATIONAL OBJECTIVES (PEOS)**

**PEO 1:** Compete on a global scale for a professional career in Artificial Intelligence and Data Science.

**PEO 2:** Provide industry-specific solutions for the society with effective communication and ethics.

**PEO 3:** Hone their professional skills through research and lifelong learning initiatives.

## **PROGRAM OUTCOMES**

Engineering students will be able to:

1. **Engineering knowledge:** Apply the knowledge of mathematics, science, engineering fundamentals, and an engineering specialization to the solution of complex engineering problems.
2. **Problem analysis:** Identify, formulate, review research literature, and analyze complex engineering problems reaching substantiated conclusions using first principles of mathematics, natural sciences, and engineering sciences.
3. **Design/development of solutions:** Design solutions for complex engineering problems and design system components or processes that meet the specified needs with appropriate consideration for the public health and safety, and the cultural, societal, and environmental considerations.
4. **Conduct investigations of complex problems:** Use research-based knowledge and research methods including design of experiments, analysis and interpretation of data, and synthesis of the information to provide valid conclusions.
5. **Modern tool usage:** Create, select, and apply appropriate techniques, resources, and modern engineering and IT tools including prediction and modeling to complex engineering activities with an understanding of the limitations.
6. **The engineer and society:** Apply reasoning informed by the contextual knowledge to assess societal, health, safety, legal and cultural issues and the consequent responsibilities relevant to the professional engineering practice.
7. **Environment and sustainability:** Understand the impact of the professional engineering solutions in societal and environmental contexts, and demonstrate the knowledge of, and need for sustainable development.
8. **Ethics:** Apply ethical principles and commit to professional ethics and responsibilities and norms of the engineering practice.

9. **Individual and team work:** Function effectively as an individual, and as a member or leader in diverse teams, and in multidisciplinary settings.
10. **Communication:** Communicate effectively on complex engineering activities with the engineering community and with society at large, such as, being able to comprehend and write effective reports and design documentation, make effective presentations, and give and receive clear instructions.
11. **Project management and finance:** Demonstrate knowledge and understanding of the engineering and management principles and apply these to one's own work, as a member and leader in a team, to manage projects and in multidisciplinary environments.
12. **Life-long learning:** Recognize the need for, and have the preparation and ability to engage in independent and life-long learning in the broadest context of technological change.

### **PROGRAM SPECIFIC OUTCOMES (PSOs)**

- **PSO 1:** Capable of working on data-related methodologies and providing industry-focussed solutions.
- **PSO2:** Capable of analysing and providing a solution to a given real-world problem by designing an effective program.

## **ABSTRACT**

The Rainwater Harvesting System project aims to develop a sustainable, scalable, and user-friendly solution for water conservation by integrating innovative design thinking and advanced technology. The system focuses on efficiently collecting, storing, and utilizing rainwater, optimizing water usage through real-time monitoring and intelligent optimization techniques. It employs IoT devices, sensors, and AI to ensure maximum water efficiency, adapting to various environments and user needs. The design prioritizes ease of use, with a user-centered approach that ensures accessibility for both residential and commercial applications. Additionally, the system is scalable, cost-effective, and adaptable to different climates and geographic regions. By leveraging natural resources and advanced technology, the project promotes sustainability, reducing dependency on traditional water sources and contributing to long-term environmental conservation. This forward-looking solution addresses water scarcity while providing a practical and efficient tool for water management.



## TABLE OF CONTENTS

<b>CHAPTER No.</b>	<b>TITLE</b>	<b>PAGE No.</b>
	<b>ABSTRACT</b>	<b>viii</b>
<b>1</b>	<b>INTRODUCTION</b>	<b>1</b>
	1.1 INTRODUCTION	1
	1.2 PROBLEM STATEMENT	1
	1.3 OBJECTIVE	2
<b>2</b>	<b>PROJECT METHODOLOGY</b>	<b>3</b>
	2.1 BLOCK DIAGRAM	3
<b>3</b>	<b>KEY PHASES OF DESIGN THINKING</b>	<b>4</b>
	3.1 EMPATHIZE	4
	3.2 DEFINE	4
	3.3 IDEATE	5
	3.4 PROTOTYPE	5
	3.5 TEST	6
<b>4</b>	<b>MODULE DESCRIPTION</b>	<b>7</b>
	4.1 RAIN DETECTION MODULE	7
	4.2 STORAGE MONITORING MODULE	7
	4.3 QUALITY ANALYSIS MODULE	7
	4.4 NOTIFICATION SYSTEM	8
	4.5 DATA DASHBOARD	8
<b>5</b>	<b>CONCLUSION</b>	<b>9</b>
	<b>REFERENCES</b>	<b>10</b>
	<b>APPENDIX A – SCREENSHOTS</b>	<b>11</b>

# **CHAPTER 1**

## **INTRODUCTION**

### **1.1 INTRODUCTION**

Water scarcity is becoming an increasingly pressing global issue, with many regions facing severe droughts and dwindling freshwater supplies. Rainwater harvesting presents a sustainable solution by capturing and storing rainwater for various uses, reducing reliance on traditional water sources. This project aims to enhance the effectiveness of rainwater harvesting by incorporating advanced technology such as IoT sensors, real-time monitoring, and AI-driven optimization. These innovations will ensure that the system efficiently collects, stores, and distributes rainwater based on real-time data, improving water usage efficiency. Additionally, the project focuses on creating a user-friendly solution that is easily adaptable to different environments, whether urban or rural. By optimizing water collection and distribution, the system will not only address immediate water scarcity but also foster long-term sustainable water management practices. This approach promotes eco-friendly conservation efforts while ensuring that water resources are used more efficiently, ultimately contributing to environmental protection and community resilience.

### **1.2 PROBLEM STATEMENT**

Current rainwater harvesting systems often rely on manual processes for monitoring and managing water collection, storage, and usage, which can lead to inefficiencies and wasted resources. Without automated systems in place, users must manually check water levels, clean filters, and make adjustments based on weather

patterns or consumption needs. These interventions are not only time-consuming but also prone to human error, which can reduce the overall performance of the system. As a result, rainwater may not be stored or used optimally, leading to unnecessary waste. To address these issues, there is a growing need for advanced, automated systems that can monitor and optimize the entire process. By incorporating IoT sensors, real-time data analytics, and AI-powered algorithms, such systems can automatically adjust water collection, filtration, and distribution based on real-time conditions. This technology-driven approach minimizes the need for manual intervention, ensuring more efficient and reliable water management. Ultimately, automation can enhance the sustainability of rainwater harvesting systems, helping to conserve water more effectively and reduce the burden on traditional water resources.

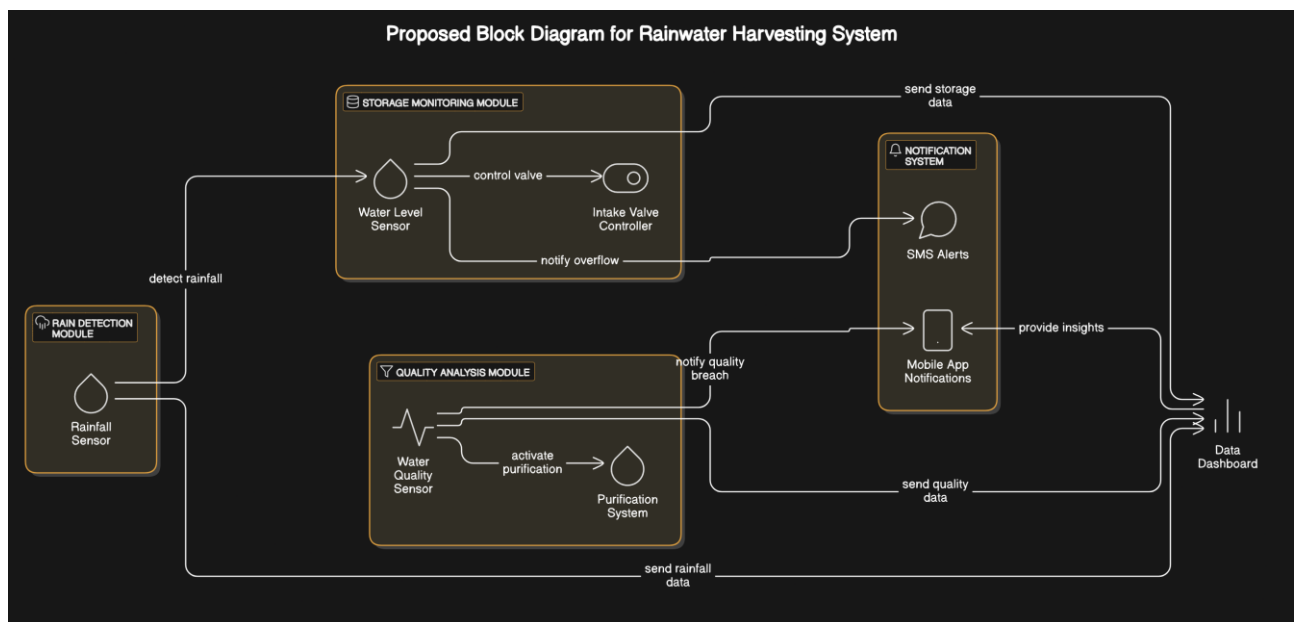
### **1.3 OBJECTIVE**

The objective of this project is to design a cutting-edge rainwater harvesting system that integrates real-time monitoring to enhance efficiency in water collection, storage, and usage. By leveraging data-driven insights, the system will dynamically adjust operations based on environmental conditions, ensuring that rainwater is captured and utilized optimally. Through the use of IoT sensors and AI-driven algorithms, the system will provide users with valuable information about water levels, usage patterns, and potential maintenance needs, allowing for proactive management. Additionally, the project aims to create an interactive user interface that not only makes the system easy to operate but also educates users on the importance of water conservation. This interface will provide actionable insights, promoting greater awareness and engagement in sustainable water practices. By combining automation with user-centered design, the system will empower users to make smarter decisions, fostering responsible water management.

## CHAPTER 2

### PROJECT METHODOLOGY

#### 2.1 BLOCK DIAGRAM



## CHAPTER 3

### KEY PHASES OF DESIGN THINKING

The design thinking process for the rainwater harvesting system involved understanding user needs through surveys (**Empathize**), defining the problem of a user-friendly, integrated solution (**Define**), and brainstorming innovative features like IoT sensors (**Ideate**). A prototype was developed with these features and tested for efficiency and usability (**Prototype & Test**), incorporating feedback for improvements.

#### 3.1. EMPATHIZE

In the first phase, the project team aimed to deeply understand the water conservation challenges faced by both urban and rural communities. This step is critical in user-centered design, ensuring that the solution directly addresses real-world needs. To gather valuable insights, surveys and interviews were conducted with diverse stakeholders, including homeowners, community leaders, and water conservation experts. These discussions helped identify various challenges such as irregular rainfall patterns, lack of efficient storage solutions, poor water quality, and the high cost of traditional water management systems. Understanding these pain points guided the design process and ensured that the developed solution would meet the specific needs of users, whether they were in densely populated urban areas or remote rural regions.

#### 3.2. DEFINE

The second phase involved clearly defining the core problem based on the findings from the empathize phase. The problem was identified as the lack of an affordable, integrated, and user-friendly rainwater harvesting system. The system

needed to address common barriers such as ineffective monitoring, difficult maintenance, and complex user interfaces. Additionally, there was a need for a solution that could easily be adopted by a wide range of users, from tech-savvy individuals to those with little experience in managing such systems. By defining the problem precisely, the team was able to focus on creating a solution that would be both functional and easy to use while ensuring it was accessible to different communities.

### 3.3. IDEATE

The ideation phase involved brainstorming innovative ideas to solve the problems defined earlier. The team came together to generate potential solutions, considering the user insights gathered during the empathy phase. Key features that emerged during the brainstorming sessions included **IoT-enabled sensors** for real-time monitoring of rainfall, water levels, and water quality. These sensors would help users track the system's performance automatically, eliminating the need for manual checks. Additionally, ideas for **automated water quality testing** were proposed to ensure that harvested rainwater remained safe for use. The interface design was also a major focus; the system needed a simple, intuitive mobile application that would allow users to manage the system easily, track water consumption, and receive notifications for maintenance needs or system malfunctions. These features combined technology with ease of use, aiming to provide an optimal, smart water management experience.

### 3.4. PROTOTYPE

During the prototype phase, a working version of the rainwater harvesting system was developed. This prototype incorporated the ideas generated during the ideation phase and turned them into tangible features. The system included **sensors** for detecting rainfall and monitoring water quality, ensuring that the rainwater

collected would be suitable for use. A **mobile application interface** was also created to provide real-time updates to users, allowing them to track water levels, system health, and water quality remotely. The prototype aimed to integrate these technologies seamlessly, allowing for efficient collection, storage, and usage. By creating this functional prototype, the team could begin to see how the different components of the system would work together in a real-world scenario, giving valuable insights into how it could be improved further.

### 3.5. TEST

The testing phase involved putting the prototype through its paces under controlled conditions to evaluate its performance and usability. The system was tested in different environmental scenarios to assess its **accuracy**, **efficiency**, and overall **user-friendliness**. This included testing the accuracy of the IoT sensors in detecting rainfall and monitoring water quality, as well as evaluating the functionality of the mobile application. Feedback was gathered from a small group of initial users who interacted with the system, providing their perspectives on its ease of use, effectiveness, and any issues encountered. This user feedback was critical for refining the system, as it highlighted areas for improvement, such as adjustments to sensor calibration or enhancements to the app interface. The testing phase allowed the team to make necessary modifications to ensure the system was reliable and met user needs before scaling up for broader deployment.

## **CHAPTER 4**

### **MODULE DESCRIPTION**

#### **4.1 RAIN DETECTION MODULE**

This module utilizes state-of-the-art rain sensors to measure rainfall intensity accurately and determine the optimal timing for initiating the water collection process. The system is equipped with:

- **Threshold-Based Activation:** Water harvesting begins only when the rainfall surpasses a preset threshold, preventing unnecessary activation during light drizzles. This conserves energy and prolongs the lifespan of the system's components.
- **Dynamic Sensitivity Adjustment:** The module adjusts its sensitivity to environmental and seasonal variations, ensuring reliable operation in diverse weather conditions.
- **Real-Time Monitoring:** Continuous data collection enables immediate decision-making, while historical data on rainfall intensity helps refine the threshold levels over time.
- **Smart Integration with Weather Forecasting:** The module can integrate with weather APIs to prepare the system for impending rain, maximizing efficiency. By optimizing the collection process and minimizing waste, this module ensures the system's sustainable operation and reduces operational costs.

#### **4.2 STORAGE MONITORING MODULE**

This module incorporates advanced sensors and smart controllers to track and manage water levels within the storage tanks. Key features include:

- **Real-Time Level Tracking:** Sensors provide continuous updates on tank water levels, ensuring accurate monitoring at all times.
- **Overflow Prevention:** Automated intake valves close when tanks approach



their maximum capacity, safeguarding against spills and infrastructure damage.

- **Multi-Tank Coordination:** The system supports multiple tanks, intelligently redistributing water between them to maximize storage capacity.
- **Predictive Analytics:** Using historical usage data, the module anticipates when tanks are likely to fill or deplete, enabling proactive measures like rerouting water or notifying users.
- **Leak Detection and Alerts:** Sensors can detect unexpected drops in water levels, signaling potential leaks or system malfunctions.

By efficiently managing water storage, this module ensures optimal resource utilization while preventing wastage and maintenance issues.

### **4.3 QUALITY ANALYSIS MODULE**

Ensuring water quality is critical, and this module is equipped with multi-parameter sensors and purification systems for comprehensive water analysis. Features include:

- **Impurity Detection:** Sensors identify contaminants such as dirt, microorganisms, pH imbalances, or chemical residues in real-time.
- **Automated Purification Triggers:** The system activates purification mechanisms, such as filtration or UV treatment, when quality thresholds are breached.
- **Data Logging for Trend Analysis:** Long-term water quality data is stored and analyzed to identify recurring issues or seasonal variations in water purity.
- **Customizable Standards:** Users can set quality benchmarks based on their intended use (e.g., drinking, irrigation, or industrial purposes).
- **User Notifications:** Alerts are sent when water quality falls below standards, empowering users to take immediate corrective action.

By maintaining high water purity standards, this module ensures the harvested rainwater is safe and versatile for various applications.

#### **4.4 NOTIFICATION SYSTEM**

This module keeps users informed about the system's status and alerts them to critical events. It offers:

- **Multi-Channel Communication:** Notifications are delivered via SMS, email, or a dedicated mobile app for convenience.
- **Real-Time Updates:** Users receive instant alerts about events like tank overflow, rainfall intensity, and water quality breaches.
- **Customizable Notification Settings:** Users can choose the frequency and type of alerts they receive, such as daily summaries, monthly reports, or emergency updates.
- **Interactive Features:** The app allows users to remotely adjust system settings, such as thresholds or activation times.
- **Maintenance Reminders:** Notifications about scheduled maintenance or potential issues, like sensor calibration, enhance system reliability.

This module enhances user engagement and ensures timely interventions, contributing to seamless system operation.

#### **4.5 DATA DASHBOARD**

The data dashboard serves as the system's analytics hub, providing a comprehensive overview of its performance. Highlights include:

- **Graphical Visualization:** Interactive graphs and charts display metrics like cumulative rainfall, harvested water volume, and usage patterns.
- **Performance Trends:** The dashboard tracks system efficiency and highlights patterns, such as seasonal rainfall variability or changes in water consumption.
- **Custom Reports:** Users can generate detailed reports on water harvesting, storage levels, and quality analysis for further study or compliance purposes.

- Cloud Integration: Data is securely stored on the cloud, enabling remote access and multi-device synchronization.
- Predictive Insights: Advanced analytics predict future rainfall and water demand, helping users plan resource allocation effectively.
- Sustainability Metrics: The dashboard calculates metrics such as water saved and carbon footprint reduced, emphasizing the system's environmental impact.

By presenting actionable insights and simplifying system management, the dashboard empowers users to optimize operations and make informed decisions.

## CHAPTER 5

### CONCLUSION

The proposed rainwater harvesting system is an advanced, efficient, and user-friendly solution for sustainable water management. Each module contributes uniquely to the system's overall functionality:

- The **Rain Detection Module** ensures optimal water collection by activating only during significant rainfall, conserving energy and resources.
- The **Storage Monitoring Module** prevents water wastage and infrastructure damage by intelligently managing tank capacities and identifying leaks.
- The **Quality Analysis Module** guarantees the safety and usability of harvested rainwater, making it suitable for a variety of applications.
- The **Notification System** keeps users informed in real time, allowing them to respond proactively to system alerts or anomalies.
- The **Data Dashboard** empowers users with actionable insights, enabling them to monitor trends, evaluate performance, and make informed decisions.

Together, these modules create a comprehensive rainwater harvesting system that is adaptable to diverse needs, whether residential, commercial, or agricultural. By integrating advanced technologies such as IoT, predictive analytics, and automation, the system offers a sustainable solution to the global challenge of water scarcity.

This approach not only optimizes resource utilization but also aligns with environmental sustainability goals by reducing dependence on conventional water sources. The modular and scalable design ensures that the system can be tailored to specific user requirements, making it a versatile tool for promoting water conservation. In conclusion, the proposed system represents a significant step toward addressing water management challenges, fostering sustainable practices, and empowering individuals and communities to harness rainwater effectively for a better future.

## REFERENCES:

### Books

1. Pacey, A., & Cullis, A. (1986). *Rainwater Harvesting: The Collection of Rainfall and Runoff for Domestic Use*. Intermediate Technology Publications.

### Research Papers

2. Kumar, A., & Sharma, N. (2021). "IoT-based Smart Rainwater Harvesting System for Water Conservation." *Journal of Water Management and Technology*, 15(2), 89-98.
3. Gupta, R., & Pandey, A. (2020). "Design and Development of an Automated Rainwater Harvesting System." *International Journal of Environmental Science and Technology*, 17(3), 445-455.

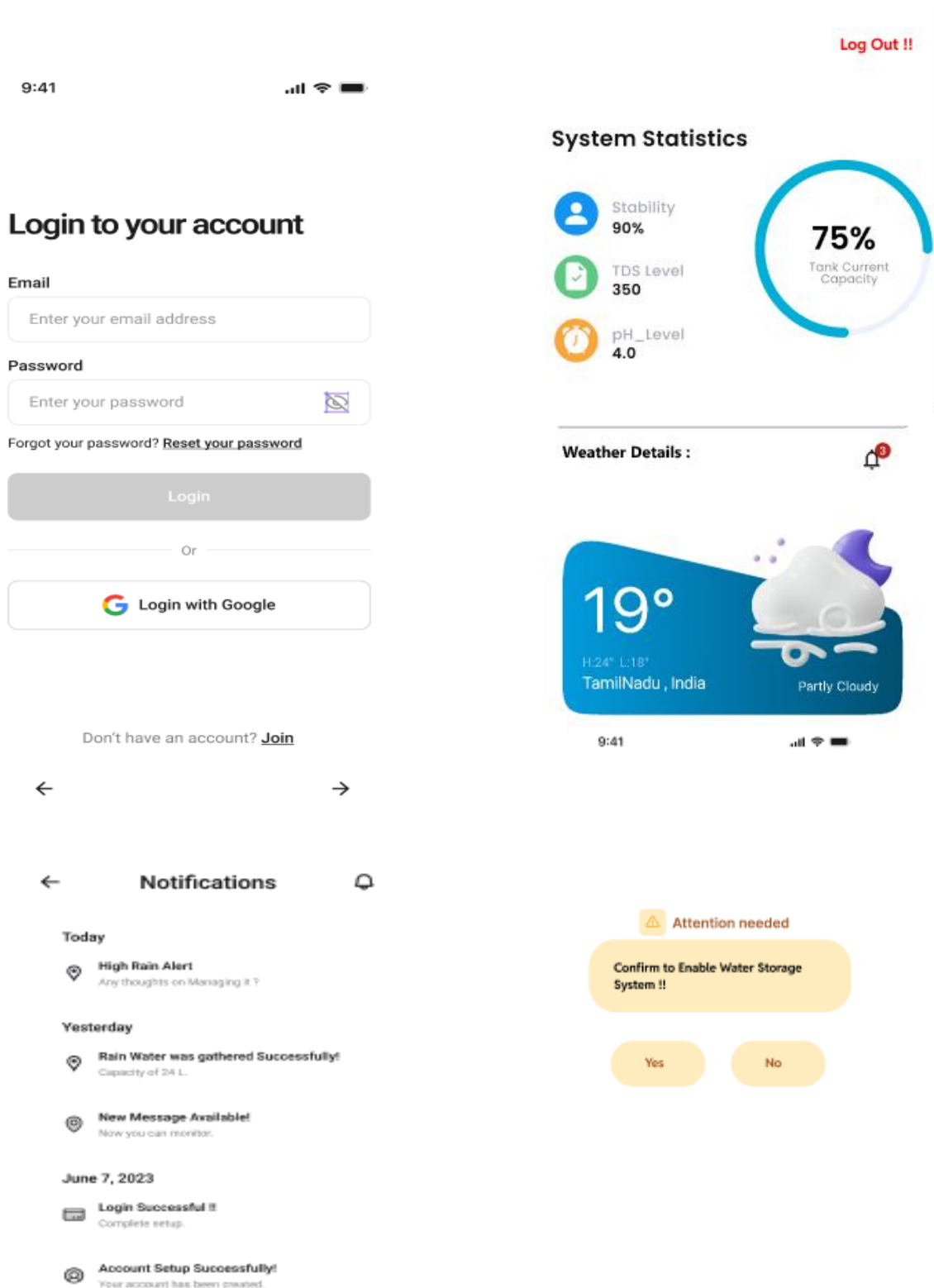
### Websites

4. National Rainwater Harvesting Association. (2023). *Rainwater Harvesting Basics*. Retrieved from <https://www.nrha.org/rainwater-harvesting>
5. IoT for Smart Agriculture. (2022). *Using IoT to Optimize Water Usage*. Retrieved from <https://www.iotforagriculture.com/water-management>

### Technology Documentation

6. Raspberry Pi Foundation. (2023). *Raspberry Pi Documentation for IoT Projects*. Retrieved from <https://www.raspberrypi.org/documentation/>
7. Arduino. (2023). *Arduino IoT Cloud Documentation*. Retrieved from <https://www.arduino.cc/en/Guide/IOTCloud>

## APPENDIX A – SCREENSHOTS



9:41



**System setup complete !**


Water will be preserved and notified .

Alright !!

9:41



## Tds Level



**Current Tds level : 350**

**Up to Date :**



Tamil Nadu

19°

Mostly Clear

H:24° L:18°

Hourly Forecast

Weekly Forecast

12 AM

Now

2 AM

3 AM

4 AM



30%

19°



19°



18°



19°



19°

