
























FILTERS

region	All
division	All

Market

Performance Vs Target Report

All values are in USD

Country	2019	2020	2021	2021- Target	2021-Target%
Japan		1.9M	7.9M	-0.33M	-4.12% 
Portugal	0.7M	3.6M	11.8M	-0.51M	-4.29% 
India	30.8M	49.8M	161.3M	-9.55M	-5.92% 
Philippines	5.7M	13.4M	31.9M	-2.50M	-7.84% 
Netherlands	0.2M	3.4M	8.0M	-0.66M	-8.22% 
France	4.0M	7.5M	25.9M	-2.19M	-8.44% 
United Kingdom	2.0M	8.1M	34.2M	-2.98M	-8.72% 
South Korea	12.8M	17.3M	49.0M	-4.36M	-8.91% 
Italy	2.9M	4.5M	11.7M	-1.05M	-8.96% 
China	1.4M	5.4M	22.9M	-2.07M	-9.03% 
Pakistan	0.6M	4.7M	5.7M	-0.52M	-9.27% 
Bangladesh	0.5M	2.3M	7.0M	-0.72M	-10.31% 
Norway		2.5M	13.7M	-1.44M	-10.50% 
Australia	3.9M	10.7M	21.0M	-2.21M	-10.54% 
Sweden	0.1M	0.2M	1.8M	-0.20M	-11.11% 
USA	11.5M	31.9M	87.8M	-10.24M	-11.66% 
Austria		0.1M	2.8M	-0.33M	-11.74% 
Newzealand		2.0M	11.4M	-1.40M	-12.30% 
Germany	2.6M	4.7M	12.0M	-1.53M	-12.72% 
Indonesia	2.5M	6.2M	18.4M	-2.38M	-12.93% 
Spain		1.8M	12.6M	-1.79M	-14.15% 
Canada	4.8M	12.2M	35.1M	-5.07M	-14.45% 
Poland	0.4M	2.8M	5.2M	-0.94M	-18.13% 
Grand Total	87.5M	196.7M	598.9M	-54.94M	-9.17%

Report Created by MOHAN B