

Story 1

Total Winners	Total Criminal Cases	Total Votes in LG	General Votes Divided By thier educational Qualification& Gender	Total Electors & Total Winners in each constituency	Total postal Votes in each Party	Top 10 Winners states
---------------	----------------------	-------------------	--	---	-------------------------------------	-----------------------------

Total Winners
539

Story 1

Total Winners	Total Criminal Cases	Total Votes in LG	General Votes Divided By thier educational Qualification& Gender	Total Electors & Total Winners in each constituency	Total postal Votes in each Party	Top 10 Winners states
---------------	----------------------	-------------------	--	---	-------------------------------------	-----------------------------

Total Criminal Cases
2,018

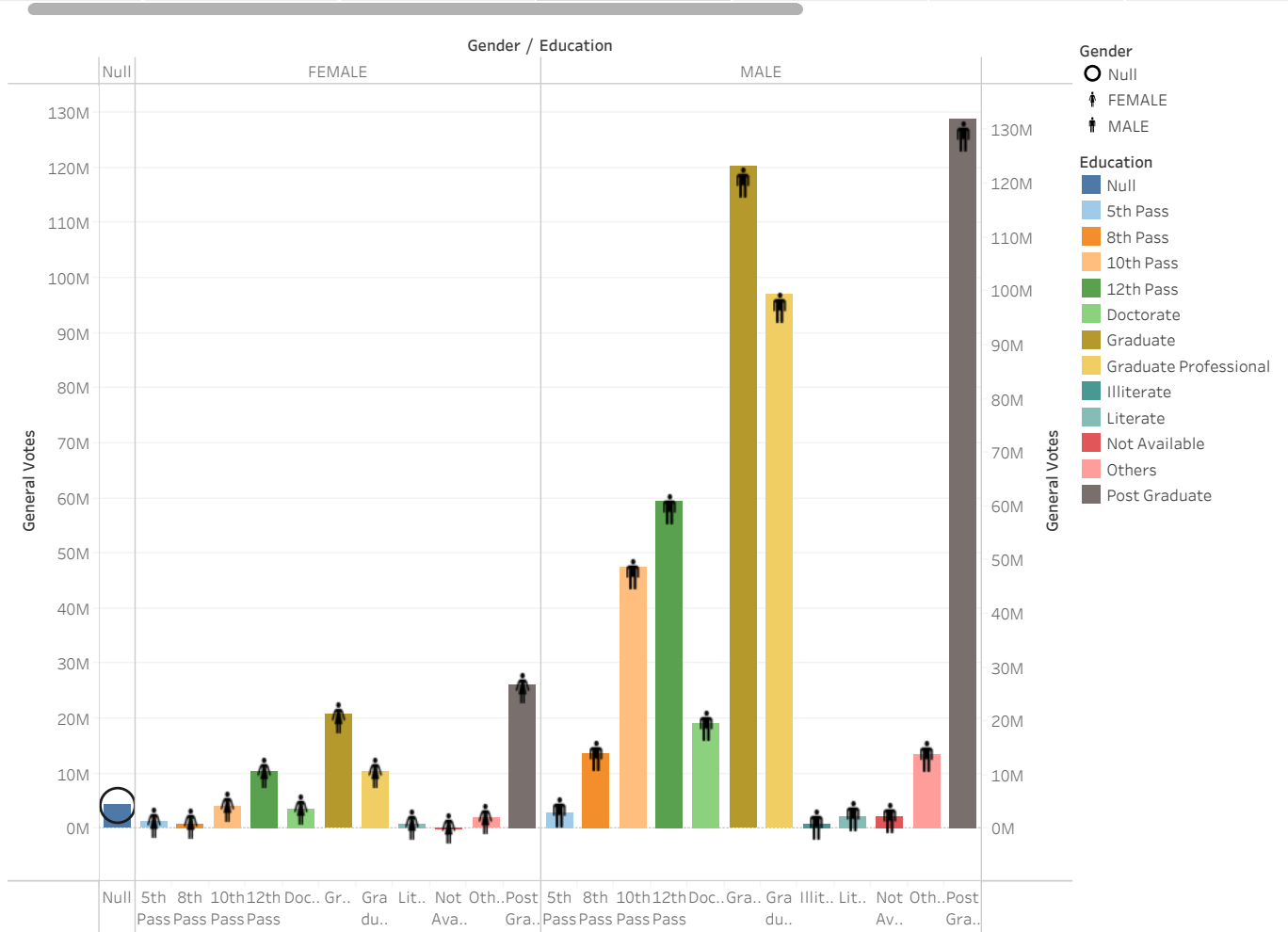
Story 1

Total Winners	Total Criminal Cases	Total Votes in LG	General Votes Divided By thier educational Qualification& Gender	Total Electors & Total Winners in each constituency	Total postal Votes in each Party	Top 10 Winners states
---------------	----------------------	-------------------	--	---	-------------------------------------	-----------------------------

Total Votes
59,42,40,703

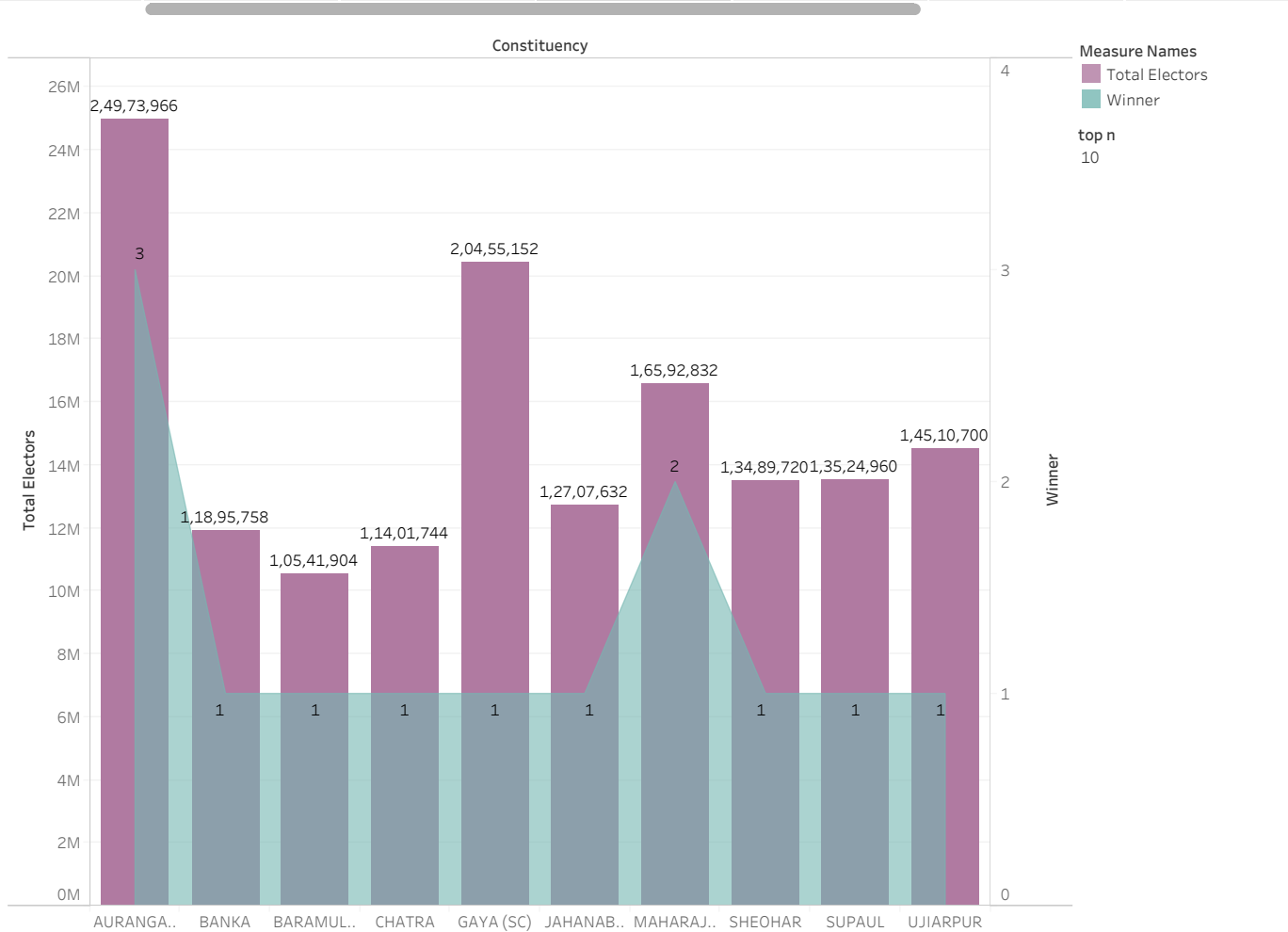
Story 1

Total Winners	Total Criminal Cases	Total Votes in LG	General Votes Divided By thier educational Qualification& Gender	Total Electors & Total Winners in each constituency	Total postal Votes in each Party	Top 10 Winners states
---------------	----------------------	-------------------	--	---	-------------------------------------	--------------------------



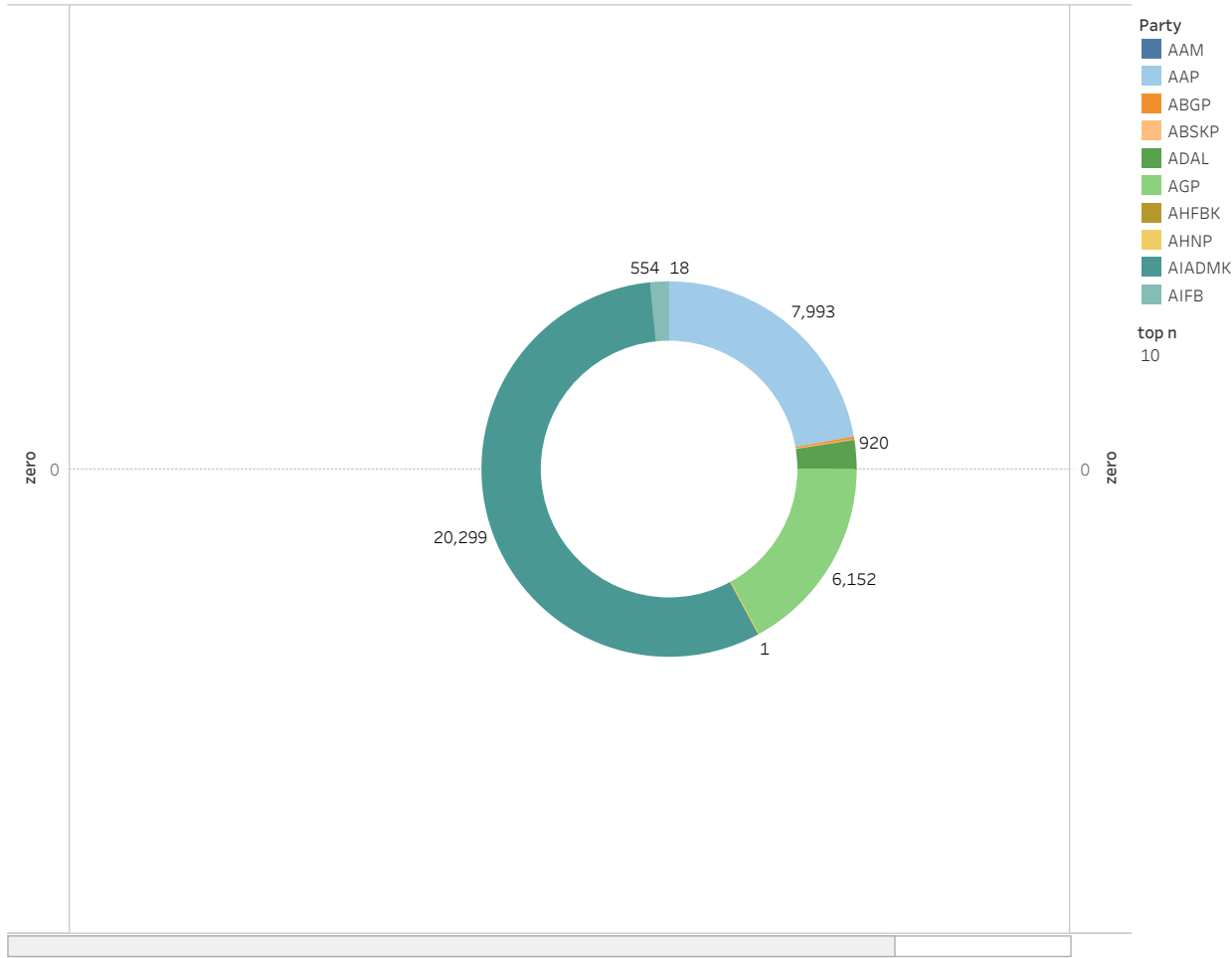
Story 1

Total Criminal Cases	Total Votes in LG	General Votes Divided By thier educational Qualification& Gender	Total Electors & Total Winners in each constituency	Total postal Votes in each Party	Top 10 Winners states	Total Postal Votes & General Votes by State Wise
----------------------	-------------------	--	---	----------------------------------	-----------------------	--



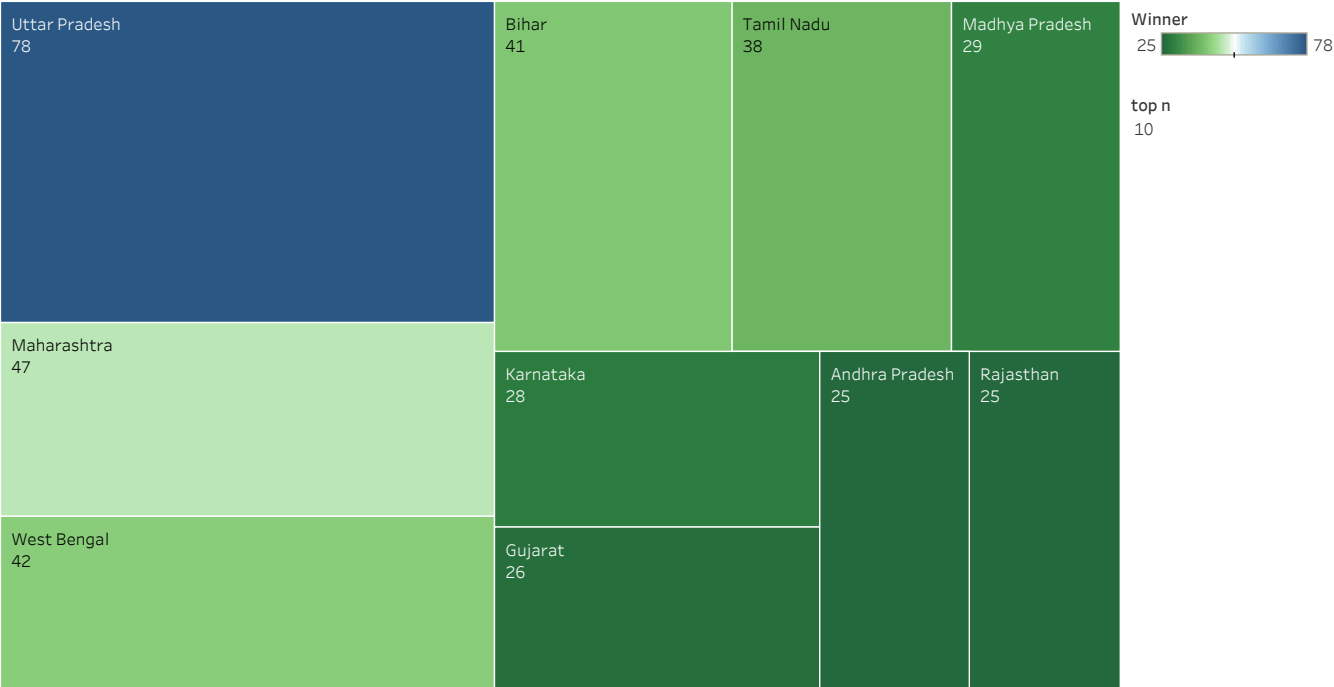
Story 1

Total Votes in LG	General Votes Divided By thier educational Qualification& Gender	Total Electors & Total Winners in each constituency	Total postal Votes in each Party	Top 10 Winners states	Total Postal Votes & General Votes by State Wise	Criminal Cases by State Wise
-------------------	--	---	-------------------------------------	-----------------------	--	---------------------------------



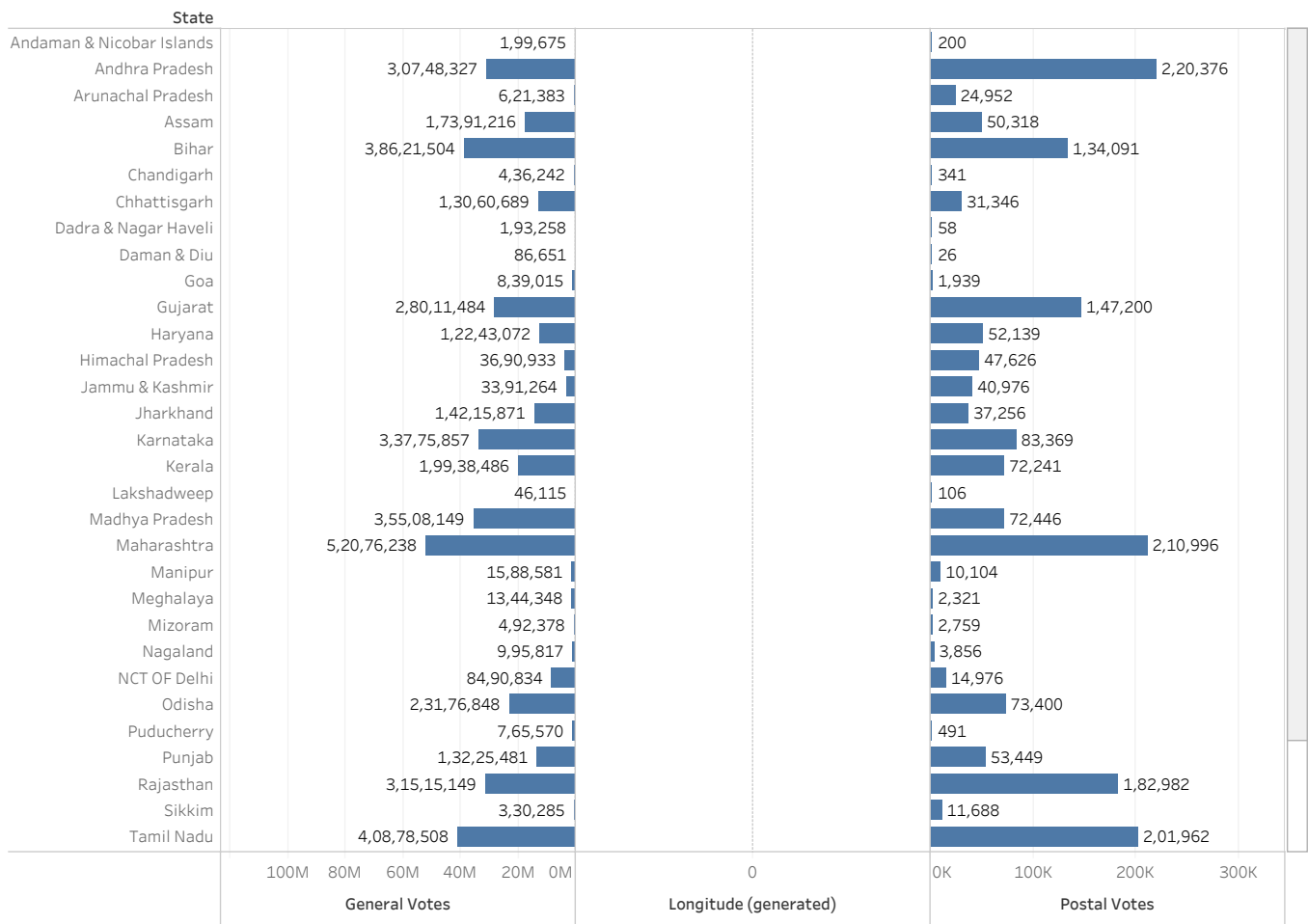
Story 1

General Votes Divided By thier educational Qua..	Total Electors & Total Winners in each constituency	Total postal Votes in each Party	Top 10 Winners states	Total Postal Votes & General Votes by State Wise	Criminal Cases by State Wise	Top 10 Winners ByParty Wise
--	---	-------------------------------------	-----------------------	--	---------------------------------	--------------------------------



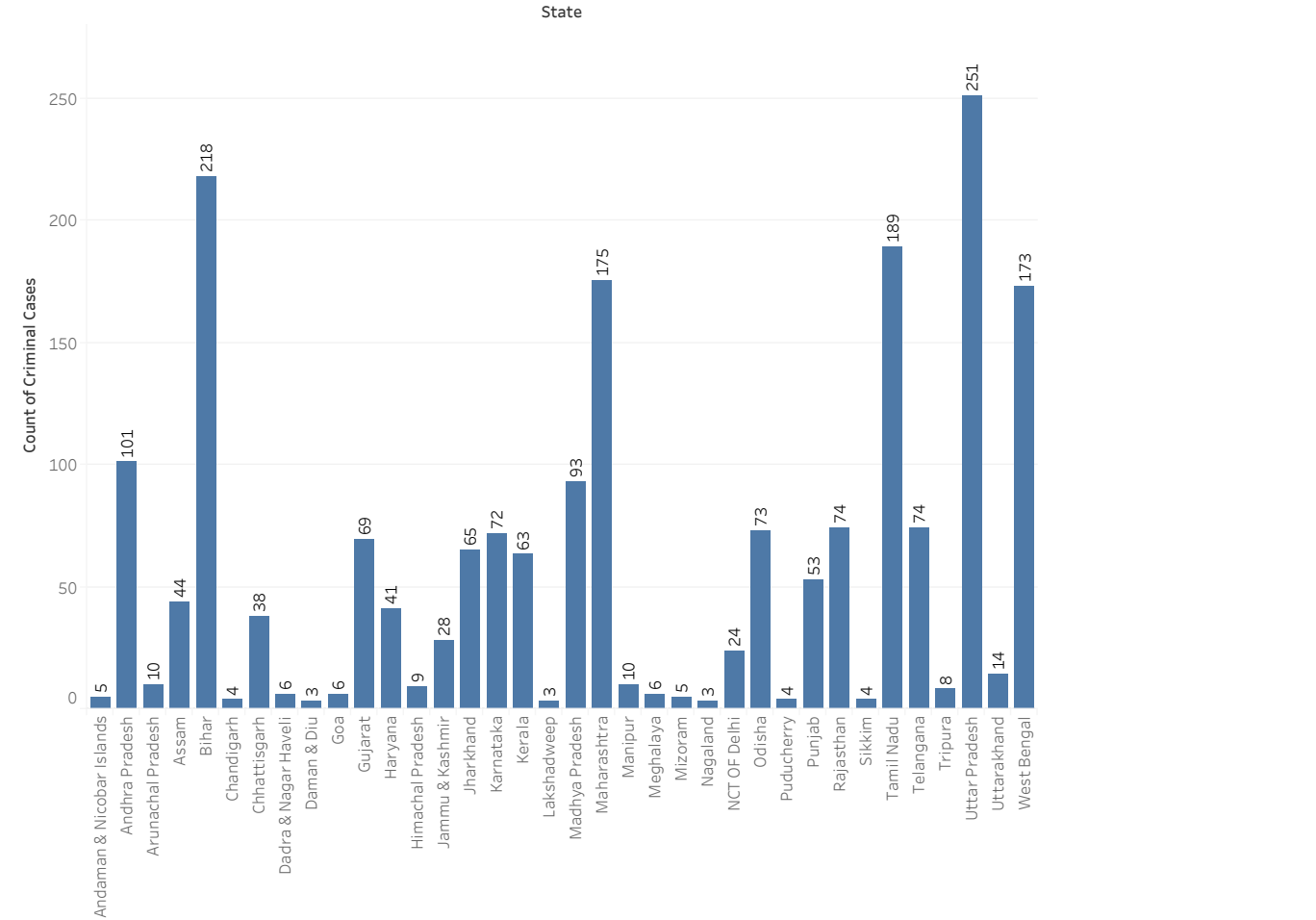
Story 1

Total Electors & Total Winners in each constituen..	Total postal Votes in each Party	Top 10 Winners states	Total Postal Votes & General Votes by State Wise	Criminal Cases by State Wise	Top 10 Winners ByParty Wise	Winners By Category & Educational Qualifi..
---	----------------------------------	-----------------------	--	------------------------------	-----------------------------	---



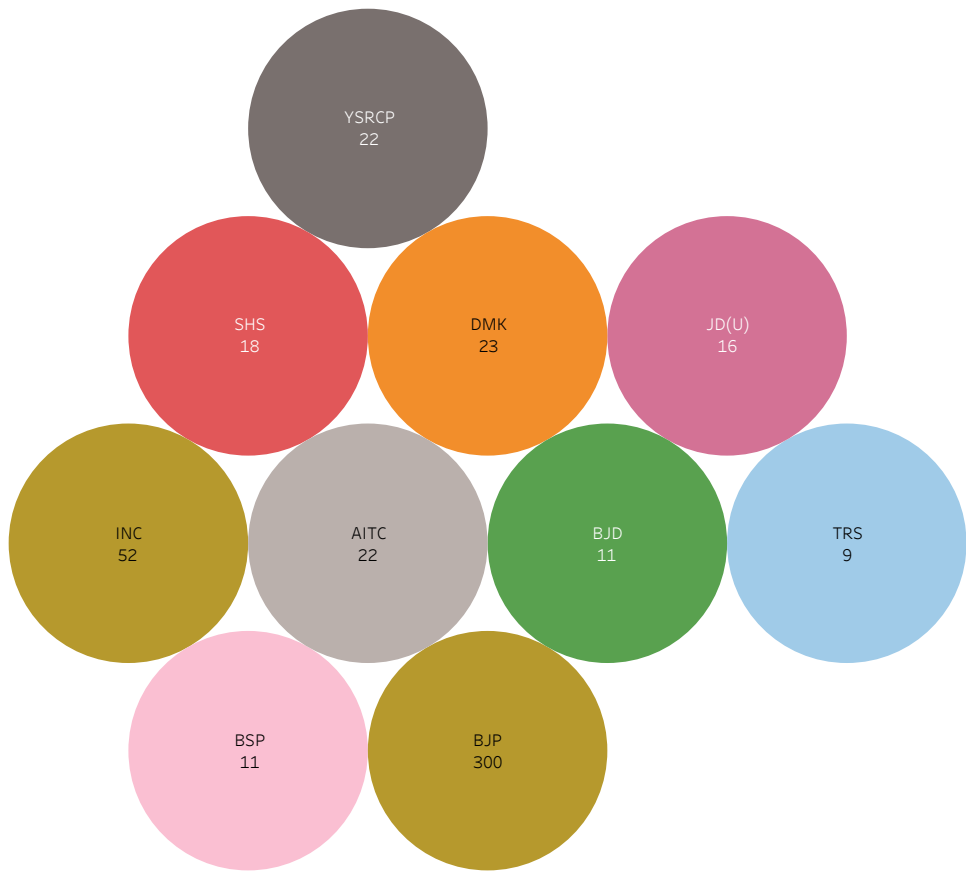
Story 1

Total Electors & Total Winne..	Total postal Votes in each Party	Top 10 Winners states	Total Postal Votes & General Votes by State Wise	Criminal Cases by State Wise	Top 10 Winners ByParty Wise	Winners By Category & Educational Qualification
--------------------------------	----------------------------------	-----------------------	--	------------------------------	-----------------------------	---



Story 1

Total Electors & Total Winne..	Total postal Votes in each Party	Top 10 Winners states	Total Postal Votes & General Votes by State Wise	Criminal Cases by State Wise	Top 10 Winners ByParty Wise	Winners By Category & Educational Qualification
--------------------------------------	-------------------------------------	-----------------------	--	---------------------------------	--------------------------------	---



top n
10

Story 1

Total Electors & Total Winne..	Total postal Votes in each Party	Top 10 Winners states	Total Postal Votes & General Votes by State Wise	Criminal Cases by State Wise	Top 10 Winners ByParty Wise	Winners By Category & Educational Qualification
--------------------------------	----------------------------------	-----------------------	--	------------------------------	-----------------------------	---

Category	Education												Post Graduate
	Null	5th Pass	8th Pass	10th Pass	12th Pass	Doctora..	Gradua..	Graduat e Profe..	Illiterate	Literate	Not Available	Others	
Null	0												
GENERAL		2	8	35	49	17	103	73	1	1	0	14	96
SC		1	3	8	10	6	18	12	0	1	0	1	25
ST		1	1	2	10	0	11	14	0	0		2	14