




ECOMMERCE SALES DASHBOARD

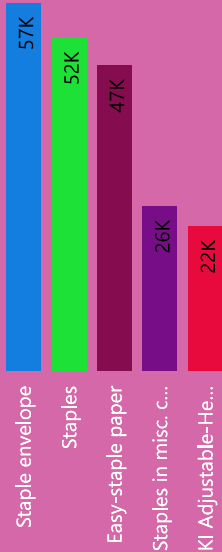
ConsumerCorporateHome Office



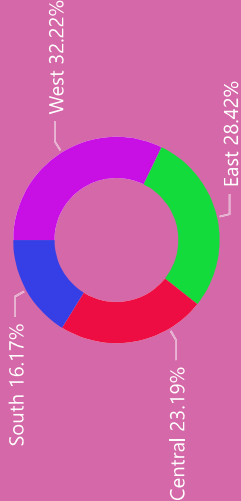
SALES BY CATEGORY

category	YTD sales	previous year sale	YOY SALES	SALES icon
Office Supplies	6.92M	7.00M	-1.22%	▼
Technology	2.10M	2.13M	-1.37%	▼
Furniture	2.52M	2.50M	0.73%	▲
Total	11.53M	11.63M	-0.83%	▼

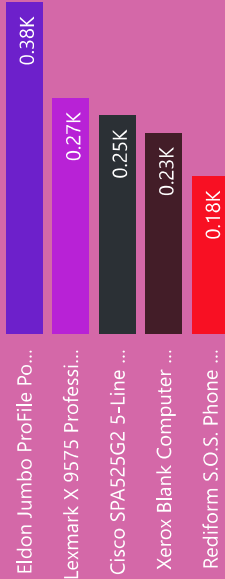
TOP 5 PRODUCT BY YTD



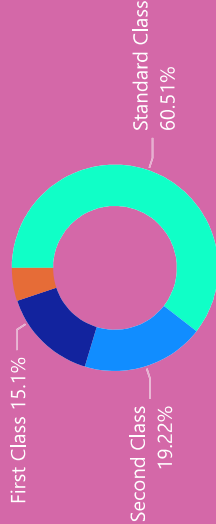
YTD SALES BY REGION



BOTTOM 5 PRODUCT BY YTD



YTD SALES BY SHIPPING TYPE



customer_region ● Central ● East ● South ● West

