

Filter By City

All

Filter By Room Type

All

# Hotel Revenue Insights

May 22

Jun 22

Jul 22

W 19

W 20

W 21

W 22

W 23

W 24

W 25

W 26

W 27

W 28

W 29

W 30

W 31

Revenue

1687.76M

↑ 0.2%

RevPAR

7,337

↑ 0.2%

DSRN

2,528

→ 0.0%

Occupancy %

57.79%

→ 0.0%

ADR

12.70K

→ 0.0%

Realisation %

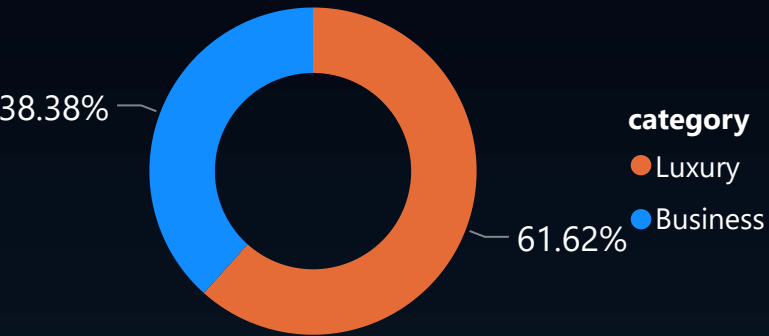
70.14%

→ 0.0%

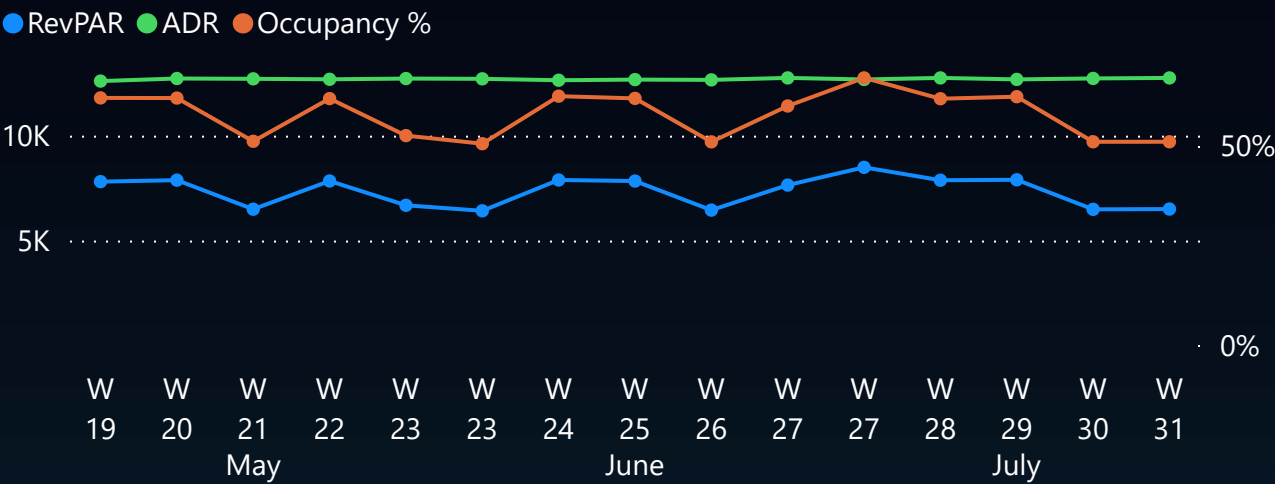
% values in bottom are Week on Week Change

Day Type	RevPAR	Occupancy %	ADR	Realisation %
Weekday	7,082.53	55.85%	12,682.41	69.94%
Weekend	7,971.63	62.64%	12,725.49	70.59%
Total	7,336.56	57.79%	12,695.75	70.14%

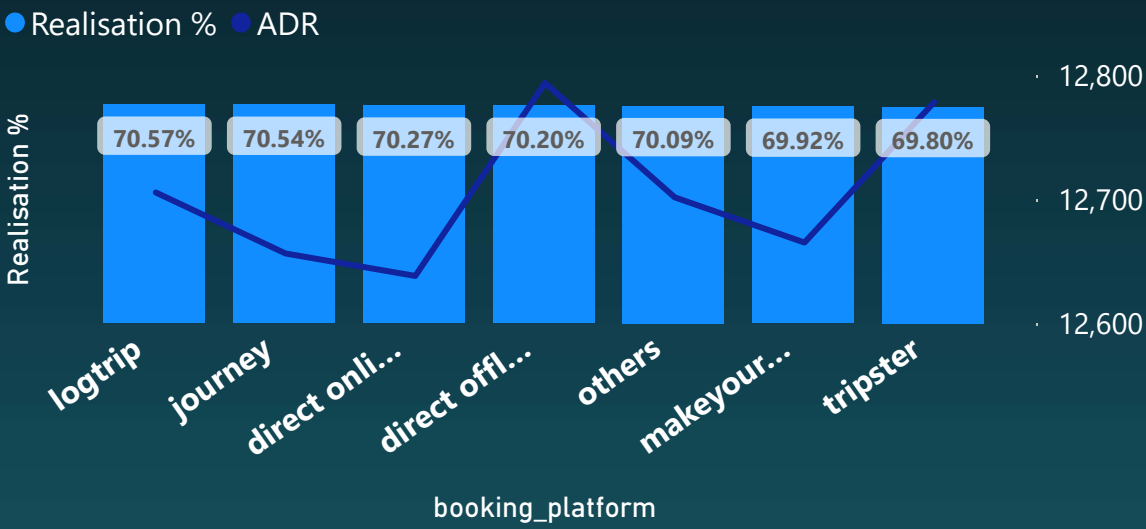
Revenue % by hotel category



Trends by Key Metrics



Realisation % and ADR by booking\_platform



Property by Key Metrics

proper ty_id	property_na me	city	Revenue	Total Booking s	RevPAR	Occupanc y %	ADR	DSRN	DBRN	DURN	Realisati on %	Cancellat ion %	Average Rating
19558	Atliq Grands	Bangalore	54M	4316	5,527	44.33%	12,468	107	47	33	70.06%	24.49%	2.37
17564	Atliq Seasons	Mumbai	65M	3934	7,397	44.57%	16,597	97	43	31	70.59%	24.81%	2.30
18559	Atliq Exotica	Hyderabad	47M	5192	4,061	44.57%	9,111	128	57	40	70.57%	24.33%	2.33
17562	Atliq Bay	Mumbai	51M	3388	6,803	44.86%	15,167	83	37	26	69.60%	25.44%	2.37
18563	Atliq Palace	Hyderabad	44M	4669	5,014	52.89%	9,480	97	51	36	69.57%	26.00%	3.07
17560	Atliq City	Mumbai	87M	5940	7,763	53.07%	14,629	123	65	45	69.51%	25.12%	3.04
19561	Atliq Blu	Bangalore	72M	5669	6,774	53.25%	12,722	117	62	43	69.80%	24.64%	3.08
18558	Atliq Grands	Hyderabad	46M	4420	5,514	53.38%	10,331	91	49	34	69.73%	25.07%	3.06
16562	Atliq Bay	Delhi	56M	4762	6,254	53.40%	11,712	98	52	36	69.34%	25.24%	3.07
19563	Atliq Palace	Bangalore	68M	5347	6,768	53.42%	12,670	110	59	41	69.50%	25.36%	3.02
17558	Atliq Grands	Mumbai	74M	4975	7,953	53.60%	14,839	102	55	38	69.91%	25.67%	3.05
16560	Atliq City	Delhi	54M	4635	6,281	53.61%	11,714	95	51	36	71.20%	24.03%	3.01
Total			1688M	132939	7,337	57.79%	12,696	2,528	1,461	1,025	70.14%	24.84%	3.62

RevPAR - Revenue per available room | DSRN - Daily sellable room nights | ADR - Average Daily Rate | DBRN - Daily Booked Room Nights | DURN - Daily Utilized Room Nights