



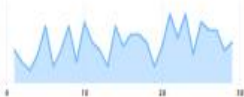
# HOSPITAL EMERGENCY ROOM DASHBOARD

## MONTHLY VIEW

Year ▼ All ▼ Month ▼ February ▼


No of Patients

431



Avg. wait time

36.7



Patients Satisfaction

4.72



No of Patients Referred

179



Monthly View

Consolidated View

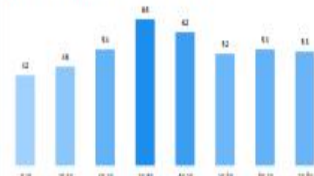
Patient Details



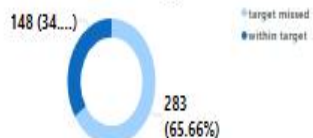
Patient Admission Status

Admission status	Patients	%GT No of Patients
Not Admitted	207	48.03%
Admitted	224	51.97%

No of Patients by Age Group



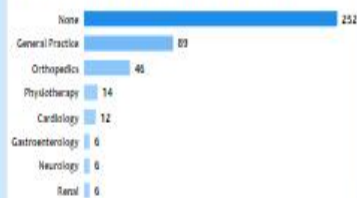
% of Patients Seen Within 30 min



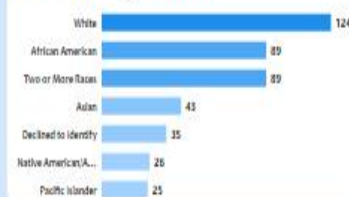
No of Patients by Gender



No of Patients by Department Referral



No of Patients by Patient Race



No of Patients by Day & Hour





# HOSPITAL EMERGENCY ROOM DASHBOARD


4/1/2023

10/30/2024

CONSOLIDATED VIEW

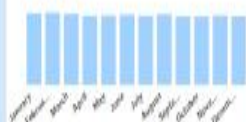
No of Patients

9216



Avg. wait time

35.3




Patients Satisfaction

4.99



No of Patients Referred

3816



Monthly View

Consolidated View

Patient Details



Patient Admission Status

Admission status Patients %GT No of Patients

Not Admitted 4604 49.96%

Admitted 4612 50.04%

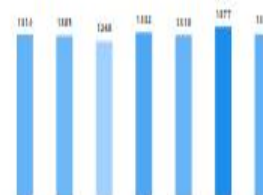
% of Patients Seen Within 30 min

4K (40....)

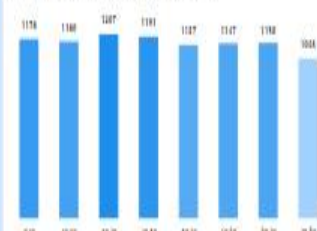


5K (59.3...)

No of Patients by Day & Hour



No of Patients by Age Group



No of Patients by Gender

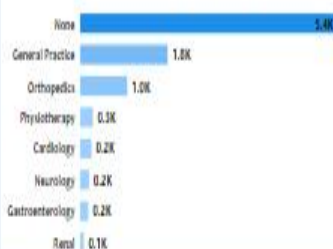
4K (48.69%)



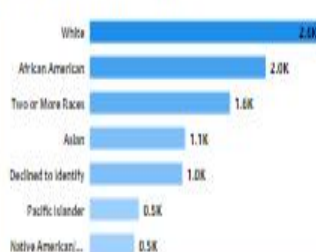
5K (51.05%)

Male  
Female  
Not Confirmed

No of Patients by Department Referral



No of Patients by Patient Race



Hours	Mon	Tue	Wed	Thu	Fri	Sat	Sun
00-02	114	107	102	106	11	118	118
					3		
03-04	111	107	104	100	11	128	98
					3		
05-06	125	122	104	104	98	114	110
07-08	84	123	111	124	12	102	119
					7		
09-10	116	112	107	113	10	124	100
					2		
11-12	107	106	98	111	12	109	99
					2		
13-14	115	107	117	105	10	123	102
					7		
15-16	99	94	117	111	10	110	129
					2		



# HOSPITAL EMERGENCY ROOM DASHBOARD

4/1/2023

10/30/2024

## PATIENT DETAILS

Monthly View

Consolidated View

Feature Details



Patient Id	Name	Age	Gender	Patient Race	Patient Waittime	Department Referral	Admission status
807-47-2097	A Abarough	7	Female	Two or More Races	51	None	Not Admitted
118-92-0340	A Addey	46	Male	Asian	55	None	Admitted
721-88-0520	A Adney	56	Female	Pacific Islander	28	None	Not Admitted
700-76-1641	A Albert	5	Male	White	40	None	Admitted
399-73-4231	A Alejandro	27	Female	White	12	Gastroenterology	Not Admitted
372-20-5389	A Aleksich	5	Female	Asian	58	None	Not Admitted
139-05-0602	A Algar	68	Male	Two or More Races	15	None	Admitted
355-73-0319	A Alstead	58	Female	African American	17	None	Not Admitted
345-87-0533	A Alyukin	20	Male	Declined to Identify	34	None	Admitted
602-05-7479	A Ambrogioni	12	Male	Two or More Races	44	Gastroenterology	Admitted
119-26-2201	A Angell	42	Female	African American	27	None	Admitted
302-70-1794	A Arden	73	Female	African American	19	General Practice	Admitted
599-40-2753	A Aspling	16	Female	African American	20	None	Admitted
827-40-8129	A Assad	11	Male	African American	40	None	Admitted
687-66-3054	A Attril	42	Male	Pacific Islander	17	None	Admitted
307-83-2857	A Backshaw	18	Female	White	21	None	Not Admitted
475-34-5223	A Bagnal	53	Male	Asian	20	None	Not Admitted
156-95-7483	A Barmadier	27	Female	Declined to Identify	49	General Practice	Admitted
413-63-3325	A Basili	32	Male	African American	37	None	Admitted
493-76-6065	A Batte	27	Female	White	13	None	Not Admitted
739-19-5155	A Baudichon	73	Female	Declined to Identify	30	General Practice	Admitted
842-21-2088	A Beadnall	52	Male	Native American/Alaska Native	48	Orthopedics	Admitted
710-59-7802	A Beakes	27	Female	Pacific Islander	46	None	Not Admitted
495-29-7252	A Belt	21	Female	African American	23	None	Not Admitted
173-94-4958	A Bevan	51	Female	Native American/Alaska Native	27	None	Admitted
180-73-9658	A Bewlay	25	Not Confirmed	Two or More Races	59	None	Not Admitted