

HR Analytics Dashboard

Average Age

37

Active Employees

354

Attrition Count

92

Gender

Female

Male

Marital Status

Divorced

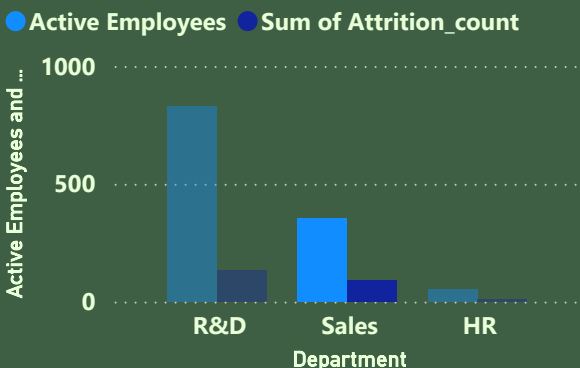
Married

Single

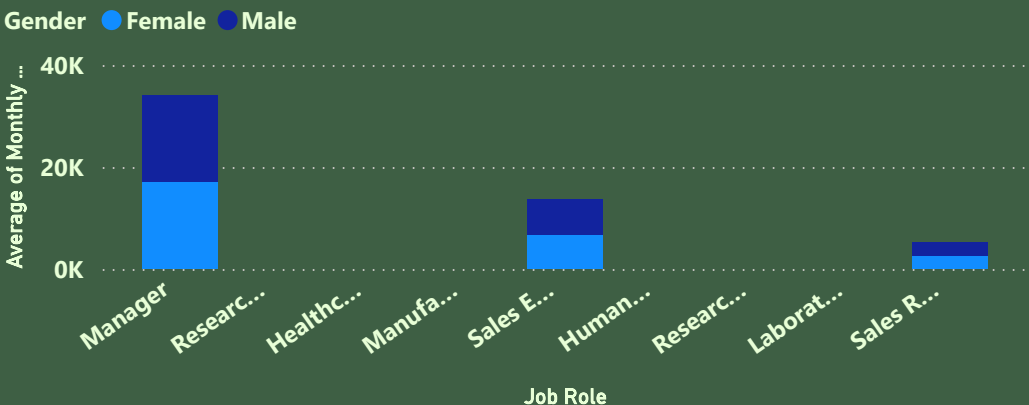
Job Satisfaction Rating

Job Role	1	2	3	4	Total
Sales Representative	12	21	27	23	83
Sales Executive	69	54	91	112	326
Manager	5	11	9	12	37
Total	86	86	127	147	446

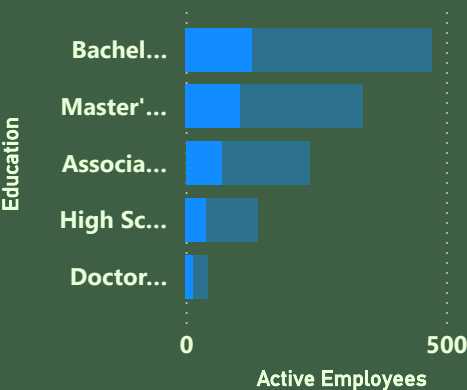
Active Employee's and Attrition Count By Department



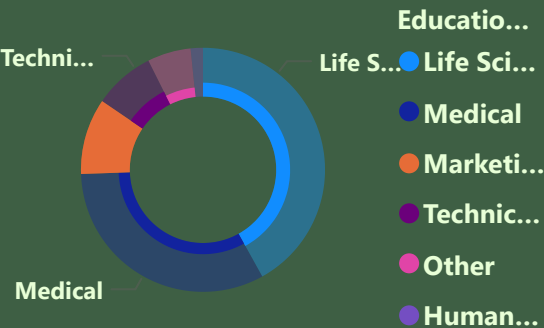
Average of Monthly Income by Job Role and Gender



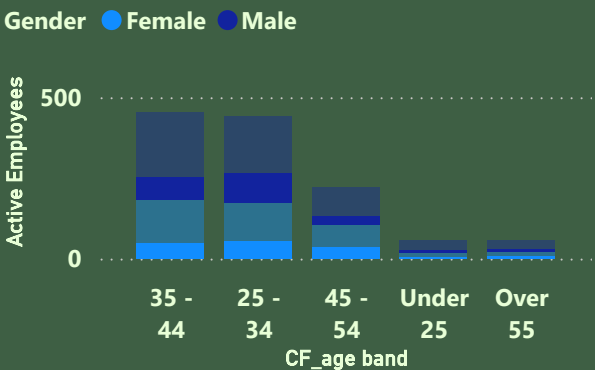
Active Employees by Education



Active Employees by Education Field



Active Employees by CF_age band and Gender



Sum of Performance Rating by Department

