

# PIZZA SALES REPORT

Jan15 - Dec15

Home

Best/Worst Sellers

## Busiest Days &

### Days

Orders are higher on weekends.  
Friday/Saturday evenings.

### Monthly

There are maximum orders from month of **July and January**

## Sales Performance

### Category

Classic category contributes to maximum sales and total orders.

### Size

Large size pizza contributes to maximum sales

Total\_Reven...

817.8...

Avg order...

38.31

Total pizza sold

49574

Total Orders

21350

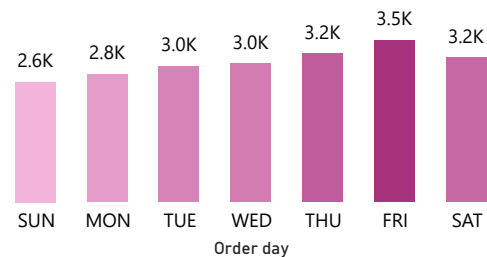
Avg Pizzas p...

2.32

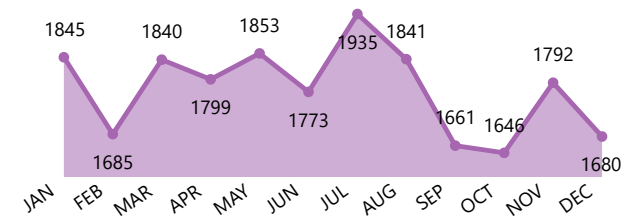
pizza\_category

All

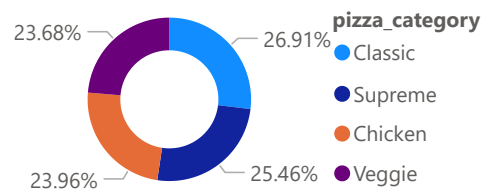
### Daily Trend For Total Orders



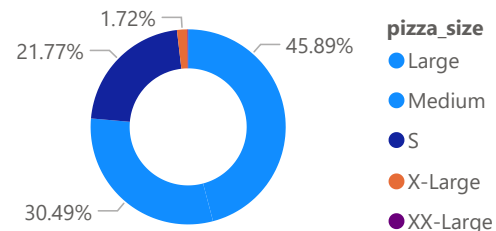
### Monthly trend for total orders



### Percentage of sales by pizza category



### Percentage of sales by pizza size



### Total pizza sold by pizza\_category

