


CHARUSAT PHD Admission Application

Guideline to fill the application form online

CHARUSAT - PhD Admission	Login Signup Important Dates Payment Guideline How To Apply
<div>CHARUSAT PhD Admission Portal</div> <div>Check this links before applying</div>	
<div><input type="text" value="Username"/></div> <div><input type="password" value="Password"/></div> <div>Login</div> <div>forgot password?</div> <div>New User [Register Here!]</div>	
<ul style="list-style-type: none">✓ Click to https://charusat.ac.in/. Go to Admission menu and find the “PHD Admission 2021”✓ Login screen for registered user as above.✓ Click on New User [Registration Here!] link if not registered yet.✓ If registered user then enters credentials for login.	
CHARUSAT - PhD Admission	Login Signup Important Dates Payment Guideline How To Apply
<div></div> <div>Create an Account</div> <div><input type="text" value="Username"/></div> <div><input type="text" value="Email address"/></div> <div><input type="text" value="Mobile Number"/></div> <div><input type="password" value="Password"/></div> <div><input type="password" value="Confirm Password"/></div> <div>Signup</div>	
<ul style="list-style-type: none">✓ Registration screen for non-register user.✓ Fill all the details.	

CHARUSAT PhD Admission Portal

Account Created, please Login

Login

[forgot password?](#)

[New User \[Register Here!\]](#)

- ✓ Account created with Login screen after successfully registration.
- ✓ Check your email to verify the account.

Verify Your Account Inbox x




CHARUSAT - PhD Admission <admissions.phd@charusat.... 1:28 PM (1 minute ago)
to me ▾



WELCOME TO CHARUSAT - PhD Admission,



You just created an account on CHARUSAT - PhD Admission
with the email  Please use below
button to verify your email and activate your account.

Verify Email

If above button does not work, copy the link given below and
paste into your browser.

[http://117.239.83.200:8110/phdAdmission/verify/includes/
verify.inc.php?selector=7eb4b5814e616a29&validator=
9dbb3a18e11e701788f07e2ac69a81
8efd59024f25685c7451181f7c14f1375d](http://117.239.83.200:8110/phdAdmission/verify/includes/verify.inc.php?selector=7eb4b5814e616a29&validator=9dbb3a18e11e701788f07e2ac69a818efd59024f25685c7451181f7c14f1375d)

- ✓ Click to button or copy paste the link given there for the final verification.

Interaction procedure

1 The qualified candidate will be called for interaction session. The interactive session will be of 50 marks and will be distributed as under.

- Content
- Subject Related
- Languagep
- Reference
- Overall Presentation

2 The candidate has to secure minimum 50% marks to qualify for the PhD registration.

3 Final list of selected candidates will be displayed after completing above procedures.

The university decision is consider as FINAL.

☐ Completed Masters degree with First class or equivalent CGPA

OR

☐ Awaited for Master Degree Result [Aggregate First class (without backlog) or equivalent CGPA/SGPA in last three semesters.]

[Apply](#)

- ✓ Welcome page with necessary instructions before applying for the PhD.
- ✓ Read all instructions carefully.
- ✓ Choose either option like master degree with first class or equivalent CGPA or option such as awaited result of master degree.

CHARUSAT - PhD Admission

[Logout](#)

Payment Information

Transaction Number :

Transaction Date :

Amount Rs :

Upload Payment Receipt[Upload only JPG/PNG]

 No file chosen

Ph.D. Programme Type

☐ Full-Time

☐ Part-Time

- ✓ Fill out the payment information after payment done.
- ✓ Upload payment receipt in JPG/PNG with maximum 1 mb size.

Ph.D. Programme Type

☐ Full-Time

☐ Part-Time

Ph.D. Programme

--Select Faculty for Ph.D Programme--



✓ Choose appropriate programme type and choose the program in which you want to apply.


Personal Details

NOTE: Use CAPITAL letters

Name of the Candidate[as in Qualifying degree certificagte]*

Gender* :

- ☐ Male
- ☐ Female
- ☐ TransGender



Upload

Address Details*

Address Line 1

Address Line 2

City

Pin Code

State

INDIA

- ✓ Fill out all the personal details in capital letters.
- ✓ Upload passport size photo of 1 MB size maximum.

Detail of Academic Record

- ☒ Master Degree Completed with > 60%
- ☐ Awaited for the Result [Upload last 3 semester Marksheet]

Qualifying Degree Name	University Name	Year of Passing	% or CGPA	Upload Degree Certificate / Last 3 Semester Marksheet [Upload only JPG/PNG]	
<input type="text" value="Qualifying Degree"/>	<input type="text" value="University Name"/>	<input type="text" value="Year of Passing"/>	<input type="text" value="% or CGPA"/>	<input type="button" value="Choose File"/> No file chosen	<input type="button" value="x"/>
					<input type="button" value="Add Row"/>

National Eligibility Test

- ☒ YES
- ☐ NO

Name of Examination	Score/Percentile	Validity Period (If Applicable)	Upload Score Card	
<input type="text" value="Name of Examination"/>	<input type="text" value="Score / Percentile"/>	<input type="text" value="Validity Period"/>	<input type="button" value="Choose File"/> No file chosen	<input type="button" value="x"/>
				<input type="button" value="Add Row"/>

- ✓ Enter the academic details.
- ✓ Choose first option if Master degree > 60% or go with second option.
- ✓ Upload last three semester marksheet by adding the additional rows as below.

Detail of Academic Record

- ☐ Master Degree Completed with > 60%
- ☒ Awaited for the Result [Upload last 3 semester Marksheet]

Qualifying Degree Name	University Name	Year of Passing	% or CGPA	Upload Degree Certificate / Last 3 Semester Marksheet [Upload only JPG/PNG]	
<input type="text" value="M.Tech"/>	<input type="text" value="ABC"/>	<input type="text" value="2020"/>	<input type="text" value="8"/>	<input type="button" value="Choose File"/> q15.PNG	<input type="button" value="x"/>
<input type="text" value="M.Tech"/>	<input type="text" value="ABC"/>	<input type="text" value="2020"/>	<input type="text" value="8"/>	<input type="button" value="Choose File"/> q15.PNG	<input type="button" value="x"/>
<input type="text" value="M.Tech"/>	<input type="text" value="ABC"/>	<input type="text" value="2020"/>	<input type="text" value="8"/>	<input type="button" value="Choose File"/> q15.PNG	<input type="button" value="x"/>
					<input type="button" value="Add Row"/>

Upload Applicant Signature

[Upload only JPG/PNG]

Choose File No file chosen

Declaration




I declare that all information provided by me in the application is true to the best of my knowledge and belief. I understand that i am liable for prosecution if any of the information is found to be false at any time in future.

Submit Application

- ✓ Upload signature in JPG/PNG with maximum size 1 MB.
- ✓ Check Final declaration section.
- ✓ After successfully submitting of application, check your email with filled application.

CHARUSAT - PhD Admission

 Logout

DEAR

You have successfully submitted application for PhD programme @ CHARUSAT.

View Application

- ✓ You can view your submitted application by logging into the system.