

# Green Beverages | PurpleME India


## FINANCIAL REPORT



Leaves Needed   
40.00M | 400.01  
Vol in KG | Vol in h.Tons

Price   
\$15.5bn  
Net Revenue

Argentina | Tea | 34.79%  
Major Sourcing | Category | Vs PY NR%



\$15,520M

Net Revenue

81.43K

Total Bill Generated

Name

All

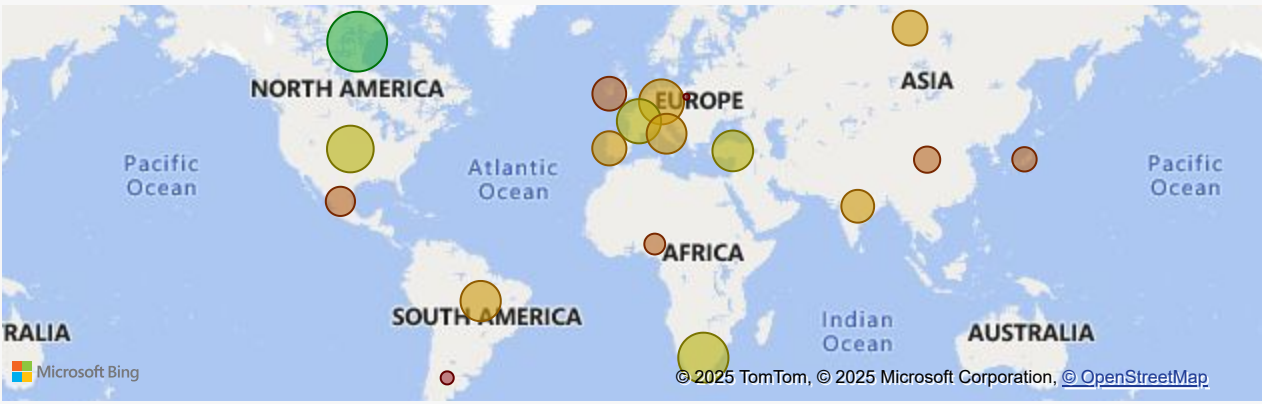
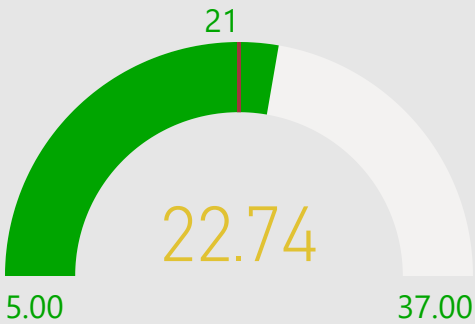
Customer Name

All

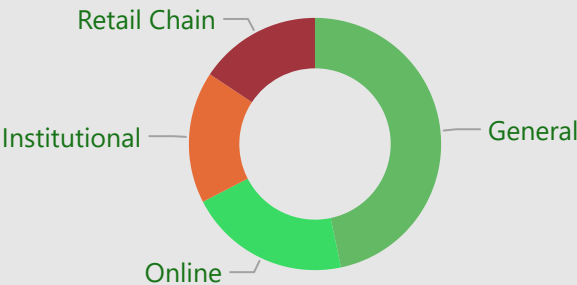
55

Customers

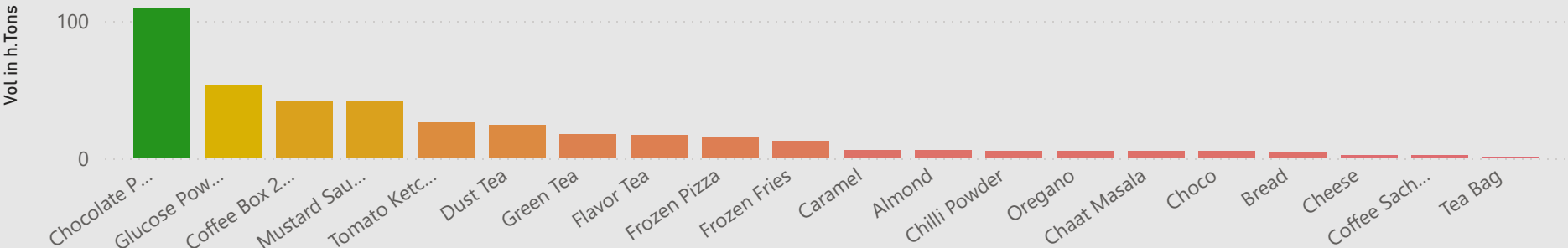
SalesMan Experience (years)



Customer Type



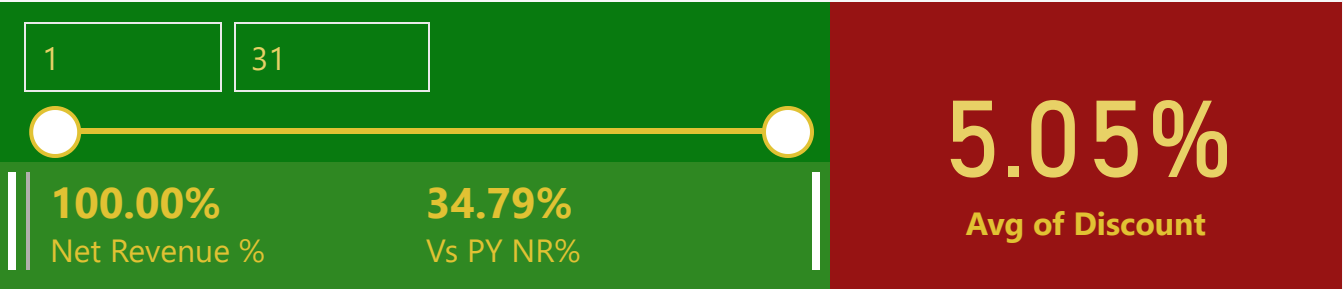
Product Category Vol Th.Tons





Year	Month	Net Revenue	YTD	PY NR	Vs PY NR
2019	October	\$467.41M	\$4,136.06M	\$476.13M	(\$8.72M)
	November	\$418.10M	\$4,554.16M	\$419.47M	(\$1.37M)
	December	\$401.59M	\$4,955.75M	\$446.90M	(\$45.31M)
	Total	\$4,955.75M	\$4,955.75M	\$5,164.38M	(\$208.62M)
2020	January	\$414.59M	\$414.59M	\$371.40M	\$43.18M
	February	\$431.24M	\$845.83M	\$382.65M	\$48.60M
	March	\$442.74M	\$1,288.57M	\$421.98M	\$20.76M
	April	\$436.80M	\$1,725.37M	\$353.32M	\$83.48M
	May	\$467.16M	\$2,192.53M	\$476.08M	(\$8.92M)
	June	\$705.84M	\$2,898.38M	\$610.50M	\$95.35M
	July	\$449.17M	\$3,347.55M	\$417.45M	\$31.72M
	August	\$365.89M	\$3,713.44M	\$359.74M	\$6.14M
	September	\$281.63M	\$3,995.06M	\$275.53M	\$6.10M
	October	\$469.85M	\$4,464.91M	\$467.41M	\$2.44M
	November	\$456.34M	\$4,921.26M	\$418.10M	\$38.24M
	December	\$478.57M	\$5,399.83M	\$401.59M	\$76.98M
	Total	\$5,399.83M	\$5,399.83M	\$4,955.75M	\$444.08M
Total		\$15,519.96M	\$5,399.83M	\$10,120.13M	\$5,399.83M

January	April	July	October	2018
February	May	August	November	2019
March	June	September	December	2020
Qtr-1	Qtr-2	Qtr-3	Qtr-4	



Net Revenue Vs PY NR

● Net Revenue ● Vs PY Net Revenue

