

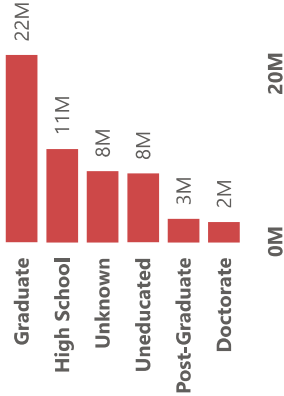
Credit card Transaction Report

Sum of Revenue and Sum of Total_Trans_Vol by Qtr

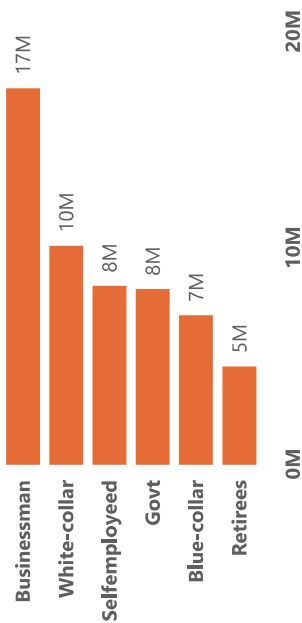
● Sum of Revenue ● Sum of Total_Trans_Vol



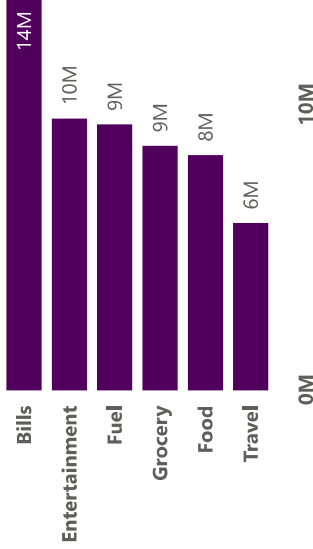
Sum of Revenue by Education_Level



Sum of Revenue by Customer_Job



Sum of Revenue by Exp_Type



Total Interest

7.84M

Revenue

55.32M

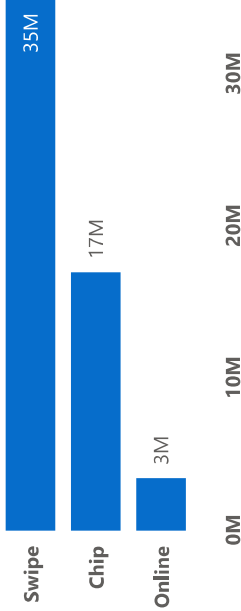
Count

656K

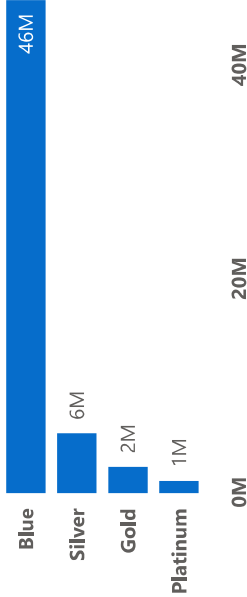
Amount

45M

Sum of Revenue by Use_Chip



Sum of Revenue by Card_Category



Week_Start_Date

All

Card_Category	Sum of Revenue	Sum of Total_Trans_Amt	Sum of Interest_Earr
Blue	46,139,397.74	36957875	6,495,887
Gold	2,454,072.16	2024078	373,784
Platinum	1,135,608.05	953314	161,629
Total	55,315,410.23	44522013	7,843,382



Credit card Customer Report



Week_Start_Date ▼

All ▼

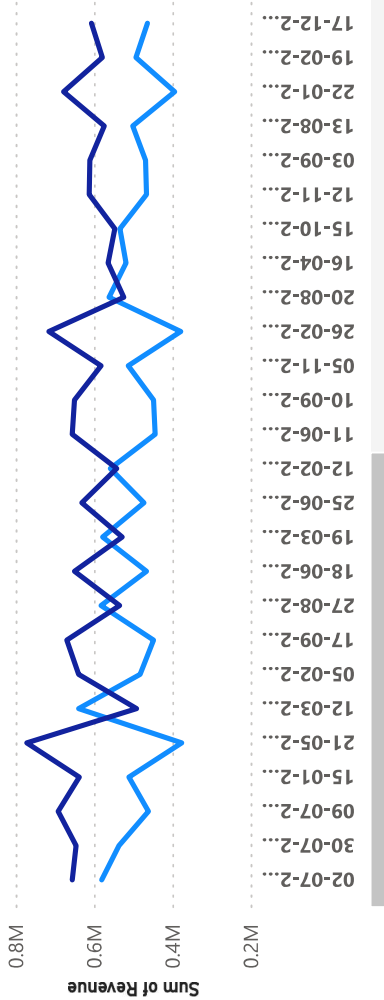
Total Interest7.84M

Revenue55.32M

CSS32.24K

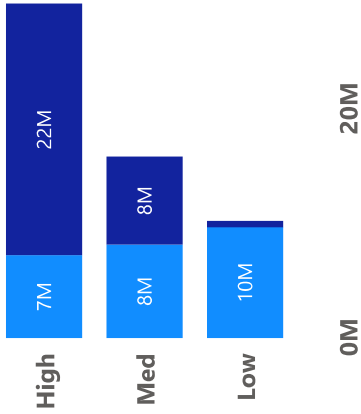
Income45M

RevenueBy Week

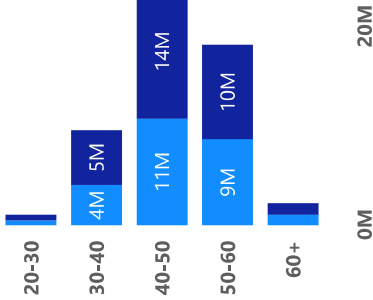


Customer_Job	Sum of Revenue	Sum of Interest_Earned	Sum of Income
Blue-collar	6,904,278.57	952,800.57	72262158
Businessman	17,387,832.31	2,539,390.31	186959919
Govt	8,111,701.37	1,160,016.37	88773989
Retirees	4,535,184.24	630,359.24	48675030
Selfemployeed	8,261,757.81	1,119,741.81	75313288
White-collar	10,114,655.93	1,441,073.93	103930055
Total	55,315,410.23	7,843,382.23	575914439

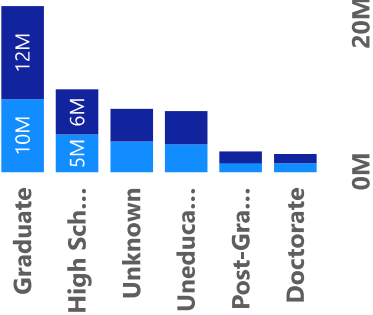
Revenue by IncomeGroup



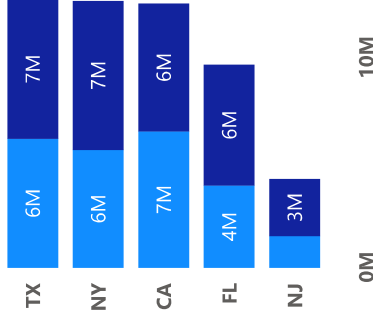
Revenue by AgeGroup



Education Level



Top 5 State



Marital Status

