













Filters

region	All
market	All
division	All

Customer

Net Sales Performance

All values are in INR

Products	Net Sales '20	Net Sales '21	Net Sales ('21 vs '20)
AQ Electron 4 3600 Desktop Processor	3.0 M	19.4 M	 641.26%
AQ GT 21	0.8 M	4.4 M	 561.14%
AQ Home Allin1	0.7 M	5.2 M	 768.99%
AQ LION x1	0.0 M	0.8 M	 1719.49%
AQ LION x2	0.1 M	0.9 M	 1768.87%
AQ LION x3	0.1 M	1.2 M	 1792.25%
AQ Mx NB	0.0 M	1.4 M	 5723.52%
AQ Pen Drive DRC	0.6 M	3.8 M	 587.66%
AQ Smash 2	0.4 M	11.2 M	 2589.49%
AQ Zion Saga	0.7 M	3.6 M	 528.55%
Grand Total	6.4 M	52.0 M	808.04%